

TIGERS EYE — HARGRAVE

Builder: <u>HARGRAVE</u>

Year Built: 2008

Model: Motor Yacht

Price: PRICE ON APPLICATION

Location: Bahamas

LOA: 98' 0" (29.87m) Beam: 21' 0" (6.40m) Min Draft: 5' 8" (1.73m) Cruise Speed: 18 Kts. (21 MPH) Max Speed: 20 Kts. (23 MPH)

Our experienced yacht broker, Andrey Shestakov, will help you choose and buy a yacht that best suits your needs **Tigers Eye** — **HARGRAVE** from **our catalogue**. Presently, at **Shestakov Yacht Sales Inc.**, we have a wide variety of yachts available on **our sale's list**. We also work in close contact with all the big **yacht manufacturers** from all over the world.

If you would like to buy a yacht **Tigers Eye** — **HARGRAVE** or would like help answering any questions concerning purchasing, selling or chartering a yacht, please call **+1(954)274-4435**

TABLE OF CONTENTS

TABLE OF CONTENTS	2
SPECIFICATIONS	5
Overview	5
Basic Information	5
Dimensions	5
Speed, Capacities and Weight	6
Accommodations	6
Hull and Deck Information	6
Engine Information	6
DETAILED INFORMATION	7
Accommodations	7
Salon	8
Dining	8
Galley/Laundry	9
Day Head	9
Bow	9
Staterooms	10
Crew Quarters	10
Skylounge	11
Sundeck	11
Entertainment	11
Electronics	12
Electrical System	13
Engines and Mechanical Equipment	13
Hull	14
Deck Equipment	15
Tenders	16
Canvas	16

Other Features	16
Safety and Fire Protection	16
Remarks	17
Exclusions	17
Disclaimer	17
РНОТОЅ	19
Salon	19
Salon Bar Area	19
Entering Dining Area	19
Salon Overall View	19
Dining Area	19
Skylounge	19
Skylounge Bar	19
Skylounge Entertainment Area	19
Skylounge Overall	20
Helm Station	20
Captain's Cabin	20
Master Stateroom - 4 Poster	20
Master Stateroom	20
Master Head	20
VIP Stateroom	20
Guest Stateroom 2	20
Guest Stateroom 3	21
Day Head	21
Galley	21
Galley II	21
Aft Deck Dining	21
Bow Sunning Area	21
Sundeck and Jacuzzi	21

Sundeck	21
Bow	22
Side deck	22
Stern	22
Layout	22
CONTACTS	23
Contact details	23
Telephones	23
Office hours	23
Address	23

SPECIFICATIONS

Overview

If you are looking to escape in complete luxury, look no further than Tigers Eye, an exceptional 4 stateroom 2008 Hargrave 98 Skylounge motor yacht. Designed specifically with you in mind, she offers every amenity of a yacht twice her size. Her three deck design includes: the upper deck, with sky lounge helm station, large outdoor entertainment area with sun deck and Jacuzzi; main deck with full beam salon, dining area, country kitchen; and lower deck with four cabins - luxurious master, VIP, two twins (one converts to double) and two separate crew cabins forward.

Tigers Eye is a great example of the Italian inspired Hargrave Capri series. Her smooth lines and contemporary styling produce an inherently European look with the benefit of the impressive design features common to the Hargrave line. The expansive salon and large galley with dinette make for a family friendly vessel, and four guest cabins, two crew cabins, spacious aft deck and sundeck make her a great candidate for charter. All 6 cabins have ensuite heads with stall showers. There are additional day heads on the main deck, sky lounge and swim/work room accessed from the swim platform.

Basic Information

Category: Motor YachtSub Category: Semi-DisplacementModel Year: 2008Year Built: 2008Country: BahamasCockpit: Yes

Dimensions

LOA: 98' 0" (29.87m)

Beam: 21' 0" (6.40m)

Min Draft: 5' 8" (1.73m)

Speed, Capacities and Weight		
Cruise Speed: 18 Kts. (21 MPH)	Max Speed: 20 Kts. (23 MPH)	
Water Capacity: 600 Gallons	Holding Tank: 100 Gallons	
Fuel Capacity: 3300 Gallons		

Total Berths: 7

Total Heads: 6

Crew Cabin: 2

Crew Sleeps: 4

Accommodations

Total Cabins: 4	
-----------------	--

Sleeps: 9

Captain Cabin: True

Crew Berths: 3

Crew Heads: 1

Hull and Deck Information

Hull Material: Fiberglass Deck Material: Fiberglass

Hull Configuration: Semi-Displacement Hull Color: White

Engine Information

Engines: 2

Manufacturer: Caterpillar

Model: C32

Engine Type: Inboard

Fuel Type: Diesel

DETAILED INFORMATION

Accommodations

Tigers Eye's exquisite cherry wood interior with custom crown molding throughout was designed by Shelley. There is a relaxed ambiance with tasteful choices of fabrics, soft goods and selected wall coverings. There are four elegant staterooms for nine guests on the lower deck, all with ensuite heads and large stall showers, configured as a full beam king master, a VIP with queen and two twin-berthed staterooms, the starboard with the capability to convert into a queen stateroom. One twin stateroom has an additional pull down, comfortably sleeping 3. Two crew staterooms, two heads and lounge are forward. The ensuite facilities are finished in granite, plenty of storage and individual climate controls. Every stateroom also includes an entertainment system, the king master with a 42" flat screen television.

The main deck features a spacious aft deck, sure to be a favorite for both dining and simply relaxing, with automatic doors to the elegant salon offering copious seating, plus a sure-to-be-used wetbar! Her formal dining area is perfect for elegant meals and is adjacent to the spacious country kitchen with island counter and dinette. There are two circular stairways, amidships to the skylounge and lower deck, and separate stairway from the galley to the crew's quarters.

Tigers Eye's aft deck offers al fresco dining for 8 (with settee and 4 chairs), Corian cabinet top and bar with sink, ice maker, beverage cooler, and ceiling mounted TV. A SS stairway with handrail and step lights from aft deck to upper deck and port and starboard stairways at the transom lead to the wide swim platform and entrance door to workroom/swim room with head and second door to the engine room. The upper deck features skylounge with wet bar, helm station and sundeck with Jacuzzi/hot tub.

INTERIOR FEATURES

• Majilite upholstery w/ cherry strips in main deck and lower cabins

- Dual track segmented curtains or Roman shades in each stateroom, main salon & galley
- Marble counter tops in salon (for TV console and portside cabinet)
- Custom cherry handrail w/glass screen from lower deck to skylounge
- 10 HeadHunter heads including day heads for skylounge and main deck
- Shoji screens for 4 staterooms and heads
- 4" flush cherry perimeter ceiling trim in lower foyer
- Italian door handle package
- Push/pull German latches
- Lights in closet on micro switches
- Cantalupi 24v ceiling lights
- Full-walk-in shower in master
- Additional layer of insulation on master stateroom bulkhead
- Safe in master cabin
- Marble or granite counter top in all bathrooms
- Kohler sinks in master, VIP, port & starboard, and crew cabins
- Grohe shower faucets in all heads
- Mirrored ceilings in all heads
- Mirrors inside of doors in port, starboard and master staterooms (2)
- (8) dining chairs

Salon

The Hargrave motor yacht, Tigers Eye, was designed to offer guests the ultimate escape in complete luxury. Tigers Eye's main deck offers a full beam spacious salon with wet bar and three barstools, a long L shaped couch, two oversized chairs with ottomans, and corner entertainment console. The cherry wood complements the rich fabrics and lavish décor, inviting you to a magnificent experience.

• Direct TV: 50" HD plasma TV

Dining

Forward of the salon is the formal dining area for eight guests with attractive hutch with drawers, glass doors and lighted shelves. Between the dining area and the galley is a sliding pocket door with a large frosted glass panel. This provides privacy for more formal dinners while retaining the feeling of openness that characterizes Tigers Eye. A counter divider with teak columns between the salon and dining area enhances the luxurious design.

Galley/Laundry

A Hargrave signature feature is a very large, full beam country kitchen style galley with classic varnished teak floor and contrasting inlays. The galley has a wide island counter with bar-style seats and wide dining settee beneath the forward deckhouse windowshield, offering great harbor and ocean views. Quality stainless appliances include full size refrigerator and four drawer style cabinets (2 refrigerators and 2 freezers). At the forward end of the galley is a staircase to the crew quarters. Granite counter tops with matching high granite backsplashes abound. Lockers and drawers above and below the counter provide exceptional storage.

APPLIANCE UPGRADES

- GE Profile Performance PSH23SCMBS S/S refrigerator
- GE Profile Performance JP350SCSS S/Sgalley cooktop stove
- GE Profile Performance JTP18SDSS S/S oven
- GE Profile Performance JVM1861SF S/S microwave
- Fisher & Paykel DD603HSS SS double drawer dishwasher
- Sub Zero 700BR wood panel refrigerator
- Sub Zero 700BF wood panel freezer
- Sub Zero undercounter wine cooler
- Sub Zero 700 BCI SS SRW with ice fridge/freezer in salon
- Sub Zero 700 BR white panel drawer fridge a aft deck
- Sub Zero 315P white panel ice maker with drain pump at aft deck
- U line icemaker in skylounge
- GE GFC720F black disposal
- GE Profile DGD 1580LSS SS trash compactor
- GE WSM2700WWW white washer/dryer in lower foyer
- GE WSM2420TWW white washer/dryer in crew lounge

Day Head

The main deck day head is conveniently located forward of the salon and aft of the galley, next to the staircases to the skylounge and lower deck cabins.

Bow

The foredeck is ideal for sunbathing on the luxurious tanning pad and comfortable recessed seating. To shade the foredeck, a large umbrella can be set up when

anchored or moored. The anchor windlass and chain locker lie fully forward.

Staterooms

Master Stateroom

From the main lower deck hallway one enters the master stateroom through double doors. The impressive king sized four poster bed with canopy is the centerpiece of the full beam cabin. A love seat is provided to starboard and two large stainless hull opening ports port and starboard. Multiple hanging lockers and wide bureau provide excellent storage. The ensuite facilities include two bathrooms and large stall shower. All floor and wall surfaces are finished in polished granite.

VIP Cabin

At the forward end of the hallway one enters the VIP cabin with queen berth. The stateroom has en suite facilities finished in granite, plenty of storage and individual climate controls. Stateroom also includes an entertainment system with 25" flat screen TV.

Guest Stateroom 2

Twin stateroom to starboard with capability to convert into Queen stateroom. Stateroom has ensuite facilities finished in granite, plenty of storage, and individual climate controls. Also includes an entertainment system with a 19" flat screen TV.

Guest Stateroom 3

Twin stateroom to port with two single berths and an additional pull down third berth. Stateroom has ensuite facilities finished in granite, plenty of storage, individual climate controls and entertainment system with a 19" flat screen TV.

Crew Quarters

Forward crew quarters and lounge have their own stairway down from the galley. Includes centerline queen cabin and upper and lower berths in second cabin. Both have en suite heads with stall showers. Curved settee and dining table in the lounge.

Skylounge

Tigers Eye's upper deck is accessed from an interior circular staircase to the skylounge and stainless framed teak steps from the aft deck. The skylounge includes a plush, carpeted lounge area with custom curved couch with cocktail table, Sony 40" pop up HD plasma TV, wet bar with seating and Sub Zero stainless refrigerator/icemaker combo. The helm station is forward with impressive instrument console and varnished teak cabin sole. Includes Cat instruments at helm (Tach/Oil Pressure/Engine Temp/Trans Pressure/Hrs), 2 Stidd Low Back Admiral Chairs COM #500-200-1 helm and passenger seats.

In the aft starboard corner of the skylounge adjacent to the automatic doors to the sundeck is a day head with direct access from the skylounge or sundeck.

Sundeck

The sundeck aft of the skylounge is sufficiently large for a bar with barbeque, 6 person hot tub (American Whirlpool) with perimeter seating, open air settee with dining table and yacht tender storage and davit. Comfortable cushioned seating around a dining table and the base of the Jacuzzi are perfect for cocktails under the stars.

- Custom FRP seating with FRP table
- Gaggenau grill with two ventilators on boat deck
- Lexan hatch from aft deck to sun deck

Entertainment

- Samsung 50" HD plasma TV mounted in salon
- Marantz SR7500 7.1 THX home theater in salon
- Marantz Ipod dock in salon
- Sonance Symphony mounted on salon overhead
- Sonance Symphony Thinline in all cabins
- Sonance Son of Sub 10" SW in salon
- DirecTV HD DSS receiver, salon rack
- Sonance SS4VC 4 pr. speakers
- Niles Intellicontrol in salon
- MB Quart NKA 169 speakers on aft deck
- DirecTV HD DSS receiver, mounted in salon and dedicated to aft deck
- MB Quart NKA speakers mounted on bow

- Sonance Symphony S622TR in galley
- Sharp LCD 20" TV in galley
- Niles TVA-50 Amplifier A/B in galley
- DirecTV DSS receiver in galley
- Samsung 42" HD Plasma TV with Inca lift in skylounge
- DirecTV HD DSS receiver in skylounge
- Marantz SR5600 home theater in skylounge
- Sonance Symphony in skylounge overhead
- Marantz 42" HD widescreen TV in master cabin
- DirecTV HD DSS receiver in master cabin
- Marantz ER2500 AM/FM/CD/DVD in master cabin
- Sharp 20" LCD TV SB in port and starboard twins
- Sharp 15" LCD TV SB in captain's cabin
- Pioneer DVH 5000 MP in port, starboard and captain's cabins
- Sharp 26" LCD in VIP cabin
- Sharp 32" HDTV on aft deck
- Pioneer DVH5000 MP in VIP cabin
- Audiovox drop down 10" LCD DVD/TV X 2, crew quarters
- DirecTV DSS receiver X 2 in crew quarters
- Niles Intellicontrol kit, smart remote 100' range
- Universal MX 900 RF remote dedicated to aft deck
- Niles Intellicontrol kit remote, 100' rf range, skylounge

Electronics

- Simrad AIS 80 system, with 70 14 line display at helm
- 4 Samsung 19" LCD computer screens with speakers and tuner
- Furuno 1954 radar, 72 nm
- Furuno 1944 radar, 64 nm
- Furuno ARP target plotter for nav net
- Furuno GP 37 DGPS+WAAS combi
- ICOM IC-M602 VHF
- Digital 16' 10 DB VHF antenna
- Raymarine ST60 + depth display
- Raymarine ST60 + speed system
- Raymarine ST60 + speed ext cable mounted at hull
- Raymarine ST60 + wind system
- ACR RCL 100B 24v spotlight
- Panasonic PH824 fax
- Panasonic PH T-7731-B speakerphone x 9
- Panasonic PH900 mhz, SS M line cordless x 2
- Digital DA4000 MR Marine
- Digital 8' dual band 9DB cell antenna

- KVH tracphone F33
- KVH Tracvision G6 USA mounted at mast
- Tropica 5" KVH TV6/G6 tower mounted at mast
- KVH dummy dome T6/G6 mounted at mast
- KVH F33 ISDN router
- CMAP Superwide + Furuno East Coast and Bahamas
- Nobeltec XM plus pack software
- Nobeltec Admiral 8.0
- Nobeltec Passport Deluxe Bahamas and Bermuda charts
- Nobeltec Passport Deluxe-1 US, East Coat Florida and Keys
- Channel Plus modulator Quad sends video signal throughout vessel, radar x 2, Nobeltec x 2 to TV system
- Channel plus modulator sends video signal throughout vessel cams to TV system
- Crestron 8 screen switching touch screen
- Concord color fax, printer, scanner
- Concord Dock n Talk, cell phone to pbx adapter
- Concord Dock N Talk Blue Tooth
- Concord Geosat EC-01 high, high gain wifi booster
- Wave wifi

Electrical System

220v, 110v and 60Hz electrical system

- Main electrical panel w/ separate AC power control and circuit breaker panel
- Color coded wiring throughout
- 2 x 40 kW 60 hz Westerbeke single phase generators with aluminum soundshield.. Port generator has 1346 hours and starboard 2117 hours as of October 23, 2012
- (8) 200 amp/hr batteries for engine& ship power
- (3) Professional Mariner battery chargers
- 100 amp galvanic isolator
- Separate 120 amp/hr battery for generator
- All batteries in FRP battery boxes
- 110 volt duplex receptacles located throughout vessel
- Indirect rope lighting under valances in salon staterooms, sky lounge and galley
- (3) Sentry / Dolphin AC/DC light transformer 110 /24V
- Sentry battery chargers: 1-80Amp (24V); 1-30Amp (24V); -1-30Amp (12V)
- 2 Glendinning CM8 100 Amp Cablemasters with 100' retractable shore power cords
- Leviton high quality sockets and switches in all rooms

Engines and Mechanical Equipment

- Twin Caterpillar C 32 diesel engines, 1675 hp w/4" shafts
- Port engine hours, 1524; starboard, 1529. As of October 23, 2012
- Fiberglass engine beds, bonded to hull with load distributed on steel channels
- Double insulated engine room
- Racor 1000 FG fuel filter/water separator for each engine
- Groco strainers
- 4" stainless steel 617 shafts equivalent to Aquamet 22
- Tide Seal dripless shaft logs and rudder
- 4 Blade Faster bronze propellers
- Hydraulic bow thruster HPS-36hp
- Naiad stabilizer system Model 302 with 12 sq. ft. fin w/Datum
- Double stabilizer and bow thruster backup pump on back of port & starboard engines
- Sea Recovery Inc. 1200 gpd water maker
- Hydraulic steering by Hynautic, adaptable to auto-pilot
- Engine alarm system for low pressure & high temperature supplied by Cat
- Four (4) Jabsco engine compartment blowers
- Custom underwater engine exhaust w/idle bypass
- High volume 24v Groco water pressure pump (301b)
- 100 gallon holding tank w/ indicator
- 3300 gallon aluminum fuel tank (1160 gallons more than standard)
- Oberdorfer fuel transfer pump
- 600 gallon stainless steel water tank
- Fresh water filling faucet in engine room
- City water inlets (2)
- TV / telephone inlet (2)
- Fresh water washdown (3) three locations- Bow / aft deck / flybridge
- Upgrade to Cruise Air chilled water AC system
- 2 x 30 gallon water heaters
- Reverso oil transfer pump
- Headhunter waste treatment system
- 24v lights and 110v power receptacles in engine room (4 each)
- Custom built helm console
- 3 additional bilge pumps, total of 7
- Lovett sump pumps (4) for head system
- Y valve for dockside pump out
- Engine Seafire FM200 system
- Safety handrails at sides of main engines
- Artex SS watertight engine room door with Hargrave nameplate backlit
- Delta T system with four blowers
- Glendinning controls with two remotes

Hull

- Fiberglass hand laid hull & stringers, vacuum bagged with foam core reinforcement
- V-shaped keel with longitudinal stringers
- Stringers bonded to hull encapsulated in several layers of glass cloth & resin
- Fiberglass main and lower decks
- Watertight bulkheads in engine room
- Two additional coats of vinylester resin below waterline
- Stainless rudders
- Upgrade to stainless steel, custom, larger than standard, portlights, 24" x 14" with protective cover

Deck Equipment

- Deck and superstructure fiberglass with foam cored reinforcement
- Non-skid on main exterior decks
- FRP bulkheads
- Interior structural components bonded to hull including bulkheads and frames
- FRP main deck and floors
- Stainless steel exterior portholes
- Large fiberglass swim platform w/ladder and entry door to work room with head, and engine room
- Maxwell Nilsson stern winch VWC 2200
- Maxwell Nilsson bow windlass VWC 3500C w/250lb anchor & 300' chain
- Remote windlass operation from pilothouse
- Stainless steel 316 plow anchor (150 lb), w/300' chain
- All handrails, stanchions and. fittings made of stainless steel 316 alloy
- 1 1/2" stainless steel handrail w/1 1/2" stanchions
- Dual chrome plated horn
- Built in hand-held shower on swim platform
- Large storage areas forward deck
- Aft deck bar with sink
- Aft deckteak table
- Aft deck Hi-Lo slider for teak table
- Aft deck bench seating
- Nova White Spa 68" round 35" deep, 4.5HP 2 speed pump, hydrotherapy jets
- Sub Zero ref/icemaker Combo 245
- Quick Lift 2000 lb low profile davit w/hydraulic rotation
- Marquipt Sea Stairs
- Custom storage locker for boarding ladder
- U shaped hand rails on swim platform
- Stainless steel pop up cleats on swim platform
- Roller hawsers on aft deck
- Engine room entry hatch with ladder on aft deck

Tenders

- 15' Novurania with 90 hp Yamaha and swim ladder
- 3 person Yamaha waverunner

Canvas

- Black textile front window covers
- Flybridge vinyl seat covers
- Covers for aft deck upholstered settee

Other Features

- Kahlenberg air horns, chrome, 24v
- Aluminum ladder from boat deck to roof on skylounge
- 4 varnished teak aft deck chairs
- Rigid cover for white spa
- 4 Quartz floodlights
- Freeman hatch 30" x 30" at swim platform
- Umbrella stand holder on foredeck
- 8 waterproof lights
- 2 electric aft deck and skylounge sliding doors
- Foyer console with marble top
- Marble bar top in skylounge
- Marble floor in VIP, 2 guest baths and on-deck head
- Marble shower walls in master
- Marble floors in bathrooms
- Marbles shower seat in all cabins
- Cherry mirror frame in day head
- Glass shower doors in master
- Marble console top in salon
- Marble bar top and floor in salon
- ³/₄" thick glass with beveled edge table top in galley
- Corian floor and counter top in skylounge day head
- 2 Corian table tops on boat deck
- Vimar light switches with 8 dimmers

Safety and Fire Protection

- Two 8 person life rafts
- Emergency tiller

- Smoke detectors (8) and (4) station alarm system and (2) heat detectors for engine room and galley
- Jabsco emergency bilge pump with 4 pick-ups
- Security switch for AC power
- Safety Package: Life Jackets/Fenders/Fire Extinguishers/Dock Lines/Flares/Dual plug phone/tv cord

Remarks

The experience Hargrave garnered as a leading design and engineering firm over the previous 35 years has been put to good use in building Tigers Eye. That depth of experience has produced an intelligent design that performs well, with open floorplans that are truly creative and deliver a higher volume interior than most of Hargrave's competitors. Hargrave has a well-earned reputation for excellent service and outstanding quality, ensuring Tigers Eye's future owner's value is protected and support is ongoing. No company has had more repeat clients, which represents a large portion of Hargrave's new builds.

In the summer of 2012 Tigers Eye was hauled at Roscioli's yard in Ft Lauderdale. The engine cooling systems were serviced, including the intercoolers, after coolers and heat exchangers. The propeller shafts were pulled and all bearings replaced. Two new shaft seals were installed and the zincs were replaced. The bottom was cleaned, sanded and repainted.

An inspection will confirm Tigers Eye has been maintained to the highest standard. Her varnished cherry interior designed by Shelley features exquisite soft goods. Everything is on board Tigers Eye for family cruising or charter, and her current replacement is approximately \$2,500,000 more than the \$4,995,000 asking price.

Exclusions

Owner's personal belongings.


Disclaimer

The Company offers the details of this vessel or yacht in good faith but cannot guarantee or warrant the accuracy of this information nor warrant the condition of the vessel. A buyer should instruct his representatives, agents, or his surveyors, to investigate such details as the buyer desires validated. This vessel or yacht is offered subject to prior sale, price change, or withdrawal without notice.


PHOTOS

Salon


Entering Dining Area




Dining Area




Skylounge Bar




Salon Bar Area




Salon Overall View



Skylounge



Skylounge Entertainment Area



Skylounge Overall


Captain's Cabin

Master Stateroom


VIP Stateroom

Andrey Shestakov ShestakovYachtSales.com/en


Helm Station




Master Stateroom - 4 Poster




Master Head




Guest Stateroom 2




Guest Stateroom 3







Day Head









Aft Deck Dining




Sundeck and Jacuzzi




Bow Sunning Area




Sundeck









CONTACTS

Andrey Shestakov, leading yacht broker of the sales department of Shestakov Yacht Sales Inc. Shestakov Yacht Sales Inc., the official representative of the Miami/Fort Lauderdale FL headquarters.

Contact details

Email: andrey@shestakovyachtsales.com Web: shestakovyachtsales.com/en/

Telephones

USA: +1(954)274-4435

Office hours

Monday - Saturday: 9:00 - 21:00 EDT

Sunday: closed

Address



Harbour Towne Marina, 850 NE 3rd St, STE 213, Dania, FL 33004