

ESCAPADE — SELENE



Builder: SELENE

Year Built: 2000

Model: Trawler

Price: PRICE ON APPLICATION

Location: United States

LOA: 43' 0" (13.11m)

Beam: 15' 8" (4.78m)

Min Draft: 5' 2" (1.57m)

Max Draft: 5' 2" (1.57m)

Cruise Speed: 8 Kts. (9 MPH)

Max Speed: 9 Kts. (10 MPH)

Our experienced yacht broker, Andrey Shestakov, will help you choose and buy a yacht that best suits your needs **Escapade — SELENE** from our catalogue. Presently, at Shestakov Yacht Sales Inc., we have a wide variety of yachts available on our sale's list. We also work in close contact with all the big yacht manufacturers from all over the world.

If you would like to buy a yacht **Escapade — SELENE** or would like help answering any questions concerning purchasing, selling or chartering a yacht, please call **+1(954)274-4435**

TABLE OF CONTENTS

TABLE OF CONTENTS	2
SPECIFICATIONS	7
Overview	7
Basic Information	7
Dimensions	7
Speed, Capacities and Weight	7
Accommodations	8
Hull and Deck Information	8
Engine Information	8
DETAILED INFORMATION	9
43' Selene Overview	9
43' Selene Vessel Walkthrough	9
43' Selene Accommodations	9
43' Selene Salon	9
43' Selene Galley	9
43' Selene Dining	10
43' Selene Master Stateroom	10
43' Selene Guest Stateroom	10
43' Selene Laundry	10
43' Selene Commissary	10
43' Selene Raised Pilothouse	10
43' Selene Flybridge	11
43' Selene Aftdeck	11
43' Selene Audio/Visual Equipment	11
43' Selene Electronics	11
43' Selene Electrical System	12
43' Selene Engine and Mechanical	12
43' Selene Deck Equipment	13

43' Selene Tender	14
43' Selene Safety and Fire Protection	14
43' Selene Exclusions	14
43' Selene Disclaimer	14
Exclusions	14
Disclaimer	14
PHOTOS	16
43' Selene Dinghy	16
43' Selene pilothouse	16
43' Selene wide watch berth	16
43' Selene wide watch berth	16
43' Selene wide watch berth	16
43' Selene electrical panel	17
43' Selene	17
43' Selene electrical panel	17
43' Selene electrical panel	17
43' Selene	18
43' Selene	18
43' Selene	18
43' Selene	18
43' Selene	19
43' Selene	19
43' Selene	19
43' Selene Bow looking Port	19
43' Selene	19
43' Selene	19
43' Selene	20
43' Selene	20
43' Selene	20

43' Selene	20
43' Selene	20
43' Selene	20
43' Selene	21
43' Selene	21
43' Selene	21
43' Selene	21
43' Selene pilothouse	21
43' Selene Big Flybridge	21
43' Selene Dinghy	22
43' Selene	22
43' Selene Stainless Magna Grill	22
43' Selene Flybridge	22
43' Selene Flybridge	22
43' Selene Hatch to the cockpit	22
43' Selene	23
43' Selene	23
43' Selene Flybridge	23
43' Selene Hatch to the Cockpit	23
43' Selene	24
43' Selene	24
43' Selene	24
43' Selene - Dinner for 6	24
43' Selene stairs to washer/dryer	25
43' Selene washer/dryer	25
43' Selene	25
43' Selene	25
43' Selene	26
43' Selene	26

43' Selene VIP Shower	26
43' Selene VIP head	26
43' Selene	27
43' Selene bedroom	27
43' Selene bedroom	27
43' Selene bedroom	27
43' Selene master storage	28
43' Selene master storage	28
43' Selene	28
43' Selene	28
43' Selene	29
43' Selene	29
43' Selene	29
43' Selene Master Bath Sink	29
43' Selene head	30
43' Selene head	30
43' Selene engine	30
43' Selene	30
43' Selene	31
43' Selene	31
43' Selene engine	31
43' Selene engine	31
43' Selene Westerbeke Generator	31
43' Selene engine room	31
43' Selene	32
43' Selene profile	32
CONTACTS	42
Contact details	42
Telephones	42

Office hours	42
Address	42

SPECIFICATIONS

Overview

Escapade is a well-maintained Solo/Selene 2 stateroom, 2 head, raised pilothouse model that offers such amenities as a single, fuel efficient Cummins 180 hp main engine, stabilizers, bow thruster, fuel polishing system, watermaker and updated interior soft goods. Price reduced!

Seller reports a 3,000nm range at 6kts.

Basic Information

Category: Trawler

Model Year: 2000

Year Built: 2000

Country: United States

Vessel Top: Open W/Bimini Top

Dimensions

LOA: 43' 0" (13.11m)

Beam: 15' 8" (4.78m)

Min Draft: 5' 2" (1.57m)

Max Draft: 5' 2" (1.57m)

Clearance: 26' 0" (7.92m)

MFG Length: 43' 0" (13.11m)

Speed, Capacities and Weight

Cruise Speed: 8 Kts. (9 MPH)

Cruise Speed Range: 2300

Max Speed: 9 Kts. (10 MPH)

Displacement: 56000 Pounds

Water Capacity: 260 Gallons

Holding Tank: 45 Gallons

Fuel Capacity: 980 Gallons

Accommodations

Total Cabins: 2

Total Berths: 4

Sleeps: 5

Total Heads: 2

Hull and Deck Information

Hull Material: Fiberglass

Deck Material: Composite Fiberglass

Hull Configuration: Full Displacement

Hull Color: Grey

Hull Finish: Aluminum

Engine Information

Engines: 1

Manufacturer: Cummins

Model: 6BT 5.9M

Engine Type: Inboard

Fuel Type: Diesel

DETAILED INFORMATION

43' Selene Overview

Escapade is a well-maintained Solo/Selene 2 stateroom, 2 head, raised pilothouse model that offers such amenities as a single, fuel efficient Cummins 180 hp main engine, stabilizers, bow thruster, fuel polishing system, watermaker and updated interior soft goods. Price reduced!

Seller reports a 3,000nm range at 6kts.

43' Selene Vessel Walkthrough

Entering the salon from the covered aftdeck, you will find a settee with table to port, stairs to the guest staterooms and the engine room port forward, the galley forward, stairs to the raised pilothouse starboard forward and a lounge chair and cabinetry starboard aft. Step up into the pilothouse and you will find wing doors to each side deck and internal stairs to the flybridge. Step down into the guest foyer and you will find the engine room aft, guest stateroom to port, guest head to starboard and the master stateroom with ensuite head forward.

43' Selene Accommodations

Escapade offers a master stateroom forward with island queen size berth and ensuite head and a guest stateroom to port with over/under berths. the guest head with enclosed shower is to starboard.

43' Selene Salon

The salon offers a settee (Recovered in 2012) and hi/lo table to port, a lounge chair and cabinetry to starboard, teak & holly sole, curtains (2012), opening windows with screens on each side and a split door to the covered aftdeck.

43' Selene Galley

The galley is located forward in the salon.

- Norcold 12/24vdc/120vac refrigerator/freezer
- Magic Chef microwave oven
- Galley Maid Empress 3-burner gas cooktop and oven

- Grunert cold plate freezer
- Double stainless steel sinks
- Corian countertop
- Storage drawers and cabinets
- Hidden trash can compartment below the countertop
- Vitrifrigo refrigerator/freezer in the pilothouse
- Magma stainless steel BBQ grill on the flybridge

43' Selene Dining

Dining space is available at the salon settee and hi/lo table.

43' Selene Master Stateroom

The master stateroom is forward and offers an island queen size berth, reading lights, 4 portlights, overhead hatch, shelves, nightstands, 2 cedar-lined hanging lockers, storage drawers and cabinets, mirror, fans, teak & holly sole and an ensuite head with tub/shower.

43' Selene Guest Stateroom

The guest stateroom is to port and offers over/under berths, cedar-lined hanging locker, reading lights, 2 portlights, nightstand and a storage drawer and cabinets. the guest head is to starboard and offers an enclosed shower.

43' Selene Laundry

- Spendide Comb-O-Matic 6000 washer/dryer

43' Selene Commissary

The Commissary is located between the lazarette and the engine room and offers a large amount of storage space.

43' Selene Raised Pilothouse

The raised pilothouse offers a full helm forward with storage underneath, wing doors to each side

deck, internal stairs to the flybridge, a benchseat, a berth aft of the benchseat, teak & holly sole, overhead hatch, book shelf starboard aft, chart counter and storage port forward and a Vitrefrigo refrigerator/freezer.

43' Selene Flybridge

The flybridge offers a bimini, hinged mast & boom, non-skid deck, 2 X Garelick Eez-In helm seats, helm forward with a chart cabinet, internal stairs with a hatch to the pilothouse and a stainless steel ladder with a hatch to the aftdeck.

43' Selene Aftdeck

The covered aftdeck offers a non-skid deck, teak cap rails, transom door to the swimplatform, split door to the salon, same level access to each side deck, hot/cold fresh water shower, ladder with a hatch to the flybridge and 2 deck chairs.

43' Selene Audio/Visual Equipment

- Samsung flat screen TV in the salon
- Clarion CMD4A AM/FM/CD/MP3 Sat ready radio in the salon
- Sylvania VCR/DVD/CD player in the salon
- Shakespeare Seawatch TV antenna

43' Selene Electronics

- Furuno 4kW Radar (2010)
- Furuno Navnet 3D Multi Function Display in the pilothouse and on the flybridge (2010)
- Furuno Navpilot autopilot in the pilothouse with remote on the flybridge - (2010)
- Furuno RD-30 navigational organizer in the pilothouse and on the flybridge (2010)
- Furuno FA50 AIS transponder (2010)
- Ritchie Powerdamp magnetic compass in the pilothouse and on the flybridge
- Icom IC-M604 VHF in the pilothouse
- West Marine 580 VHF in the pilothouse with remote on the flybridge

- Plastimo barometer and clock in the pilothouse

43' Selene Electrical System

- Westerbeke 12.5BTDA 12.5 kW generator with 1257 hours
- Heart Interface 2500 watt inverter with remote panel
- ProMariner 40 amp battery charger
- 2 X 50 amp shore cords
- Galvanic isolator
- Balmar 160 amp alternator with Max Charge regulator
- Delco Remy 105 amp alternator
- 4 X 8D AGM house batteries (2010)
- 1 X 8D AGM main engine start battery (2010)
- 2 X 4D AGM bowthruster batteries (2010)
- 1 X Group 31 generator start battery (2012)

43' Selene Engine and Mechanical

- Single Cummins 6BTA5.9-M 180hp main engine with 2,234 hours
- Twin Disc MG5050 gearbox
- Morse engine controls
- Dripless shaft seal
- Racor 900FG fuel filter with vacuum gauge for main engine
- Racor 900FH fuel filter for fuel polishing system
- Racor R24p fuel filter for the generator
- Fuel manifold
- Reverso oil change system
- Hy Drive hydraulic steering system

-
- Sidepower bowthruster
 - Naiad 174-1 stabilizer system with Multi-Sea II control panel
 - Marine air systems reverse cycle air conditioning/heating system (3 X 16,000 BTU units)
 - Fresh water manifold
 - Flojet fresh water system expansion tank
 - Raritan 12 gallon water heater
 - Village Marine Tec 450gpd watermaker
 - Jabsco electric heads
 - Tankwatch III holding tank level monitor system

43' Selene Deck Equipment

- Muir HR2500 dual gypsy anchor windlass with foot controls and remote controls at each helm
- Rocna 88lb anchor with 275' 3/8" anchor chain
- CQR 60lb anchor with 20' 3/8" anchor chain and 250' 3/4" nylon rode
- Double stainless steel anchor rollers
- Stainless steel sampson post
- Non-skid decks
- Stainless steel rails forward and teak cap rails aft
- Stainless steel deck hardware
- Portuguese bridge with storage lockers
- Windscreen cover
- Washdown on the foredeck
- Stainless steel swim ladder
- Hinged swim platform
- Boarding gates amidships each side

43' Selene Tender

- 2003 10'3" Caribe RIB with forward storage and a middle benchseat
- Honda 15hp 4-stroke outboard
- Hinged mast and boom for tender davit

43' Selene Safety and Fire Protection

- Jabsco searchlight
- Fire extinguishers
- Rule bilge pumps
- Fireboy-Xintex 5-2A propane control in the galley
- ACR EPIRB
- Radar reflector
- Life jackets and life ring

43' Selene Exclusions

Sellers' personal belongings

43' Selene Disclaimer

The Company offers the details of this vessel in good faith but cannot guarantee or warrant the accuracy of this information nor warrant the condition of the vessel. A buyer should instruct his agents, or his surveyors, to investigate such details as the buyer desires validated. This vessel is offered subject to prior sale, price change, or withdrawal without notice.

Exclusions

Owner's personal belongings.

Disclaimer

The Company offers the details of this vessel or yacht in good faith but cannot guarantee or


warrant the accuracy of this information nor warrant the condition of the vessel. A buyer should instruct his representatives, agents, or his surveyors, to investigate such details as the buyer desires validated. This vessel or yacht is offered subject to prior sale, price change, or withdrawal without notice.

PHOTOS

43' Selene Dinghy



43' Selene pilothouse



43' Selene wide watch berth



43' Selene wide watch berth



43' Selene wide watch berth



43' Selene



43' Selene electrical panel




43' Selene electrical panel



43' Selene electrical panel



43' Selene



43' Selene



43' Selene



43' Selene



43' Selene



43' Selene



43' Selene



43' Selene Bow looking Port



43' Selene



43' Selene



43' Selene



43' Selene



43' Selene



43' Selene



43' Selene



43' Selene



43' Selene



43' Selene



43' Selene



43' Selene



43' Selene pilothouse



43' Selene Big Flybridge



43' Selene Dinghy



43' Selene



43' Selene Stainless Magna Grill



43' Selene Flybridge



43' Selene Flybridge




43' Selene Hatch to the cockpit



43' Selene



43' Selene



43' Selene Flybridge



43' Selene Hatch to the Cockpit



43' Selene



43' Selene



43' Selene



43' Selene - Dinner for 6



43' Selene stairs to washer/dryer



43' Selene washer/dryer



43' Selene

43' Selene



43' Selene



43' Selene



43' Selene VIP Shower



43' Selene VIP head



43' Selene



43' Selene bedroom



43' Selene bedroom



43' Selene bedroom



43' Selene master storage



43' Selene master storage




43' Selene



43' Selene



43' Selene



43' Selene



43' Selene



43' Selene Master Bath Sink



43' Selene head



43' Selene head



43' Selene engine



43' Selene



43' Selene



43' Selene



43' Selene engine



43' Selene engine



43' Selene Westerbeke Generator



43' Selene engine room



43' Selene



43' Selene profile






















CONTACTS

Andrey Shestakov, leading yacht broker of the sales department of Shestakov Yacht Sales Inc. Shestakov Yacht Sales Inc., the official representative of the Miami/Fort Lauderdale FL headquarters.

Contact details

Email: andrey@shestakovyachtsales.com

Web: shestakovyachtsales.com/en/

Telephones

USA: +1(954)274-4435

Office hours

Monday – Saturday: **9:00 - 21:00** EDT

Sunday: **closed**

Address



Harbour Towne Marina, 850 NE 3rd St,
STE 213, Dania, FL 33004