

SPIRIT CATCHER — GRAND BANKS



Builder: GRAND BANKS LOA: 52' 0" (15.85m)

Year Built: 1999 **Beam**: 15' 5" (4.70m)

Model: Trawler Max Draft: 4' 10" (1.47m)

Price: PRICE ON APPLICATION Cruise Speed: 14 Kts. (16 MPH)

Location: United States Max Speed: 18 Kts. (21 MPH)

Our experienced yacht broker, Andrey Shestakov, will help you choose and buy a yacht that best suits your needs Spirit Catcher — GRAND BANKS from our catalogue. Presently, at Shestakov Yacht Sales Inc., we have a wide variety of yachts available on our sale's list. We also work in close contact with all the big yacht manufacturers from all over the world.

If you would like to buy a yacht **Spirit Catcher** — **GRAND BANKS** or would like help answering any questions concerning purchasing, selling or chartering a yacht, please call **+1(954)274-4435**

TABLE OF CONTENTS

TABLE OF CONTENTS	2
SPECIFICATIONS	6
Basic Information	6
Dimensions	6
Speed, Capacities and Weight	6
Hull and Deck Information	6
Engine Information	6
DETAILED INFORMATION	7
Features of "Spirit Catcher"	7
Mechanical Details	7
Saloon	7
Galley	8
Pilothouse	8
Accommodations	9
Flybridge and Boat Deck	10
Main Deck, Cockpit & Lazarette	11
Electronic and Navigation Systems	12
Electrical Systems	12
Mechanical, Heat, and Plumbing	13
Exclusions	14
Disclaimer	14
PHOTOS	15
"Spirit Catcher"	15
Grand Banks 52 Europa- Starboard	15
Saloon sliding doors and FB stairs	15
Saloon sliding doors	15
Saloon looking forward	16
Saloon looking forward to port	16

Chelsea clock and barometer	16
Saloon looking aft to starboard	16
Galley	16
Saloon looking aft	16
Galley	17
Galley with drop down storage	17
Miele oven and controls for cooktop	17
Galley stainless steel sink	17
Dining area looking aft	17
Dining area looking forward	17
Curved stairs running aft to Master	18
Pilothouse helm	18
Mater Stateroom centerline queen	18
Master Stateroom	18
Master Stateroom- Ensuite head	18
Master Stateroom lookin forward to port	18
Master Stateroom- Shower	19
Companion way looking forward	19
Vee Berth- Looking aft to starboard	19
Vee Berth- Looking forward	19
VIP Stateroom #2	20
VIP Staterooom #1	20
Guest head- Shower	20
Guest head	20
Port side boarding gate	20
Aft deck	20
Bow pulpit with both anchors	21
Bow pulpit	21
Bow pulpit	21

Bow	21
Port side looking aft	22
Starboard view	22
Port side deck	22
Port side deck	22
port side deck	23
Bow looking aft	23
Port side deck with overhangs	23
Aft deck	23
Aft deck	23
Stainless steel hause and cleats	23
Cockpit BBQ	24
Cockpit shower	24
Starboard side deck	24
Boat deck coming up from cockpit	24
Flybridge helm with Stidd chair	24
Flybridge helm station	24
Flybridge L-shaped settee	25
Spot light	25
Flybridge-Refrigerator/freezer	25
Flybridge-Refrigerator/freezer	25
Flybridge- looking aft twords tender	25
Flybridge- looking aft twords tender	25
Flybridge- Brower Davit	26
Novarania- Tender	26

Electrical distribution	27
Engine room	27
CONTACTS	29
Contact details	29
Telephones	29
Office hours	29
Address	29

SPECIFICATIONS

Basic Information

Category: Trawler Model Year: 1999

Year Built: 1999 Country: United States

Dimensions

LOA: 52' 0" (15.85m) **LWL**: 51' 9" (15.77m)

LOD: 53' 6" (16.31m) **Beam**: 15' 5" (4.70m)

Max Draft: 4' 10" (1.47m) **MFG Length**: 59' 8" (18.19m)

Speed, Capacities and Weight

Cruise Speed: 14 Kts. (16 MPH) Max Speed: 18 Kts. (21 MPH)

Displacement: 58000 Pounds Water Capacity: 300 Gallons

Holding Tank: 120 Gallons Fuel Capacity: 1200 Gallons

Hull and Deck Information

Hull Material: Fiberglass

Engine Information

Engines: 2 Manufacturer: Caterpillar

Model: 3196TA Engine Type: Inboard

Fuel Type: Diesel

DETAILED INFORMATION

Features of "Spirit Catcher"

"Spirit Catcher" encompasses the details that yachtsmen require to fulfill their cruising experience. She can cruise locally with the yacht club in style as well as take you from Alaska to Mexico with one of the best known brands of yachts, Grand Banks.

The saloon, galley and dining areas are on one level and allow open unobstructed visibility throughout. The window line is low enough so one can see the water while seated in the saloon. This is a warm and inviting yacht that provides the owners and guests with terrific living and entertaining spaces as well as a very private master stateroom with ensuite head.

Mechanical Details

The engine room of "Spirit Catcher" is, in a word, amazing. Full stand up headroom with plenty of light for routine maintenance. There is access to all systems.

Port Engine: Engine Brand: Caterpillar Engine Model: 3196TA Engine HP: 660HP Engine Type: Inboard Fuel Type: Diesel Engine Hours1689 Transmission: Twin Disk-MG5091 Drive Type:Direct- Aqua Drive units **Starboard Engine:** Engine Brand: Caterpillar Engine Model: 3196TA Engine HP: 660HP Engine Type: Inboard Fuel Type: Diesel Engine Hours1694 Transmission: Twin Disc-MG5091 Drive Type: Direct-Aqua Drive units

The larger of the two generators is located in the engine room. The 8kW is located in the lazarette.

Main Generator: GeneratorBrand: Northern Lights Generator Output: 20kW Engine Model: Lugger Engine HP: 32HP Fuel Type: Diesel **AftGenerator:** GeneratorBrand: Northern Lights Generator Output: 8KW Engine Model: Lugger Engine HP: 13.5hp Fuel Type: Diesel Engine Hours: 661

Saloon

Engine Hours: 1411

Walking forward from the spacious aft deck you effortlessly walk right into the Saloon when the

sliding doors open up and stack to starboard. To starboard just inside is a nicely appointed settee with teak coffee table. Across is the entertainment system with plenty of storage.

- Large 5 cushion settee- finished in Beige Ultraleather
- Two barrel chairs with speed storage inside
- Icemaker
- Flat screenTV
- AiwaStereo system with speakers throughout vessel
- Sony Music Disc player
- JVA- DVD & Video tape player
- ALL THE ABOVE BUILT-INS
- Chelsea clock and Chelsea barometer

- Marine Air- Control and unit
- Nutone- Central Vacuum outlet
- Halogen overhead lights on dimmers
- Accent lights above windows
- Three nautical lamps
- U-line Ice makerunder lamp table
- Storage under all settee cushions
- Hi-Lo coffee table with expandable leaves

Galley

The Galley runs fore and aft on the port side of the Saloon aft of the lower control station with dinette to starboard. The expansive countertops give ample room for preparation for gourmet meals or simple snacks. There is plenty of storage so that everything can have its place.

- Overheaddrop down cabinets
- Tableware, dishes, utensils included
- Small pantry under glass holder area
- Miele- KM124 220V glass cooktop with four burners
- Miele- H214- 220Vwall oven
- GE-Microwave
- Corian tops on both counters

- Large stainless sink with KWC faucet
- Grunert- Large holding plate refrigerator
- Round teak kitchen table (4 chairs)
- Accent lights above windows
- Halogen lights above all areas
- Slide out garbage drawer with teak face
- Spacious Dish and tableware stowage

Pilothouse

Just forward of the galley and dining table, the Pilothouse station is designed so that the captain

can take command of all systems at the helm but still entertain and enjoy friends and guests while underway. Features include:

- Pilothouse doors P/S open onto side decks
- Stidd High Back Slimline Admiral helm seat
- Traditional GB Teak and SS wheel
- Boat Leveler- Trim tab control
- Bow thruster control
- Aiphone intercom
- ITT Jabsco searchlight controls
- Wema- Fuel level gauges
- VDO Rudder angle indicator

- Glendenning engine controls
- Glendinning synchronizer
- Windlass Panel with up/dn
- Ritchie compass
- · Pantograph winshield wiper controls
- Very quietat cruise
- FCI-Watermaker controls
- Marine Air control
- 12VDC & 120VACoutlets
- Serial data port

Accommodations

Master Stateroom:

The enormous private Master Stateroom is accessed by sweeping curved stairwell to starboard between the Saloon and Dining area. The stateroom featuring the center line queen berth, extensive lockers, drawers, and hanging lockers and a generous ensuite head with separate shower stall. There is a pass-through to the laundry facilities located in the Lazarette.

- Queen walk-around bed
- Handcrafted Mattress Co.- Mattress
- Multiple drawers and hanging wardrobe
- Halogen overhead lights
- Pass through for laundry to washing machine
- Weather fax Furuno #207
- Two chart drawers under berth

- Accent Lights
- Book holders starboard and port sides
- Brass reading lights
- Escape hatch to saloon
- Nutone- Central Vacuum outlet

Ensuite Head:

- VacufFlush-Fresh water toilet
- Tank watch 4
- Entry built-in cabinets above sink
- Halogen lights above mirror
- Folding shower door and curtain
- Stainless steel hooks throughout

Guest Cabins:

The companionway leads down from the Galley/Pilothouse down 6 steps to the guest accommodations. There is a guest stateroom with Vee berth forward with a VIP stateroom aft and to starboard. This area also closes off from the pilothouse aft to form a large private guest suite. A large guest head is to port with separate shower stall.

Two forward staterooms:

- V-berth with room 2 people
- VIP to Starboard has queen size berth
- Multiple drawers and hanging wardrobe in both staterooms
- Halogen overhead lights
- Two brass reading lights in each staterooms
- Book shelves in both staterooms
- Large storage space under V-berth
- Lewmar hatches in both staterooms and head
- Nutone- Central Vacuum outlet

- Accent lights over windlass both staterooms
- ladder for emergency escape

Guest Head:

- Vaccuflush fresh water system
- Tank watch #4
- Corian counter tops
- Multiple storage drawers and under sink
- Shower special Corian folding doors instead of shower curtain
- Separate water heater for this head

Flybridge and Boat Deck

The Fly Bridge is spacious and exceptionally comfortable, with excellent running visibility from the Stidd helm seat. There is a custom SS arch, providing a base for the ship's antennas. Aft of the arch extends an additional canvas Bimini, self supporting to the arch, and forward is a large Bimini enclosure. Note the following features/options:

- Centerline Helm with comprehensive electronics
- Stidd Slimline helmchair with chrome package
- L-shaped settee with teak table
- Seating for 12
- Grunertrefrigerator/freezer under settee (Grunert holding plate system)
- Hi-Low Expandable teak table
- Storage under all seats
- Courtesy lighting

- Stainless Steel arch
- Grunert Top load freezer
- Grunert Refrigerator
- (2) Pompanette- Storage boxes
- Barrett bimini top with enclosure and sliding panels facing aft
- Barrett Aft bimini top
- Teak decks
- (2) Stainless fender holders- Holds 6 fenders

Boat Deck:

- Novorania tender- 360DL RIB with center console LOA- 11'10"
 Beam- 5'6"
- Yamaha 40hp (4 stroke)

Main Deck, Cockpit & Lazarette

The Cockpit is spacious and intimate to the ocean around, and, like all outside spaces on the Europa, it is safe and secure with teak decks and stainless steel rails. The teak caprail, clear of any fittings, is broad and magnificent with multiple coats of fresh varnish - perfectly maintained. The cockpit is accessed by the wide teak swim grid with swim ladder on center, There are side gates for ease of boarding or stepping to the dock to secure mooring lines. Further features:

Main Deck:

- Raised Anchor pulpit accommodates two anchors
- Lofrans- Falkon 12 volt windlass
- 300' Chain marked every 25'
- CQR- Anchor 60lb.

- Hose coil chain washdown hose
- Danforth- Lunch hook anchor with chain and rode
- Outside Europa deck light

Cockpit:

- Large teak swimstep
- Swim ladder with extension
- Overboard life sling
- Magma- Stainless steelBBQ
- Outside underwater swim light
- Cockpit salt water washdown
- Magma- Fish cleaning table
- Outside deck shower

Lazarette:

- Seaward waterheater for master stateroom
- Northern lights Gen 8kw
- Heart Interface inverter
- 120VAC Florescent lights
- 12VDC lighting

- FCI-Watermaker
- Frigidaire full size Washer and Dryer
- Water tank 300 gals
- Boat leveler system

Electronic and Navigation Systems

The Nav Systems and Electronics were chosen and laid out for ease of use and dependable operation. Quality components and latest available models were chosen at time of installation. Care was taken so that Pilothouse and Fly Bridge station are complimentary and have a logical layout of screens and controls.

Pilothouse:

- Stidd adjustable captains chair
- Northstar 962 Plotter
- Furuno 48 mile radar
- Windlass control
- Bow thruster control
- Caterpillar engine gauges
- Ritchie compass

- Glendenning engine controls
- Robertson AP300 Autopilot control
- ICOM VHF marine radio with remote microphone
- Furuno RD30 Instrument repeater
- WEMA- Fuel gauges
- VDO- Rudder angleindicator

Upper Helm:

- Northstar 962 plotter repeater
- Furuno radar
- Furuno depth sounder and fishfinder
- Bow thruster control
- Glendinning electronic engine controls
- Naiad stabilizer control
- Cat engine gauges

- Robertson AP300Autopilot Control
- Jabsco Search light Control
- ICOM VHF Marine radio
- Intercom
- Sony Stereo
- Stidd Helm seat
- Horn pump
- All canvas by Barrett sling windows- all bearing stainless support system

Electrical Systems

The Grand Banks Electrical system is known to be a robust design, complex in layout but remarkably friendly to use.

- Grand Banks electrical distribution panel
- Northern Lights 20 kW genset w/ remote start/gauge panel in engine room
- Northern Lights 8 kW genset with remote start/gauge panel in Laz.
- (2) Genset start batteries
- Heart interface- Freedom 2 500 watt inverter/charger
- Link 2000 interface
- (8) inverter batteries
- (2) Professional Mariner- Promatic 50-3 12vDC battery chargers
- (2) Main engine start batteries
- (3) House batteries

- Shorepower/cable connections fore and aft
- 50 amp 125/250 shore power cord
- TV/Phone connection at bow
- Compton AC voltmeter/Ammeter
- Zinc Saver II galvanic isolator
- 12VDC High output alternators-One on each engine
- Grand Banks windlass control panel
- Nutone central vacuum system

Mechanical, Heat, and Plumbing

Mechanical:

Caterpillar electronic controlled diesel engines, fresh water cooled through heat exchangers with AIRSEP air filters. The engines have been professionally serviced and maintained by YachtCare of Seattle on an annual basis. There are only 1689 hours on each. The Mechanical systems include the following:

- (2) Caterpillar 3196TA (660 HP)
- Centek- Waterlock exhaustmufflers
- Racor dual filter units foreach engine
- Parker- Engine driven- Hydraulic pump
- Naiad Stabilizers
- Wesmar Hydraulic Bow Thruster
- Glendenning engine controls with manual cable backup.
- Boat Leveler- Trim tab
- Norscot-Shaft seal
- Aquadrive- Shaft coupling system
- Aquamet 22- Stainless Steel shafts
- (2) Steel fuel tanks with center distribution tank

• Teleflex- Hydraulic steering

Heating and Air-conditioning:

Marine Air- Reverse Cycle Air conditioning system throughout vessel with controls in each living area.

Air conditioning locations

- Guest and VIP stateroom A/C unit under vee berthcompressor in bilge
- Saloon forward-A/Cuniton flybridge

- Saloon Aft-A/C unitunder stairs
- Master cabin-A/C unitto port

Plumbing:

- Fresh water tank- 300 Gallons
- (2) Paragon senior- Fresh water pumps
- Groco- F/W accumulator tank
- (2) Seaward- F/W Heaters

- Vaccuflush- Vacuum flush system
- Sealand- Macerator pumps
- (2) Holding tanks
- Tank watcher 4- Holding tank indicator
- Whale gusher- Manual bilge pump

Exclusions

Owner's personal belongings.

Disclaimer

The Company offers the details of this vessel or yacht in good faith but cannot guarantee or warrant the accuracy of this information nor warrant the condition of the vessel. A buyer should instruct his representatives, agents, or his surveyors, to investigate such details as the buyer desires validated. This vessel or yacht is offered subject to prior sale, price change, or withdrawal without notice.

PHOTOS



Grand Banks 52 Europa- Starboard



"Spirit Catcher"



Saloon sliding doors



Saloon sliding doors and FB stairs



Saloon looking forward



Saloon looking forward to port



Saloon looking aft to starboard



Chelsea clock and barometer



Saloon looking aft



Galley



Galley





Dining area looking aft



Galley with drop down storage



Miele oven and controls for cooktop



Dining area looking forward



Pilothouse helm



Curved stairs running aft to Master



Mater Stateroom centerline queen



Master Stateroom



Master Stateroom lookin forward to port



Master Stateroom- Ensuite head



Master Stateroom- Shower



Companion way looking forward



Vee Berth- Looking aft to starboard





VIP Staterooom #1



VIP Stateroom #2




Guest head



Guest head-Shower



Port side boarding gate



Aft deck



Bow pulpit



Bow pulpit with both anchors



Bow pulpit



Bow



Starboard view



Port side looking aft



Port side deck



Port side deck



port side deck




Port side deck with overhangs



Aft deck



Bow looking aft



Aft deck



Stainless steel hause and cleats



Cockpit shower



Starboard side deck



Flybridge helm station



Cockpit BBQ



Boat deck coming up from cockpit



Flybridge helm with Stidd chair



Flybridge L-shaped settee



Spot light



Flybridge-Refrigerator/freezer



Flybridge-Refrigerator/freezer



Flybridge- looking aft twords tender



Flybridge- looking aft twords tender



Flybridge- Brower Davit



Novarania-Tender



Novarania-Tender



Novarania-Tender



Novarania-Tender




Novarania- Tender



Electrical distribution



Engine room




Engine room




Engine room



Engine room



Engine room







CONTACTS

Andrey Shestakov, leading yacht broker of the sales department of Shestakov Yacht Sales Inc. Shestakov Yacht Sales Inc., the official representative of the Miami/Fort Lauderdale FL headquarters.

Contact details

Email:

Web: shestakovyachtsales.com/en/

andrey@shestakovyachtsales.com

Telephones

USA: +1(954)274-4435

Office hours

Monday - Saturday: 9:00 - 21:00 EDT

Sunday: closed

Address



Harbour Towne Marina, 850 NE 3rd St, STE 213, Dania, FL 33004