

POLLY — ALLOY



Builder: ALLOY **LOA**: 135' 0" (41.15m)

Year Built: 2007 **Beam**: 27' 10" (8.48m)

Model: Motor Yacht Max Draft: 6' 2" (1.88m)

Price: PRICE ON APPLICATION Cruise Speed: 15 Kts. (17 MPH)

Location: United States Max Speed: 18 Kts. (21 MPH)

Our experienced yacht broker, Andrey Shestakov, will help you choose and buy a yacht that best suits your needs Polly — ALLOY from our catalogue. Presently, at Shestakov Yacht Sales Inc., we have a wide variety of yachts available on our sale's list. We also work in close contact with all the big yacht manufacturers from all over the world.

If you would like to buy a yacht **Polly** — **ALLOY** or would like help answering any questions concerning purchasing, selling or chartering a yacht, please call **+1(954)274-4435**

Polly — ALLOY

TABLE OF CONTENTS

TABLE OF CONTENTS	2
SPECIFICATIONS	5
Overview	5
Basic Information	6
Dimensions	6
Speed, Capacities and Weight	6
Accommodations	6
Hull and Deck Information	6
Engine Information	7
DETAILED INFORMATION	8
Salon	8
Galley	8
Master Stateroom/En-Suite Head	8
Guest Staterooms	9
Crew Quarters	9
Aft Deck	9
Upper Deck	9
Engine/Mechanical Equipment	10
Electronics/Audio/Visual Equipment	10
Electrical System	12
Safety Equipment	12
Deck Equipment	12
Tenders and Toys	13
Lazarette	13
Exclusions	13
Exclusions	14
Disclaimer	14
PHOTOS	15

Salon	15
Master Stateroom	15
Aft Deck	15
Foyer	15
Salon	15
Salon	15
Salon	16
Bar	16
Galley	16
Dining Area	17
Dining Area	17
Master Stateroom	17
Master Stateroom	17
Master Head	18
Guest Stateroom	18
Guest Hallway	18
Head	18
Head	19
Stateroom	19
Twin Guest Stateroom	19
Aft Deck	19
Aft Dining	19
Upper Deck	19
Fly Bridge Dining	20
Fly Bridge	20
Pilot House	20
Wheel House	20
Engine Room	20
Profile	21

Engine Room	21
CONTACTS	23
Contact details	23
Telephones	23
Office hours	23
Address	23

Polly — ALLOY Page 5 of 23

SPECIFICATIONS

Overview

NOT OFFERED FOR SALE TO U.S. RESIDENTS WHILE IN U.S. WATERS

The 2007 135' Alloy Motor Yacht, "Polly," is in exceptional condition throughout! "Polly" was originally built for a master yachtsman and the founder of Alloy Yachts, whom after six builds wanted a stylish and modern raised pilothouse. Along came "Polly," an elegant 41 m (135') superyacht that was custom built in 2007 by Alloy Yachts in New Zealand and designed by Dubois Naval Architects. She is built to both Lloyds 100A1 SSC Yacht Mono G6 LMC and MCA LY2 classifications and is up to date with all necessary inspections.

Complementing her metallic silver superstructure are long black glass windows that stretch uninterrupted along the side of the main deck, accentuating her striking blue hull. A stylish head-turner in ports worldwide, "Polly" is embellished with beautifully finished stainless steel louvres that wrap around the forward superstructure.

The layout of the exterior space offers exciting versatility for on deck enjoyment. Entertain guests on the spacious top deck, or on the expansive shaded aft deck; a favorite for guests alfresco dining.

Light and sophisticated, her equally impressive interior was masterfully designed by the highly talented team at Redman Whiteley Dixon. Attention to detail and quality of finish throughout is of the highest standard. "Polly's" clean, contemporary style retains a refined elegance, while her intelligent use of space captures natural light from all sides. Large windows also ensure wonderful views and excellent visibility from the main deck salon. Cream silk carpets provide a soft contrast to the marble surfaces, lacquer and mahogany.

The interior layout affords total privacy and accommodations for up to 11 guests, plus 6 crew. Situated on the main deck with an entry lobby is the beautifully furnished, full-beam owner's suite, complete with his and hers heads. Nothing short of spectacular, the master stateroom includes a walk-in dressing room, a private office, and a comfortable lounge area. Below deck, four spacious en-suite staterooms provide guests with luxurious accommodations.

The well designed engine room is a captain's dream with all systems easily accessible and no space left unused. Powered by twin CAT C30 1550 hp diesel engines, this superyacht is powerful, agile and graceful. With a trans-oceanic range of 4,500 nautical miles and a top speed of 18 knots, "Polly" is well suited for long-range cruising and extended traveling. This yacht is fitted with an advanced stabilization system to create a smoother and more enjoyable cruising experience. Maintained to the highest standards and in first class condition; call today to schedule your showing.

NOTE: Art work shown in the photographs is no longer on board.

Polly — ALLOY Page 6 of 23

Basic Information

Category: Motor Yacht Model Year: 2007

Year Built: 2007 Country: United States

Fly Bridge: Yes Cockpit: Yes

Dimensions

LOA: 135' 0" (41.15m) **LWL**: 117' 3" (35.74m)

Beam: 27' 10" (8.48m) **Max Draft**: 6' 2" (1.88m)

Speed, Capacities and Weight

Cruise Speed: 15 Kts. (17 MPH) Max Speed: 18 Kts. (21 MPH)

Max Speed Range: 4500 Kts. Displacement: 586000 Pounds

Water Capacity: 3368 Gallons Holding Tank: 356 Gallons

Fuel Capacity: 8825 Gallons

Accommodations

Total Cabins: 5 **Captain Cabin:** True

Hull and Deck Information

Hull Material: Aluminum

Polly — ALLOY Page 7 of 23

Engine Information

Engines: 2 Manufacturer: Caterpillar

Model: C30 Engine Type: Inboard

Fuel Type: Diesel

Polly — ALLOY Page 8 of 23

DETAILED INFORMATION

Salon

- The spacious salon is accessible through aft sliding glass doors
- White marble flooring with cream silk carpets in select areas
- A bar with three bar stools is located to port at the main entrance
- The salon features informal seating, including two chairs and a large L-shaped sofa
- A separate formal dining area for eight is located forward to the informal seating area
- To starboard leads to the owner's suite, day head and stairs to the lower deck guest cabins
- To port leads to a hostess area and then either up to the pilothouse or down to the galley

Galley

- Miele appliances
- (2) Gaggenau convection ovens (2008)
- (2) Jura coffee machines
- (2) Ice makers
- Induction hob (2011)
- Stovetop
- (2) Dishwashers
- Microwave
- (2) Custom refrigerators interchangeable (Alloy Yachts)
- (2) Large freezers located under galley sole
- Laundry: (2) washers (2) dryers (Miele 2011)

Master Stateroom/En-Suite Head

- The full-beam owner's suite is situated forward on the main deck
- King-size walk around berth
- Includes an entry lobby
- His and hers marble heads
- Walk-in dressing room
- Private office
- A large lounge area with sofa
- Silk carpet
- Entertainment system
- Mood lighting
- Climate control
- Safe

Polly — ALLOY Page 9 of 23

Guest Staterooms

- Four staterooms are located on the lower deck
- All guest staterooms have en-suite marble heads, silk carpet, entertainment systems, mood lighting, and climate control
- Two staterooms have large queen-size berths
- Two staterooms have twin berths
- An additional pullman bed is provided in one of the twin-bed cabins

Crew Quarters

- Crew accommodations are forward on the lower deck with three cabins, accommodating six
- Double in captain's cabin with en-suite head
- Safe in Captain's cabin
- Three -berth cabin with en-suite head
- Two-berth cabin with en-suite head
- Crew mess
- (2) Miele washer and dryers are located in a laundry room in the crew mess

Aft Deck

- Matching curved stairways from the aft boarding platform lead to the aft deck, providing a dramatic entrance to this magnificent yacht
- Sliding glass doors into the main salon
- Teak laid deck
- Aft deck dining for eight
- Comfortable aft deck sofa with mahogany coffee table
- Retractable electric sunshade
- Large six-burner BBQ on flybridge
- Custom made hardware and stanchions
- Emergency access to engine room to starboard

Upper Deck

- Unique custom designed hardtop accentuating overall sleek look of yacht
- Center aligned bar with (3) bar stools
- (2) Umbrellas
- Symmetrical port and starboard casual seating with chrome and marble cocktail tables
- · Casual dining forward for eight
- Pop up TV that can be viewed in daylight without glare

Polly — ALLOY Page 10 of 23

- Teak laid deck
- (2) Helm chairs, one on each side of captain's bench seat
- Refrigerator
- Wetbar
- (1) Large six-burner barbecue

Engine/Mechanical Equipment

- Zero speed stabilizers installed (Oct 2014)
- (2) CAT C30 diesel engines
- Normal fixed shafts, BT Marine bronze five-bladed propellers
- (2) CAT 51 kW generators- hours: port 7,472 (4/27/15), starboard 7,355 (4/27/15)
- ZF transmissions
- (2) Idromar water makers 1,189 GPD; 200 gallons/hour
- Tank capacities: Lub oil: 116 gal; Dirty lub oil: 116 gal; Grey water: 370 gal; Black water: 370 gal; Hydraulic fluid: 264 gal
- Air conditioning: Reverse cycle chilled water system (2) sets of (4) compressors
- Bow and stern thrusters: (2) Trac II 90HP tunnel thrusters
- Naiad 420 with Multisea II control stabilizers
- Westfalia fuel filters
- Westfalia fuel separator
- Yanmar fire/bilge pump
- DVZ oil/water separator
- Wagner/Summer powered assisted steering system
- Hamann waste treatment plant
- Gear Boxes: 2x ZF 1965 reduction 4:1 ratio
- Fuel consumptions: 80 gal/hour at 15 knots; 175 gal/hour at 18 knots
- Range: 4,500 nautical miles at 12 knots

Electronics/Audio/Visual Equipment

Sirius XM Distribution for AV and Weather System Conception (1) 233-XM-50 XM Satellite Radio Antenna System (3) Audiovox Sirius Connect Home Pro Tuner (1) SR4 Amplified 4-Way Splitter Kit - Satellite Radio Speaker Solution - Front Lounge Area (2) Speaker Craft High Fidelity In-Ceiling Loudspeaker, each (3) Sonance Visual Performance Extreme In-Wall Speakers, per pair (1) JL Audio 7.7-inch (196 mm) Enclosed Tower Coaxial System (1) Cambridge Audio Powered Subwoofer - for all zone solution Crew Mess AV System (2) Samsung 29" Class LED 720p/60Hz HDTV =Crew Area and Captain's Cabin (2) Netgear 8-Port Gigabit Smart Desktop Switch Master Stateroom (1) Samsung Region Free 40-inch 1080p Slim Smart LED HDTV (1) Cambridge Audio Powered Subwoofer 110-240 Volts (1) Apple 16GB iPad Mini Wi-Fi (1) Apple TV (1) Apple Airport Express (1) Yamaha RXA820 Region Free 7-Channel Receiver (1) DirecTV H24 High Definition Receiver for North America (1) DirecTV H24 High

Polly — ALLOY Page 11 of 23

Definition Receiver for Latin America (1) Netgear 8-Port Gigabit PoE Smart Switch with 2 Gigabit Fiber Uplink (1) Audiovox Sirius Connect Home Pro Tuner (1) RTI XP6 Based Central Processor Guest Staterooms (4) Samsung Region Free 32-inch 1080p Slim Smart LED HDTV (4) Apple 16GB iPad Mini Wi-Fi (4) Apple TV (4) Yamaha 5.1 Network AV Receiver 240V (4) DirecTV H24 High Definition Receiver for North America (4) DirecTV H24 High Definition Receiver for Latin America (4) Netgear 8-Port Gigabit PoE Smart Switch with 2 Gigabit Fiber Uplink (4) RTI XP6 Based Central Processor Flybridge Upper Aft AV System (1) Samsung Region Free 46" Class Slim LED 1080p Smart HDTV (1) DirecTV H24 High Definition Receiver for North America (1) DirecTV H24 High Definition Receiver for Latin America (2) Apple AirPort Express Base Station (One unit for Flybridge/Aft Deck and Pilot House) (1) Apple TV (1) Yamaha RXA2020RF Region Free 9-Channel Surround Sound Receiver (1) Netgear 8-Port Gigabit PoE Smart Switch with 2 Gigabit Fiber Uplink (1) RTI XP6 Based Central Processor (3) RTI In-Wall Controller with 3.5" LCD Display (1) Apple 16GB iPad Mini Wi-Fi Main Salon AV System (1) Samsung Region Free 46" Class Slim LED 1080p Smart HDTV (1) Cambridg Audio Powered Subwoofer 110-240 Volts (1) DirecTV H24 High Definition Receiver for North America (1) DirecTV H24 High Definition Receiver for Latin America (2) Apple AirPort Express Base Station (1) Apple TV (1) Yamaha RXA2020RF Region Free 9-Channel Surround Sound Receiver (1) Netgear 8-Port Gigabit PoE Smart Switch with 2 Gigabit Fiber Uplink (1) RTI XP8 Advanced System Controller (3) RTI In-Wall Controller with 3.5" LCD Display (1) Apple 16GB iPad Mini Wi-Fi (6) Western Digital 4TB External Hard Drive Storage File Backup and Storage (1) Apple Mac Mini 2.5GHz 500GB Hard Drive/2.5GHz dual-core Intel Core i5/4GB Ram (1) Apple Wireless Keyboard (1) Apple Magic Trackpad Satellite TV System (1) KVH HD11 TracVision HD11 w/IP Antenna Control Unit without labels on radome (1) KVH TracVision HD11 RF Smart Switch (1) KVH TracVision SWM Expansion Kit - 16 Tuners (2) DirecTV SWM16 Single Wire Multi-Switch With Power Supply (European and Latin America) (2) DirecTV SWM-8 Single Wire Multi-Switch (North America) (2) DirecTV H24 High Definition Receiver for North America (3) DirecTV H24 High Definition Receiver for Latin America (1) RTI AD8 - RTI 8 Source 8 Zone Amped (1) RTI XP3 Integrated Central Processor (3) RTI XP Based Central Processor (2) Yamaha RXS600 Network AV Receive (2) Apple TV 2 Satellite Communications System (1) KVH V11 TracPhone V11; Dualmode C/Ku-band Antenna; rack-mountable CommBox-ACU and Modem (7) Netgear ProSafe Dual Band Wireless-N Access Point (1) Peplink Balance Load-Balancing Multi-WAN Enterprise Router (1) Netgear ProSafe 48-Port Gigabit Smart PoE Switch (1) Peplink Pepwave 4G LTE Mobile Router - AT&T Service (1) Peplink Pepwave 4G LTE Worldwide Router (1) Wilson High-Gain Multi-Band Marine Antenna (1) Wilson North America Tri-Band 4G-C Amplifier Only +70dB (1) Wilson Signal Booster Universal GSM 900/1200 Europe/Asia (1) Wave Wifi Rogue Pro Ultra Small WIFI Access System (6) Netgear 8-Port Gigabit PoE Smart Switch with 2 Gigabit Fiber Uplink (1) Netgear ProSafe Dual Band Wireless-N Access Point for lazarette area **Electronic** Package (1) Yacht Control Wireless Remote Control System for Twin Disk EC300 (2) Furuno TZT14 NavNet TZtouch Multi-Touch 14" Color LCD Display (1) Furuno GP330B 12VDC GPS Receiver w/ data output NMEA 0183/N2K (1) Furuno DRS6A Ultra High Definition Digital 4' Open Array Radar (1) Maretron SSC200 Solid State Compass (1) Furuno BBWX2 Second-Generation Sirius Satellite Weather Receiver for NavNet TZtouch (1) Furuno BBDS1 Network Fish Finder for NavNet 3D and NavNet TZtouch (2) Shakespeare 8900 8' 6dB VHF Antenna (1) Kramer 4x2 HDMI Matrix Switcher located in Pilot House (1) Yacht Controller NAV Computer

Polly — ALLOY Page 12 of 23

System (1) Custom 19" Rack Navigational Computer (1) Nobeltec Trident TimeZero Software interfaces with NavNet (1) CMAP Florida South; Cuba and the Bahamas Charts for Nobeltec Software

Electrical System

- (2) ASEA shore power 400 VAC 3-phase connections
- (2) ASEA power management convertors: Input range 170 to 520 VAC and 180 amps,
 Output range of 230 to 400 VAC and 80 amps, frequency input range of 40 hz to 70 hz
- Batteries: (1) 24 VDC bank for engine start, (1) 24 VDC for generator, (1) 24 VDC bank for domestic use
- Batteries: ASEA convertors
- (4) battery chargers in engine room
- Security system: Alloy Yachts "Sea Touch" plus CCTV
- Monitoring system: Alloy Yachts "Sea Touch"
- Ventilation: Heinen & Hopman
- (6) AV150 underwater lights 16 x 9 Optics Colours LED
- (6) AV150 mounting kit
- (6) Mains voltage AC DMX driver for HD Colours

Safety Equipment

- (1) CO2 fixed system in engine operated remotely on deck
- (1) Autonica Aquamist sprinkler and NOVEC engine room detection system
- Extinguishers throughout the vessel
- (1) Fire blanket in galley
- Fire fighting BA equipment
- (2) Breathing apparatus sets
- Alarms: Laser eyes on all gates
- (3) Deck cameras; (2) remote mast camera (Bosch)

Deck Equipment

- New bottom paint and prob speed (Oct 2014)
- (2) JL Audio removable speakers (bow) on pilothouse
- Pompanette rocket launcher w/8-rod holders
- Bow sun cushions 3 pieces fabricated in Silver Furniture Sunbrella with dri-fast foam
- (2) MaxWell 350 lb HHP type anchors, (1) with 500' of chain, (1) with 400' of galvanized short link chain
- (2) MaxWell VWC 4500 hydraulic windlasses
- (2) MaxWell aft warping capstans

Polly — ALLOY Page 13 of 23

- (1) Foredeck crane (1.5 ton load)
- Alloy Yachts Passerelle
- Marquip side boarding ladders
- Searchlight: sanshin remote control from bridge
- Awning: (1) aft deck electric

Tenders and Toys

2015 A/B 13 VST with 60 Hp Yamaha 4/stroke

Includes: bilge pump, fuel water separator, outboard planning fin, electric start, power tilt, navigation lights, stern light, stainless steel bow grab handles, non skid bow step, stainless steel bow eye, stainless steel d-ring tie downs, stainless steel lifting rings, double rubrail, bow locker with cushion, strap grab handles, hand air pump, patch kit, stainless steel console grab handle, console windscreen, analog fuel gauge, analog tachometer, stainless steel steering wheel, 3/stainless steel pop up cleats. VHF with antenna installed, Custom spectra lifting harness, Garmin 441 S GPS installed with transducer, Custom silver sunbrella cover.

Yamaha FX CRSR SVHO 2014 waverunner

- Tender-launching systems: 1 Alloy Yachts overhead gantry crane, 1 Nautical Structures EZ-1100-3 crane
- o (2) Fat sand cruiser bikes
- Custom Cruiser slide Flag Blue
- o (1) Kneeboard
- o (1) Kayak
- (2) Wakeboards
- o (1) Skis
- (3) Paddle boards
- Table Tennis in Lazarette

Lazarette

- Large lazarette with teak floor
- Lazarette serves as a garage for the main tender and assorted watersport equipment
- Treadmill

Exclusions

 Upon request, a list of exclusions that include the owner's personal belongings will be provided Polly — ALLOY Page 14 of 23

· Christopher Martin artwork in salon and staterooms

Exclusions

Owner's personal belongings.

Disclaimer

The Company offers the details of this vessel or yacht in good faith but cannot guarantee or warrant the accuracy of this information nor warrant the condition of the vessel. A buyer should instruct his representatives, agents, or his surveyors, to investigate such details as the buyer desires validated. This vessel or yacht is offered subject to prior sale, price change, or withdrawal without notice.

Polly — ALLOY Page 15 of 23

PHOTOS

Salon



Master Stateroom



Aft Deck



Foyer



Salon



Salon



Polly — ALLOY Page 16 of 23

Salon



Bar









Galley




Polly — ALLOY Page 17 of 23

Dining Area



Dining Area



Master Stateroom



Master Stateroom



Polly — ALLOY Page 18 of 23

Master Head



Guest Stateroom



Guest Hallway




Head



Polly — ALLOY Page 19 of 23

Head



Stateroom



Twin Guest Stateroom



Aft Deck



Aft Dining



Upper Deck



Polly — ALLOY Page 20 of 23

Fly Bridge Dining



Fly Bridge



Pilot House



Wheel House




Engine Room




Polly — ALLOY Page 21 of 23

Engine Room



Profile











Polly — ALLOY Page 22 of 23







Polly — ALLOY Page 23 of 23

CONTACTS

Andrey Shestakov, leading yacht broker of the sales department of Shestakov Yacht Sales Inc. Shestakov Yacht Sales Inc., the official representative of the Miami/Fort Lauderdale FL headquarters.

Contact details

Email:

Web: shestakovyachtsales.com/en/

andrey@shestakovyachtsales.com

Telephones

USA: +1(954)274-4435

Office hours

Monday - Saturday: 9:00 - 21:00 EDT

Sunday: closed

Address



Harbour Towne Marina, 850 NE 3rd St, STE 213, Dania, FL 33004