

PRESIDENT — PRESIDENT YACHTS



Builder: PRESIDENT YACHTS LOA: 95' 0" (28.96m)

Year Built: 2002 **Beam**: 22' 6" (6.86m)

Model: Motor Yacht **Min Draft**: 7' 0" (2.13m)

Price: PRICE ON APPLICATION Cruise Speed: 16 Kts. (18 MPH)

Location: United States **Max Speed**: 21 Kts. (24 MPH)

Our experienced yacht broker, Andrey Shestakov, will help you choose and buy a yacht that best suits your needs **PRESIDENT — PRESIDENT YACHTS** from **our catalogue**. Presently, at **Shestakov Yacht Sales Inc.**, we have a wide variety of yachts available on **our sale's list**. We also work in close contact with all the big **yacht manufacturers** from all over the world.

If you would like to buy a yacht **PRESIDENT** — **PRESIDENT YACHTS** or would like help answering any questions concerning purchasing, selling or chartering a yacht, please call **+1(954)274-4435**

TABLE OF CONTENTS

TABLE OF CONTENTS	2
SPECIFICATIONS	3
Overview	3
Basic Information	7
Dimensions	7
Speed, Capacities and Weight	7
Accommodations	7
Hull and Deck Information	7
Engine Information	8
PHOTOS	9
CONTACTS	15
Contact details	15
Telephones	15
Office hours	15
Address	15

SPECIFICATIONS

Overview

Main Salon Entered from the aft deck, the main salon is finished in elegantly appointed bird?s eye maple with cherry wood trim. To port is a large U-shaped sofa and ottoman. Opposite to starboard is an entertainment center with a 53? projection television with DSS, DVD, VCR, and surround sound system. Just forward of this is a breakfront used as a service bar, and equipped with a wine cooler. Across from the bar and to port is the dining area with a varnished cherry dining table seating six, separated from the salon by a half height divider. Stairways at the forward starboard corner of the dining area lead up to the pilothouse, and down to the master and guest staterooms. The headliner is off white Ultrasuede, carpeting is white, and window treatments are fabric covered Silhouette blinds. The forward bulkhead in the dining area features a custom etched glass seascape with accent lighting, and lighting above the dining table is Spanish alabaster.

Galley Forward for the dining area is the large, country kitchen style galley with granite countertops and stainless appliances. An island separates the work area from the curved dinette, and provides seating for three, and the oval dinette seats an additional four. A stairway at the forward starboard side of the galley leads down to the VIP guest stateroom. Equipment includes:

- Sub Zero 36" refrigerator
- Fisher dual dishwasher
- Kitchen Aid trash compactor
- Dacor ceramic cook top with recessed exhaust
- Dacor Commercial Air convection oven
- Microwave
- Garbage disposal
- Franke stainless steel sinks

- Remote controlled system for window blinds
- Granite countertops and back splashes
- Granite flooring with stainless inserts
- High back stools
- 17? LCD television
- Full sized Kenmore refrigerator/freezer w/icemaker 2004 (lazarette)
- Full sized Kenmore freezer 2004 (lazarette)
- Franke faucets

Skylounge Access to the inside helm and skylounge is via an inside staircase from the dining area, or an outside staircase from the aft deck. The helm is equipped with three Stidd adjustable helm seats. The skylounge has a large L-shaped leather couch, ottoman, and two matching chairs, and an entertainment center featuring a 53? television with DSS receiver and VCR. Sliding doors lead out to the aft deck with its six person Jacuzzi with underwater lighting, chemical free ozone water sterilizer, super hydro jet pack, and water back and foot massagers. There is a 20? Sony television mounted on a hi-lo base, viewable from the Jacuzzi, and a built-in sun pad with storage below. The 2,500 lb. Marquipt dinghy davit and chocks for the 19? Novurania storage are all the way aft. A stairway leads up to the flybridge, and stainless rails enclose the

aft boat deck.

Inside Helm

- (3) Stidd High Back Power Admiral Series Captain Chairs
- Furuno RD30 Depth, Speed, Temp (2003)
- Simrad RA 713 CA 15" Color Radar
- Northstar 961 XDL With Loop
- Icom VHF 127 With 60 Watt Hailer
- Simrad Autopilot With Hand Remote And Rudder Angle Indicators
- Computank Tank Monitoring System
- CAT Vision Control Screen
- TRAC Digital Stabilizer System Control Panel
- Chain Meter And Counter
- Sanshin HR 1012 Spot Light Control
- Seatel Antenna Controls
- HP Officejet 6110 Multifunction Copy, Scan, Fax
- Panasonic Hybrid Phone System Nera SAT Phone Land Line Cell Phone Interface
- TVs Modulated To View Salon DSS Receiver, Pilothouse DSS Receiver, Salon VCR, Salon DVD
- Northstar 961 Engine Room Camera
- Northstar Aft Deck Camera
- Color Monitors For Engine Room And Aft Deck
- Power Blinds On Forward Windows
- Storage Space Under Helm And All Along Port, Aft And Starboard

Flybridge The Bimini covered outside helm on the flybridge is equipped with a double helm seat, and full electronics and controls with storage beneath. A stainless gas grill is built into the 10? high radar mast, which also houses a refrigerator with icemaker, and storage underneath. All the way aft is the Elliott 12 person liferaft in a mounted canister (2004). Equipment includes:

- Custom Stidd Admiral Series high back chair seating two
- Datamarine DM600 MFD with speed, depth, and water temperature
- Simrad RA 713 CA 15" color radar
- Northstar 961 XDL w/loop
- Icom VHF w/60 watt hailer
- Furuno FCU 5822 sonar
- Color monitors for engine room & aft deck cameras
- Simrad autopilot w/hand remote & rudder angle indicators
- Chain meter and counter
- Galaxy high gloss white antennas
- Global/Fix Cospa Sarsat GPIRB
- Computerized tank monitoring system

- Separate wing station controls w/throttles & thrusters
- Stainless steel commercial built-In gas grill
- Icemaker
- Refrigerator
- 10' Radar mast

Master Stateroom Down the stairway from the dining area is a foyer for the master stateroom aft, and VIP guest stateroom forward. The full width master features a centerline king bed, walk in closet, and ensuite bath at the aft end of the stateroom. The forward bulkhead houses a 36? entertainment center with television, DVD, VCR, and surround sound. The ensuite bath has a large tile shower with built-in seating, vanity, bidet, granite counters and floors, and a television.

VIP Stateroom Forward of the foyer is a full width guest stateroom with centerline king bed and ensuite bath. There is also a full sized convertible day bed at the aft bulkhead. This stateroom has a hanging locker, marble topped dresser and night stand, mirrored ceiling, and 32? LCD televison with satellite receiver. The ensuite bath has a tiled shower, vanity with granite counters, and granite flooring.

Guest Stateroom Down a stairway from the forward side of the galley is a very private guest stateroom. This features a centerline queen bed, ensuite head, hanging lockers, and entertainment center with 32? television with satellite receiver.

Crew Quarters The crew accommodation has a private entrance from the swim platform, and includes over/under berths, cedar lined hanging locker, 14? flat screen television with satellite receiver, VCR, and DSS, and an ensuite head with tile shower. The lower berth converts to a pull out queen sized bed.

Aft Deck Port and starboard stairs with teak treads and stainless rails lead up from the swim platform up to the comfortable, covered aft deck. Perfect for entertaining and al fresco dining, the padded settee and four Murray Brothers teak chairs easily accommodate eight at the teak table. A stair to port leads up to the skylounge and Jacuzzi, and the U-Line refrigerator with ice maker is housed in a built in compartment. There are also port and starboard boarding gates in the bulwarks, and twin Maxwell 2200 windlasses with capstans. The swim platform is equipped with a fresh water shower, recessed swim ladder, and twin underwater tractor beam lights. The rails across the swim platform are removable, and twin Cable Masters are installed to starboard. There are cable TV and telephone inlets, and dockside water inlets port and starboard.

Foredeck

- (2) Maxwell 4000 anchor windlass
- Digital chain counters on windlasses
- (2) 180 lb. stainless anchors
- Stainless bow shields
- Anchor locker with chain separators, steps, &
- Pressure washer
- Compressed air outlet
- Complete set of storm fenders

lighting

Fresh water spigot

- Storage lockers
- Sun Pad

Electrical

- 110/220 volts AC
- 12/24 volts DC
- (2) Onan 27.5 kW gensets 1450 hours 8/2006 (2004)
- (2) Trace 4000 watt inverters
- (2) Transformers

Mechanical Equipment

- Twin 1,400 HP CAT 3412E diesel engines
- Work Boats Series oversized twin disc transmissions
- Twin disc electronic controls? four stations
- Engine Guard Rails
- Stainless steel underwater exhaust w/bypass
- All Sound Down Insulation With 24" Rubber Trunion Flexible Work Boat Series Shaft Couplers
- American Hydraulic bow thruster
- American Hydraulic stern thruster
- American Bow Trac digital stabilizers
- (2) 100 Gallon Marathon fiberglass water heaters
- Cruise Air dual stage water chiller A/C and heat w/slow start
- Digital gauges on panels
- Digital gauges on electrical panels
- Vacuflow 5 HP commercial vacuum system w/High Tech Accessories
- Work shop w/extra large tool bench
- Glendenning Cable Master starboard
- 100 Gallon Custom Headhunter water treatment system (2004)
- Head Hunter toilets w/Head Hunter Jet Pack pumps
- (3) High Water Pressure wash downs w/soap Injectors
- Village Marine 1200 gpd watermaker (2003)
- (2) 40 gallon water heaters
- Closed Circuit Infrared & waterproof video cameras
- Water filtration system
- Reverse oil change system for engines & gensets
- Sentry 24V amp charger
- Delphin 24V 40 amp charger
- Marquipt 2,500 lb lift
- Zero degree lift
- Separ fuel filters w/cross overs
- Craftsmen 150 PSI air compressor (2003)

• Kidde integrated CO2 fire control system

Basic Information

Category: Motor Yacht Model Year: 2002

Year Built: 2002 Country: United States

Fly Bridge: Yes

Dimensions

LOA: 95' 0" (28.96m) **Beam**: 22' 6" (6.86m)

Min Draft: 7' 0" (2.13m)

Speed, Capacities and Weight

Cruise Speed: 16 Kts. (18 MPH) Max Speed: 21 Kts. (24 MPH)

Water Capacity: 700 Gallons Fuel Capacity: 2500 Gallons

Accommodations

Total Cabins: 4 Crew Cabin: 1

Hull and Deck Information

Hull Material: Fiberglass

Deck Material: Fiberglass

Hull Configuration: Modified Deep Vee Hull Color: White

Hull Finish: Fiberglass


Engine Information


Engines: 2 Manufacturer: Caterpillar


Model: HP: 1400 3412E Engine Type: Inboard


Fuel Type: Diesel


PHOTOS














CONTACTS

Andrey Shestakov, leading yacht broker of the sales department of Shestakov Yacht Sales Inc. Shestakov Yacht Sales Inc., the official representative of the Miami/Fort Lauderdale FL headquarters.

Contact details

Email:

Web: shestakovyachtsales.com/en/

andrey@shestakovyachtsales.com

Telephones

USA: **+1(954)274-4435**

Office hours

Monday - Saturday: 9:00 - 21:00 EDT Sunday: closed

Address



Harbour Towne Marina, 850 NE 3rd St, STE 213, Dania, FL 33004