

# **NANEA** — FAR OCEAN



Builder: FAR OCEAN LOA: 76' 0" (23.16m)

**Year Built**: 1992 **Beam**: 24' 0" (7.32m)

Model: Sport Fisherman Max Draft: 5' 0" (1.52m)

Price: PRICE ON APPLICATION Cruise Speed: 19 Kts. (22 MPH)

**Location**: United States **Max Speed**: 23 Kts. (26 MPH)

Our experienced yacht broker, Andrey Shestakov, will help you choose and buy a yacht that best suits your needs NANEA — FAR OCEAN from our catalogue. Presently, at Shestakov Yacht Sales Inc., we have a wide variety of yachts available on our sale's list. We also work in close contact with all the big yacht manufacturers from all over the world.

If you would like to buy a yacht NANEA — FAR OCEAN or would like help answering any questions concerning purchasing, selling or chartering a yacht, please call +1(954)274-4435

NANEA — FAR OCEAN Page 2 of 18

# **TABLE OF CONTENTS**

TABLE OF CONTENTS	2
SPECIFICATIONS	4
Overview	4
Basic Information	4
Dimensions	4
Speed, Capacities and Weight	4
Accommodations	4
Hull and Deck Information	4
Engine Information	5
DETAILED INFORMATION	6
Introduction	6
General Arrangement	6
Salon & Galley	6
Accommodations	7
Pilothouse	8
Mechanical, Hydraulics, & Air Conditioning	9
Electrical & Plumbing	10
Deck, Cockpit, & Tuna Tower	11
Exclusions	11
Disclaimer	12
PHOTOS	13
NANEA Profile Aft	13
Port Side Deck	13
Bow Looking Aft	13
Tuna Tower Helm	13
Tuna Tower	14
Tuna Tower	14
Tuna Tower	14

Salon to Port	14
Entertainment Center	14
TV Lift & Swivel	14
Remote Rack Mounted Entertainment System	15
Master Stateroom w/Queen Walkaround	15
Master Stateroom LCD TV	15
VIP Stateroom - Twin Side-By-Side	15
Companionway Looking Aft & Port	16
Guest Stateroom	16
Pilothouse	16
Pilothouse Looking Port	16
Pilothouse Settee	16
Portuguese Bridge	16
Portuguese Bridge Looking Forward	17
Hydraulic Outrigger	17
Tuna Tower Looking Forward	17
Fighting Chair	17
Tuna Tower Looking Aft	17
CONTACTS	18
Contact details	18
Telephones	18
Office hours	18
Address	18

NANEA — FAR OCEAN Page 4 of 18

# **SPECIFICATIONS**

### **Overview**

World famous Ocean Eating 24' beam hull! Huge cockpit to fish the tournaments - ANYWHERE!

## **Basic Information**

Category: Sport Fisherman Model Year: 1992

Year Built: 1992 Country: United States

Cockpit: Yes

## **Dimensions**

**LOA**: 76' 0" (23.16m) **Beam**: 24' 0" (7.32m)

Max Draft: 5' 0" (1.52m)

# Speed, Capacities and Weight

Cruise Speed: 19 Kts. (22 MPH) Max Speed: 23 Kts. (26 MPH)

Water Capacity: 500 Gallons Fuel Capacity: 4400 Gallons

## **Accommodations**

Total Cabins: 4 Total Heads: 3

## **Hull and Deck Information**

**Hull Material**: Aluminum

NANEA — FAR OCEAN Page 5 of 18

# **Engine Information**

Engines: 2 Manufacturer: Caterpillar

Model: 3412 Engine Type: Inboard

Fuel Type: Diesel

NANEA — FAR OCEAN Page 6 of 18

# **DETAILED INFORMATION**

## Introduction

World famous Ocean Eating 24' beam hull Huge cockpit to fish the tournaments- ANYWHERE Very comfortable super-wide beam salon with all the amenities Sleeps 8 in 4 stateroom/ 3 head and shower layout Enclosed Pilothouse and full tuna tower Updated equipment 2010 Amazing Striker designed by Pieter Beeldsnijer- Edam, Holland Constructed in South Africa for the heavy seas off CapeTown! "Nanea" was totally refit by Northcoast Yachts in 2010 at which point she received- new Caterpillar 3412's, new designer interior, new Navigation electronics, and new exterior paint.

## **General Arrangement**

This outstanding sportfish is a rare breed today. She is heavily built to out run, out fish and out cruise most other fisherman today. Bring all of your friends, she has room to spare. The enclosed bridge of the boat is very spacious and will accommodate many guests. The boat is rigged for serious tournament fishing with more than 220 square feet of teak cockpit. Enter the nearly 24 foot beam cockpit you are greeted with , a fighting chair and plenty of room to take care of any fishing business. Up a few steps to the salon level you have vertical rod storage lockers and an on deck head and an automatic sliding door to the salon.

Entering the vessel through the main salon door, the starboard side has a leather chair and L-shaped couch and entertainment center. To the port are the stars to the enclosed bridge and forward is the galley with island workspace with sink and refrigeration. Going forward down the companionway to starboard is a guest stateroom with twin berths and ensuite head. To port is the master with queen walk around berth and ensuite head, Continuing forward to port is a common area with linen locker and washer/dryer in a dedicated locker. Forward to both port and starboard are two additional guest staterooms with over/under berths that share the jack & jill head forward.

The enclosed pilothouse has great visibility, navigation electronics and seating for entertaining guests. Aft through the pilothouse door is access to a full walk around Portuguese deck, engine controls looking aft and access to the tuna tower.

## Salon & Galley

Walking into the salon through the automatic sliding door you are met with a bright interior, rich wood tones of the custom cabinetry and the feel of a "great room". The salon to starboard has comfortable leather seating, a bar, and entertainment center. The galley is open to the salon and has beautiful granite countertops with a compliment of high end stainless steel Sub Zero and Wolf appliances.

NANEA — FAR OCEAN Page 7 of 18

#### Galley

- Granitetops on allcounters
- Wolf- CT30E- Cooktop
- Wolf-Range vent
- Wolf-SO30-Wall oven
- Wolf- MW24- Microwave
- (2) Sub Zero 700 BR- Two drawer refrigerators
- · Large kitchen island

- Sub Zero- 700FR Freezer
- Sub Zero- High capacity ice maker.
- · Deepstainless steel double sink
- Emerson- Garbage disposal
- Sub Zero- 315W- Wine cooler
- Halogen task lighting

#### Salon:

- African mohoganyflooring throughout
- Leather L-Shape settee
- Leather chair
- Bar w/ granite top
- Wine cooler
- Coffee table
- TORMAX-Automatic sliding door
- Entertainment Center- remote located w/ overhead speakers throughout vessel. -Samsung DVD -Dish Network Sat TV -Crestron Stereo -DVR
- Crestron- Entertainment Management system
- Panasonic LCD TV
- Remote LCD TV lift and pivot

## **Accommodations**

#### **Master Stateroom**

Down three stairs forward and to port is a large Master stateroom with ensuite head. The island queen berth is athwartships and has a luxurious feel nested in the custom cabinetry. The ensuite head is forward tiled in travertine and has high end fixtures.

- King size berth
- Storage underneath & drawers
- 2 large cedar lined lockers
- Built in storage with drawers
- Locker with shelves & drawers
- Private head with lots of storage
- large full shower
- Indirect lighting
- Direct lighting

NANEA — FAR OCEAN Page 8 of 18

- Television/sat & cable
- Digital control a/c

#### **Ensuite Head:**

- Headhunter Toilet
- Travertine tile floorand shower
- Frameless shower door
- Granite countertops
- large well lighted vanity with mirror
- Kohler brushed SS bathroom fixtures and sink.

**VIP Stateroom:** The VIP stateroom is opposite the Master and has side by side single berths and an ensuite head.

#### Stateroom:

- Side by side largeberths
- Reading lights
- Air conditioning
- Storage drawers under berths
- Cedar lined hanging locker
- Direct lighting/indirect lighting

#### Head:

- Headhunter Toilet
- Travertine tile floor/shower
- Frameless shower door
- Kohler brushed SS bathroom fixtures and sink.

#### **Guest Staterooms:**

Just before entering the guest staterooms, there is a common area that has laundry facilities tastefully hidden in custom cabinets. The guest staterooms are mirror images of one another and have over/under berths for a total of 4 guest berths. The two staterooms have their own separate entrance to the Jack and Jill head located foreword.

#### Staterooms:

- Over/under-largeberths
- Reading lights
- Air conditioning
- Storage drawers under berths
- Cedar lined hanging locker
- Direct lighting/indirect lighting

### Jack & Jill head

- Headhunter Toilet
- Travertine tile
- Frameless shower door
- Kohler brushed SS bathroom fixtures and sink.

## **Pilothouse**

NANEA — FAR OCEAN Page 9 of 18

#### **Pilothouse**

Up the curved stairwell from the salon is the enclosed pilothouse that even the most demanding of captains will be impressed. Her navigation equipment and layout give you an incredible command of this impressive yacht. Through the aft bulkhead door and you are greeted with large secure deckspace with second control station facing aft so the captain can take care of the big catches. The pilothouse also has full walk around access with protection from the Portuguese bridge.

#### Features:

- ZF Mather Pneumatic engine controls (3- Stations)
- Comar Electrical- Shorepower controls
- Comar Electrical- 24VCD, 12VDC distribution panel
- Comar Electrical- 120/240VAC distribution panel
- Firebox-remote panel w/engine shutdown override
- Air Conditioning & Controls
- KVH- Remote interface panel
- Windlass controls

- Delta "T"- Remote panel
- Watermaker- Remote panel
- Magnum Inverter control
- Generator remote start/stop and instrumentation (Both Gen's)
- Exalto- Winshieldwipers
- Exalto- Wiper control with delay and washer
- Crestron-wireless stereo remote
- Speakers overhead and outside deck
- (2) Stidd-Slimline helm chairs
- L-Shaped settee with table

# Mechanical, Hydraulics, & Air Conditioning

The engineroom of "Nanea" is impressive. The engines, generators, and system design are all put together with incredible precision and attention to detail.

- Port Engine: -Engine Brand: Caterpillar
  -Engine Model: 3412 -Engine HP:
  1350HP -Engine Type: Inboard -Fuel
  Type: Diesel -Engine Hours PPP -
  - Transmission: D/D

- Starboard Engine: -Engine Brand:
   Caterpillar -Engine Model: 3412 -Engine
   HP: 1350HP -Engine Type: Inboard -Fuel
   Type: Diesel -Engine Hours SSS
  - Transmission: D/D
- PortGenerator -Gen. Brand: Northern lights -Generator Output: 25kW -Engine Model: Lugger- L864 -Engine HP: 39.4
- Starboard Generator: -Gen. Brand:
  Northern lights -Generator Output: 25kW -

NANEA — FAR OCEAN Page 10 of 18

@1800 -Fuel Type: Diesel -Engine

Hours 122 -PTO:N/A

Engine Model: Lugger- L864 - Engine HP: 39.4 @ 1800 - Fuel Type: Diesel - Engine

Hours 79 -PTO: Parker

#### **Mechanical systems:**

- · Caterpillar- engine room displays
- Caterpillar- Remote Start/stop
- Marine Exhaust Systems- Engine exhaust muffler & underwater exhaust
- Firesuppression system- (2) Fireboy HFC 227 fixed system withengine shutdown.
- (2)Racor- 75/100MAX Dual Filter/ water separator(Primary)
- Fuel Manifold Feed and Return Welded S/S manifold and valves
- Fuel Transfer System (4-Tanks) --S/S Manifold --Pompen-Utrecht- heavy duty Fuel Transfer pump

- Hynautic hydraulic power steering
- Delta "T" 120VAC
  Engine room ventilation
- S/S shafts- 3" dia.
- NiBrAl propellers-34X49.5"
- PYI shaft seals
- Escape hatch to Salon

## Hydraulics/Pneumatic systems:

Bow Thruster: Hydraulic w/ three control stations Engine/ Transmission controls: ZF Mathers Pneumatic controls Rupp Outriggers: Hydraulically actuated

#### Air-conditioning:

Technicold Chilled Water Air Conditioning & Heating System. Model CW 48 SC (2) 48,000BTU Compressors

# **Electrical & Plumbing**

As impressive as the mechanical systems on "Nanea" are, the electrical and plumping systems also shine. Great care and engineering was put into these systems to make them easy to use, easy to maintain, and as trouble free as possible.

#### **Electrical:**

- Northern Lights 25KW Generators --Optima start battery
- (2) Charles C-Power ISP Boost 50 Shore power Transformers
- Magnum- Inverter Charger

- Comar Electrical distribution panels in Pilothouse and E/R
- · Vimar switches and dimmers
- Halogen lighting throughout

NANEA — FAR OCEAN Page 11 of 18

- Newmar PT-24-60W- Battery Charger
- Newmar 32-12-25 DC-DC converter
- KRILL- Systems monitoring -Electrical -Tankage -Engine
- LED indirect rope lighting
- Underwater lighting
- •

#### **Plumbing:**

- Domestic water system use Pex tubingthroughout
- Headhunter-
- Headhunter- Xcaliber salt water pump
- (1) Grey and (2) Black water holding tanks
- Vanguard- Hot water heater 30 Gallon- 240VAC --Taco Hot water circulation
- Village Water Maker
- PEX water tubing throughout

# Deck, Cockpit, & Tuna Tower

### Cockpit

- Murray- fighting Chair on offset swivel
- Transom door
- Teak decks and caprail
- Fresh and salt water washdown
- Fish boxes
- Fishing rod holders
- · Bait & tackle drawers
- Large vertical rod storage lockers
- On deck head w/ shower

#### **Tuna Tower:**

- Full anodized Tuna Tower --Rupp hydraulic actuated outriggers --Rigid Bimini top with antenna & done mounts
- Full helm --Garmin Chartplotter --Simrad FU35 Jog steering --Simrad RI35 RAI --Bow Thruster control

## **Exclusions**

Owner's personal belongings.

NANEA — FAR OCEAN Page 12 of 18


## **Disclaimer**

The Company offers the details of this vessel or yacht in good faith but cannot guarantee or warrant the accuracy of this information nor warrant the condition of the vessel. A buyer should instruct his representatives, agents, or his surveyors, to investigate such details as the buyer desires validated. This vessel or yacht is offered subject to prior sale, price change, or withdrawal without notice.

NANEA — FAR OCEAN Page 13 of 18

# **PHOTOS**

**NANEA Profile Aft** 



**Port Side Deck** 



**Bow Looking Aft** 



**Tuna Tower Helm** 



NANEA — FAR OCEAN Page 14 of 18

**Tuna Tower** 



**Tuna Tower** 



**Tuna Tower** 



**Salon to Port** 



**Entertainment Center** 



**TV Lift & Swivel** 



NANEA — FAR OCEAN Page 15 of 18

# Remote Rack Mounted Entertainment System



Master Stateroom w/Queen Walkaround



**Master Stateroom LCD TV** 



VIP Stateroom - Twin Side-By-Side



NANEA — FAR OCEAN Page 16 of 18

## **Companionway Looking Aft & Port**



**Guest Stateroom** 




**Pilothouse** 



**Pilothouse Looking Port** 



**Pilothouse Settee** 



**Portuguese Bridge** 



NANEA — FAR OCEAN Page 17 of 18

## Portuguese Bridge Looking Forward



**Hydraulic Outrigger** 




**Fighting Chair** 



**Tuna Tower Looking Forward** 



**Tuna Tower Looking Aft** 



NANEA — FAR OCEAN Page 18 of 18

# **CONTACTS**

Andrey Shestakov, leading yacht broker of the sales department of Shestakov Yacht Sales Inc. Shestakov Yacht Sales Inc., the official representative of the Miami/Fort Lauderdale FL headquarters.

## **Contact details**

Email:

Web: shestakovyachtsales.com/en/

andrey@shestakovyachtsales.com

# **Telephones**

USA: +1(954)274-4435

### Office hours

Monday - Saturday: 9:00 - 21:00 EDT

Sunday: closed

## **Address**



Harbour Towne Marina, 850 NE 3rd St, STE 213, Dania, FL 33004