

# **BELIEVE** — MARQUIS



Builder: MARQUIS

Year Built: 2005

Model: Motor Yacht

Price: PRICE ON APPLICATION

Location: United States

LOA: 65' 0" (19.81m) Beam: 17' 11" (5.46m) Max Draft: 6' 0" (1.83m) Cruise Speed: 24 Kts. (28 MPH) Max Speed: 30 Kts. (35 MPH)

Our experienced yacht broker, Andrey Shestakov, will help you choose and buy a yacht that best suits your needs Believe — MARQUIS from our catalogue. Presently, at Shestakov Yacht Sales Inc., we have a wide variety of yachts available on our sale's list. We also work in close contact with all the big yacht manufacturers from all over the world.

If you would like to buy a yacht Believe — MARQUIS or would like help answering any questions concerning purchasing, selling or chartering a yacht, please call +1(954)274-4435

# TABLE OF CONTENTS

TABLE OF CONTENTS	2
SPECIFICATIONS	7
Overview	7
Basic Information	8
Dimensions	8
Speed, Capacities and Weight	8
Accommodations	8
Hull and Deck Information	9
Engine Information	9
DETAILED INFORMATION	10
Vessel Overview	10
Salon	10
Galley	12
Dinette/Lounge	12
Master Stateroom and Master Heads	12
VIP Stateroom and Head	14
Guest Stateroom and Guest Head	14
Bridge	15
Mechanical	16
Electronics	18
Deck/Misc	18
Disclaimer	20
Exclusions	20
Disclaimer	20
PHOTOS	21
Underway-Bow on	21
Underway-Port Quarter	21
Underway-Port Quarter2	21

Underway-Portside	21
Bow view facing aft	21
Bow view with covers	21
Stern view at dock (2)	22
Stern view at dock	22
Port side deck looking forward	22
Strb side deck looking aft	22
Salon entry door closed	23
Salon entry door open	23
Salon facing forward	23
Salon port side facing aft	23
Salon strb side facing aft	23
Galley and lounge area facing forward	23
Galley and lounge area facing aft	24
Salon storage cabinet	24
Salon stairway	24
Salon ceiling inlay	24
Salon stairs to bridge	25
Galley	25
Galley	25
Dinette/lounge area	25
Dinette/lounge area	26
Dinette/lounge area	26
Alcove	26
Master SR entrance	26
Master SR berth	26
Master SR looking forward	26
Master stateroom TV	27
Washer/dryer	27

Master stateroom with portside head	27
Washer/dryer	27
Master head starboard	28
Master head	28
Master head	28
Master head shower/tub	28
VIP stateroom	29
VIP stateroom	29
Head VIP	29
VIP stateroom	29
Guest SR	30
Guest stateroom TV	30
Guest head	30
Guest head	30
Bridge helm	30
Bridge helm with covers	30
Bridge deck facing aft	31
Bridge deck facing aft	31
Bridge deck facing aft with covers	31
Bridge deck	31
Bridge wetbar	31
Bridge wetbar	31
Bridge steps to cockpit	32
Bridge access to cockpit steps	32
Bridge access to cockpit-closed	32
Aft bridge deck gas grill	32
Aft bridge deck propane grill	33
Aft bridge deck gas grill closed	33
Helm	33

Helm	33
Helm	33
Engine Room	33
Engine room facing forward	34
Strb engine	34
Transmission Port Engine	34
Fuel polishing system	34
Port engine looking aft	34
Strb engine looking aft	34
Engine room looking aft	35
Engine room looking forward	35
Strb engine	35
Engine room looking forward (3)	35
Forward of strb engine	36
Port engine forward bulkhead	36
Transmission	36
Transmission	36
Strb engine	37
Engine room looking forward(2)	37
Cockpit with covers	37
Cockpit	37
Cockpit controls	38
Transom boarding gate and bollard	38
Strb deck looking forward	38
Strb deck looking aft	38
Stern view-night time	39
CONTACTS	40
Contact details	40
Telephones	40

Office hours	40
Address	40

# SPECIFICATIONS

### Overview

#### **PRISTINE 2005 MARQUIS 65 MOTORYACHT**

PRICE REDUCED - \$1,299,000

This is a beautiful, highly customized, original owner 65 ft. Marquis Motoryacht. It has the upgraded MTU 10V2000-1500hp power option with only 650 hrs. and the larger 28kw Kohler generator. The three stateroom layout includes the optional dual masterhead arrangement with "His" and "Her" head compartments. In addition this layout also features the crew cabin option located aft of the engine room. *The entire vessel was painted with Awlgrip in 2011 from the waterline up.* 

The interior was remodeled in 2010/2011 to include custom built sofa, custom built cherry cabinets, new ultra leather furniture and new carpet. The dinette and galley area have a custom granite flooring which matches the granite galley counter tops. The lower helm was removed and replaced by a custom couch and cabinetry for an improved look and increased space.

The customized bridge is enclosed by hardglass and is serviced by two bridge dedicated air conditioning units for maximum comfort. A solid custom see through hinged door separates the bridge deck from the aft bridge deck where a propane gas grill is housed in a custom enclosure.

The vessel has bow and stern thrusters for ease of docking. There is a hydraulic swim platform and the engine room is spotless.

You must come aboard to appreciate the care that has been taken of this vessel since new. The owner uses custom made covers for all exterior cushions, chairs and tables. These covers are *always* used after each trip to provide added protection to these features. The stainless rails and fittings look like new and the Awlgrip paint shines beyond that of any gelcoated boat.

If you are looking for a meticulously maintained and customized one owner motoryacht you need to personally inspect this vessel.

#### PRICE REDUCED - ASKING \$ 1,299,000

# **Basic Information**

Category: Motor Yacht

Model Year: 2005

Country: United States

# Dimensions

**LOA**: 65' 0" (19.81m)

Max Draft: 6' 0" (1.83m)

Vessel Top: 2363

Year Built: 2005

Sub Category: Flybridge

Beam: 17' 11" (5.46m)

Total Berths: 3

Total Heads: 4

Crew Berths: 2

Crew Heads: 1

Clearance: 24' 5" (7.44m)

# Speed, Capacities and Weight

Cruise Speed: 24 Kts. (28 MPH)	Max Speed: 30 Kts. (35 MPH)
Displacement: 94000 Pounds	Water Capacity: 200 Gallons
Holding Tank: 150 Gallons	Fuel Capacity: 1400 Gallons

# Accommodations

Total	Cabins: 3	
-------	-----------	--

Sleeps: 6

Crew Cabin: 1

Crew Sleeps: 2

# Hull and Deck Information

Hull Material: FRP

Deck Material: Fiberglass Sandwich

Hull Configuration: Modified V-Hull

Hull Finish: Stainless Steel

# **Engine Information**

Engines: 2

Manufacturer: MTU

Hull Color: White

Model: 10V2000

Engine Type: Inboard

Fuel Type: Diesel

Andrey Shestakov ShestakovYachtSales.com/en

# **DETAILED INFORMATION**

# **Vessel Overview**

Believe is a highly customized and meticulously maintained 2005, Marquis 65 Motoryacht. It has the **optional upgraded MTU 10V2000-1500hp power package with only 650 hours** for enhanced performance and the optional upgraded 28kw Kohler generator.

The original owner has done extensive customizing to include **complete Awlgrip paint from the waterline up in 2011.** No more chalky or dull gel coat and it shines better than new. Also in **2011 the owner replaced salon furniture with ultra leather and installed new carpet.** The lower helm was removed and there is now a **custom built u-shaped sofa with cherry wood table and custom cherry cabinets.** This dinette/sofa area offers a granite floor and custom indirect lighting. The galley also offers granite flooring, granite counter tops and cherry veneer on the appliances for a finished and integrated appearance.

The bridge helm features a **Stidd helmsea**t **a**nd in 2010 an **additional air conditioning unit was added to the bridge** with a dedicated pump for a total 40k BTU cooling capacity on the bridge. The bridge was enclosed with clear hardglass and there is a custom made **clear plexiglass hinged door** that leads to the aft bridge deck. This eliminates the inconvenience of the typical zippered opening. The aft deck also features a **stainless propane grill in a custom cabinet.** 

Believe also offers the optional "His" and "Hers" Master Stateroom Head arrangement.

The engine room is not only large with excellent access but is spotless. There is a **fuel polishing system** installed on the aft bulkhead. Believe also features the **crew quarters option** located just aft of the engine room.

The owner has custom made covers for all exterior cushions, seats and tables which are used whenever Believe is not underway. The only way to truly appreciate the condition and care that has been given to this yacht since new is to view it in person.

Please see the entire listing for additional custom features and equipment detail.

# Salon

The large salons' primary entrance is through a large sliding door leading from the cockpit into the salon. This door is tinted for privacy and has a separate sliding screen that can be closed if you want to leave the main door open. All of the salon side windows are tinted for privacy and heat reduction and have Roman shades with recessed headrails.

The interior is finished with cherry wood. On the port side is an ultra leather couch with storage beneath and two ultra leather recliner chairs. There is also a cherry wood coffee table located

next to the couch. Located to starboard as you enter are two barrel chairs and a cherry wood cabinet which houses the retractable flatscreen television. The entire salon has light colored thick pile capet which blends beautifully with the cherry wood accents and trim. Even the ceiling carries the light color headliner with cherry wood bussola inlay and has recessed lighting.

Moving forward on the starboard side is the bridge stairway leading from the salon to the bridge. It has circular, polished stainless steel post and step supports with etched glass steps. These have been customized and are lighted for a very impressive and unique look.

Just forward of the stairway is a custom cherry wood storage cabinet with granite counter top and granite floor trim at the base. And located just forward of the cabinet is a heavy duty door with direct access to the starboard side deck. Continuing forward leads to the spiral stairway leading to the lower deck accommodations.

On the port side, just forward of the salon couch is the well equipped galley which is separated from the custom circular dinette/lounge area by a low counter top just forward of the galley.

This entire area except for the custom dinette/lounge is on the same level and is very open and spacious. The large sliding door and side windows allow plenty of light for a very open feel. The forward windshield allows a panoramic view or can be covered with the windshield covers for increased privacy if needed. The entire interior show as new and boasts a full entertainment system with stereo and satellite TV capability.

Additional and notable salon features:

- \* Ultra leather couch with integrated storage- New in 2011
- \* Carpet New 2011
- \* Removable carpet runners for added protection
- \* Plasma flat screen TV electrically raises from cherry wood storage cabinet
- \* Entertainment center which includes stereo, DVD player and satellite radio system
- \* All lighting on dimmer control switches
- \* Stairs leading to flybridge have custom LED lighting for unique lighting effect-UPGRADE

\* Custom cherry wood with marble top storage cabinet located just forward of bridge stairway with marble flooring trim around base - **UPGRADE** 

# Galley

The beautiful well equipped galley is located on the port side and is on the same level as the salon. It has abundant counter space and storage. The counter tops are granite as well as the flooring. There is a two basin stainless steel sink and a recessed coffeemaker. Other galley features include:

\* Refrigerator/Freezer, Jenn-Air full size side by side. Cherry wood veneer front in place of the brushed stainless for an upgraded appearance. - **UPGRADE** 

- \* Microwave/Convection Oven built in. Brushed stainless steel finish Kitchen Aid
- \* Range is electric 3 burner, Ceran top with brushed stainless steel backsplash
- \* Range hood is brushed stainless steel with lights, exhaust fan and outside vent
- \* Dishwasher with cherry wood veneer front Miele G832SC UPGRADE
- \* Trash compactor with chery wood veneer GE Profile UPGRADE
- \* Built in Coffeemaker Cruisinart

# **Dinette/Lounge**

The dinette/lounge area is a custom area located all the way forward on the portside of the main deck. The lower helm station was originally located in this area and the owner had it removed in 2011. A custom built u-shaped sofa was made along with an elegant cherry wood table. Custom cherry wood cabinets were added forward along with a flat screen tv. This area is raised by one step for an excellent view when dining or lounging and has a granite floor. There is also custom indirect lighting in this area. Features include:

- \* Custom U shaped sofa UPGRADE
- \* Custom cherry wood table UPGADE
- \* Custom cherry wood cabinets UPGRADE
- \* Granite flooring UPGRADE
- \* Flat screen TV Toshiba UPGRADE

# **Master Stateroom and Master Heads**

The master stateroom on Believe is *huge*. It is located amidships where the boat is the quietest and is most stable. It is full beam which accounts for it's impressive size. Once you descend the

stairs from the salon to the living deck level the flooring is Italian marble with lighted, stylized black granite *bussola* inset. There is a foyer area directly aft and the alcove has a cherry wood curved back and top with recessed lighting and storage area.

Continuing aft you enter the master stateroom itself which has a California King berth with inner spring mattress which is located along the port side. There is a nightstand located on each side of the bed with plenty of walkaround space. There is ample overhead lighting which is connected to dimmer switches. There are large portholes on each side of the stateroom for breathtaking views when desired or Roman shades for complete privacy.

Along the aft bulkhead are cherry wood cabinets and private entrances to the **His and Her Heads with separate shower and full size tub.** In this optional arrangement there is a complete head with private entrance on the port side and another complete head with private entrance on the starboard side. Located between the two heads is a large shower with a full tub. The clear glass enclosure has an electrically activated "fogging" feature which provides privacy in the shower when desired. Both heads feature a full vanity and full size electric flush toilets. This is the ultimate in cruising convenience for a couple.

Along the starboard side of the master stateroom is a cherry wood cabinet that houses the flatscreen television with storage drawers located underneath. Just forward of that is a small couch for comfortable seating. Moving forward along the starboard side in the master stateroom is a large walk in closet accessed by two solid cherry wood doors. There is a large amount of room for hanging clothes and the **optional washer and dryer** are also located in this closet area. There are additional storage cabinets and still ample room to walk in and move around within the closet area.

This stateroom seems to belong on a much larger vessel and has an exceptional layout with the His and Hers Head layout.

Notable Features or Upgrades:

- \* Optional Dual Master Head Option UPGRADE
- \* Optional Washer and Dryer in walk in closet UPGRADE
- \* California King berth with inner spring mattress
- \* Large portlights with Roman shades for privacy
- \* Flat screen TV in cherry wood cabinet
- \* Sitting couch
- \* Berth nightstands with Italian marble inlay top and cherry wood sea rail
- \* Dresser with drawers for stoage
- \* Stateroom level foyer with alcove

\* Full beam master for maximum space

### **VIP Stateroom and Head**

The VIP stateroom is located all the way forward and features a centerline Queen with inner spring mattress. There are berth nightstands with storage beneath. The headboard is mirrored and there is an overhead hatch. Portlights have Roman shades for privacy and the wardrobe locker is full height and is cedar lined. There is also a built in flat screen television.

The VIP head is located on the starboard side just aft of the stateroom. The private entrance from the stateroom is by a solid cherry wood door. The head features a vanity and a medicine cabinet. There is a sink and full size electric flush toilet. The separate shower stall has an integral bench seat and a detachable shower head for use as a hand shower. There is a portlight with screen.

Notable features or upgrades:

- \* Queen size berth with innerspring mattress
- \* Berth nightstands with storage
- \* Full length hanging locker that is cedar lined
- \* Flat screen TV
- \* Private entry to VIP head
- \* Head has vanity and medicine cabinet
- \* Head has full size electric flush toilet
- \* Separate shower stall

### **Guest Stateroom and Guest Head**

The guest stateroom is located on the port side forward of the master stateroom. The guest head

is conveniently located just forward of the guest stateroom and can be accessed directly from the guest stateroom or from the foyer to serve as a dayhead.

The stateroom has two berths with innerspring mattress and a berth nightstand with sapele prommele wood inlay top and Ultraleather upholstered bolstered sea rail with drawer beneath. There is also a full height cedar lined hanging locker and portlight with Roman shades for privacy. A flat screen TV is mounted in the forward bulkhead and the entire stateroom has dimmable lighting.

The guest head can be accessed directly from the forward end of the stateroom by a solid cherry wood door. The head offers a full vanity with sink, and electric flush full sized toilet and mirrored bulkhead over the vanity. There is a separate shower stall with integral bench seat and detachable shower head. This head can also be accessed directly from the foyer by a separate cherry wood door so it can be used as a day head or a private head for the guest stateroom.

Notable features or upgrades:

- \* Twin berths with innerspring mattress
- \* Berth nightstand
- \* Custom overhead cherry wood cabinets for increased storage UPGRADE
- \* Full height cedar lined hanging locker
- \* Flat screen TV UPGRADE
- \* Guest head can be accessed directly from the stateroom or the foyer
- \* Guest head has separate shower stall

# Bridge

The bridge is very large and not only offers a commanding view for the captain from the helm, but is a perfect area to entertain guests. The bridge can be accessed from the stairway inside the salon or by the wide stairs directly from the cockpit. Both have access hatches that can be closed and secured.

On Believe the bridge was enclosed by clear hardglass in 2010. A very unique feature is the **clear plexiglass door that leads from the main bridge deck to the aft deck.** No need to unzip an access panel here since this is a solid hinged door so access is unencumbered. The entire bridge is air conditioned and a **second air conditioning unit was added for a total of 40k BTU just for the bridge.** This unit runs off a dedicated pump and a back up pump is installed just in case of a problem. A new stereo and speakers were also installed along with

#### a custom cherry wood table and additonal bridge indirect lighting.

The standard bridge helm chair was replaced with a **Stidd helm chair** for maximum comfort for the captain. The helm layout features twin Raymarine color displays for chartplotter, radar and sounder functions. There is autopilot control as well as controls for the **bow and stern thrusters.** Two companion chairs are located to port of the helmsman chair.

Just aft of the companion chairs is a curved wet bar with cabinets beneath. This also houses a dedicated **ice maker**, an **under the counter refrigerator** and an **electric grill** to make entertaining on the bridge easy and convenient. This area is also wired for television so a tv can be placed in the bar area.

Moving aft on the starboard side is a large lounge with the custom cherry wood table and two additional deck chairs for entertaining. On the aft bridge deck is a **stainless propane grill in a custom built cabinet.** 

Notable features or upgrades:

- \* Clear hardglass enclosure installed 2010 UPGRADE
- \* Clear plexiglass custom door leading from main bridge deck to aft deck UPGRADE
- \* Additional air conditioning unit added to bridge for a total of 48k BTU UPGRADE
- \* Standard helm chair replaced with Stidd helm chair UPGRADE
- \* Bridge wired for television with satellite receiver UPGRADE
- \* Refrigerator, ice maker and electric grill installed in wet bar UPGRADE
- \* Stainless steel propane grill in custom cabinet on aft bridge deck UPGRADE
- \* Custom cherry table at lounge UPGRADE

# **Mechanical**

Believe features the **optional MTU 10V2000-1500hp diesels with only 650 hours.** This upgraded power package provides increased performance when desired. The generator is the **optional 28kw Kohler** which is housed in a sound shield located in a separate generator room. Believe is also equipped the **optional 200 gallon auxillary fuel tank** for extended range. The engine room is extremely spacious, meticulously kept and offers stand up head room and excellent engine and systems access. Entry to the large engine room can be via a hatch in the cockpit sole or a walk in water tight door located in the transom.

You really must see the engine room to appreciate the care that has been given this vessel since

new. There is a **fuel polishing system** installed in the engine room as well as **electric fuel priming pumps** to aid when changing out fuel filters, All of the batteries have been updated to **glass mat** and all Mastervolt **battery chargers were replaced in 2012.** There are two cablemasters with handheld remotes.

A set of **spare props** that are tuned for the boat are included with the sale.( the cost of these new props was approx. \$26k) There is also a 24v back up freshwater pump wired and plumbed to back up the 110v pump. Engine room lighting is provided by 18W Xenon overhead lights for a brightly lit engine room space.

Notable features and upgrades:

- \* MTU 10V2000-1500hp with only 650 hours UPGRADE
- \* Kohler 28kW Generator with 1100 hours and sound shield UPGRADE
- \* Auxilliary Fuel Tank, 200 gals. UPGRADE
- \* Algae X fuel polishing system UPGRADE
- \* Electric fuel priming pumps UPGRADE
- \* Glass matt batteries UPGRADE
- \* Mastervolt battery chargers new 2012 UPGRADE
- \* Two Cablemasters
- \* Spare Propellers UPGRADE
- \* Backup 24v freshwater pump UPGRADE
- \* Bow and Stern Thrusters

# Electronics

Believe has a full array of electronics for all navigational and entertainment needs. The vessel is equipped with five Direct TV satellite receivers which provide separate signals for the bridge, the salon and each stateroom individually. In addition there are aft deck cameras and engine room cameras that can be monitored through the the dedicated screen located at the helm. Sirius weather and Direct TV can also be monitored through the chartplotters. A full audio/visual entertainment center is installed in the salon and each stateroom has it's own stereo system.

The bridge also has it's own stereo system. There are two Raymarine E120 display units which display chartplotter information, radar display and bottom sounder images. There is also a Raymarine VHF, Raymarine Auto Pilot and controls for the remote ACR spotlight. Shift and throttle emergency controls are also located at the helm along with the digital engine display gauges.

Notable features and upgrades:

\* Two Raymarine E120 display units, they also display cockpit and engine room cameras, Sirius weather and Direct TV. Displays integrated radar and bottom sounder functions.

- \* Raymarine autopilot with remote ST8001
- \* Raymarine VHF Ray240
- \* Raymarine TriData ST60
- \* Stereo Clarion
- \* Digital engine displays (2)
- \* Dedicated display screen for onboard cameras
- \* Sea Key locator system installed (requires subscription service)
- \* 32 inch removable flat screen TV for bridge

# Deck/Misc

The 114 sq. ft. cockpit is entered from the hydraulic swim platform via one of two stainless transom gates located port and starboard. There are storage compartments just below the large stainless bollards and fairleads located port and starboard with a freshwater shower. In the forward starboard corner of the cockpit are cockpit engine and thruster controls for ease of

docking. The engine room access hatch is located in the cockpit sole and is guttered and watertight with gas shocks for easy operation.

A large seating lounge runs across the transom with a cherry wood table and three free standing deck chairs. Overhead recessed lighting provides the illumination for evening cocktails and the bridge stairway has 10 inch risers, stainless steel handrails, diamond non-skid pattern and courtesy lighting for direct safe access to the bridge.

Both port and starboard side decks are directly accessable from the cockpit and they are wide and well protected by high bulkwarks. Courtesy lights along the deck make night transit secure and the large 1.25" diameter bow rails forward add to on deck security.

The foredeck has a polished stainless steel anchor plate with a recessed stainless anchor channel. The fore deck locker contains the electric windless and bollard style anchor cleat. Two additional in deck lockers provide additional storage for line and fenders and they are self draining. Another locker in the superstructure forepeak houses freshwater washdown, shorepower connectors and two lockers in the superstructure gull wing doors provide additional on deck storage.

A double sunpad is secured to the bow for sunbathing or just relaxing.

There are two Marquipt boarding ladders that are included with the sale of Believe to allow for easy boarding in a variety of docking situations.

Notable features and upgrades:

- \* Electric anchor windless- Maxwell 4000
- \* Hydraulic swim platform
- \* Cockpit engine and thruster controls UPGRADE
- \* Stainless steel boarding gates port and starboard on transom
- \* Sunpad cushion on bow
- \* Removable windshield covers
- \* Anchor light mast hinged providing additional 18" clearance- UPGRADE
- \* Two Marquipt boarding ladders included UPGRADE
- \* Two spare 50 amp shorepower cords

# Disclaimer

The Company offers the details of this vessel in good faith but cannot guarantee or warrant the accuracy of this information nor warrant the condition of the vessel. A buyer should instruct his agents, or his surveyors, to investigate such details as the buyer desires validated. This vessel is offered subject to prior sale, price change, or withdrawal without notice.

# **Exclusions**

Owner's personal belongings.

# Disclaimer

The Company offers the details of this vessel or yacht in good faith but cannot guarantee or warrant the accuracy of this information nor warrant the condition of the vessel. A buyer should instruct his representatives, agents, or his surveyors, to investigate such details as the buyer desires validated. This vessel or yacht is offered subject to prior sale, price change, or withdrawal without notice.

# PHOTOS

Underway-Bow on



**Underway-Port Quarter** 



**Underway-Port Quarter2** 

**Underway-Portside** 





Bow view facing aft



Bow view with covers



### Stern view at dock (2)



Stern view at dock



Port side deck looking forward



Strb side deck looking aft



Salon entry door closed



Salon facing forward

Salon entry door open



Salon port side facing aft





Salon strb side facing aft



Galley and lounge area facing forward



Galley and lounge area facing aft



Salon stairway



Salon storage cabinet



Salon ceiling inlay



# Salon stairs to bridge



Galley



Galley



### Dinette/lounge area



### Dinette/lounge area



#### Alcove



Master SR berth



Dinette/lounge area



**Master SR entrance** 



Master SR looking forward



#### Master stateroom TV



### Washer/dryer



#### Master stateroom with portside head



#### Washer/dryer



#### Master head starboard



Master head



#### Master head



#### Master head shower/tub



#### **VIP stateroom**



#### **VIP stateroom**



#### Head VIP

**VIP** stateroom





Believe — MARQUIS

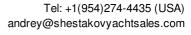
**Guest SR** 





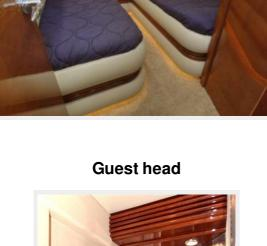
**Guest head** 

Bridge helm with covers











Bridge deck facing aft



Bridge deck facing aft with covers

Bridge deck

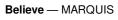


Bridge wetbar

Bridge wetbar







### Bridge steps to cockpit



#### Bridge access to cockpit-closed



Bridge access to cockpit steps



Aft bridge deck gas grill



Aft bridge deck propane grill



Aft bridge deck gas grill closed



Helm



Helm



Helm



**Engine Room** 

# Engine room facing forward

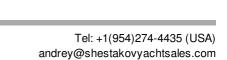






#### **Transmission Port Engine**








Port engine looking aft



Fuel polishing system



Engine room looking aft

Engine room looking forward



Strb engine







Forward of strb engine



Port engine forward bulkhead



Transmission



Transmission



Strb engine



Engine room looking forward(2)



Cockpit with covers



Cockpit



### **Cockpit controls**



### Strb deck looking forward




Transom boarding gate and bollard



Strb deck looking aft



# Stern view-night time



#### Page 40 of 40

# CONTACTS

Andrey Shestakov, leading yacht broker of the sales department of Shestakov Yacht Sales Inc. Shestakov Yacht Sales Inc., the official representative of the Miami/Fort Lauderdale FL headquarters.

# **Contact details**

Email: andrey@shestakovyachtsales.com

Web: shestakovyachtsales.com/en/

# **Telephones**

USA: +1(954)274-4435

# **Office hours**

Monday - Saturday: 9:00 - 21:00 EDT

Sunday: closed

# Address



Harbour Towne Marina, 850 NE 3rd St, STE 213, Dania, FL 33004