

LADY II — HINCKLEY



Builder: <u>HINCKLEY</u>

Year Built: 2003

Model: Cruiser

Price: PRICE ON APPLICATION

Location: United States

LOA: 40' 0" (12.19m) Beam: 12' 5" (3.78m) Max Draft: 2' 3" (0.69m)

Our experienced yacht broker, Andrey Shestakov, will help you choose and buy a yacht that best suits your needs Lady II — HINCKLEY from our catalogue. Presently, at Shestakov Yacht Sales Inc., we have a wide variety of yachts available on our sale's list. We also work in close contact with all the big yacht manufacturers from all over the world.

If you would like to buy a yacht Lady II — HINCKLEY or would like help answering any questions concerning purchasing, selling or chartering a yacht, please call +1(954)274-4435

TABLE OF CONTENTS

TABLE OF CONTENTS	2
SPECIFICATIONS	4
Basic Information	4
Dimensions	4
Speed, Capacities and Weight	4
Accommodations	4
Hull and Deck Information	4
Engine Information	5
DETAILED INFORMATION	6
Galley	6
Helm	6
Vessel Walkthrough	6
Electronics/Navigation	7
Engineroom	7
Electrical Equipment	7
Deck Equipment/Cockpit	7
Exclusions	8
Recent Service	8
Exclusions	8
Disclaimer	8
PHOTOS	9
Profile on the lift	9
Layout	9
Galley	9
Forward Berth w/filler cushion	9
Head	9
Helm/ Cockpit	9
Electric Table	10

	Cockpit Seating	10
	Helm Seating	10
	Companion Seating	10
	Hinckley Jet Stick	10
	Electronics	10
	Cockpit Ice Maker	11
	Starboard Diesel	11
	Port Diesel	11
	Panda-Fisher Mini 12 Generator	11
	Glendenning Shore Cord Real	12
	Radar Array Antenna	12
	Bow Thruster	12
	Lift Kept	13
	Fold Away anchor w/Windlass and Washdown	13
	Coaming Board Covers	13
	Helm area cover	13
	Profile	13
С	ONTACTS	14
	Contact details	14
	Telephones	14
	Office hours	14
	Address	14

SPECIFICATIONS

Basic Information

Category: Cruiser

Model Year: 2003

Country: United States

Sub Category: Downeast

Year Built: 2003

Vessel Top: Hardtop

Beam: 12' 5" (3.78m)

Dimensions

LOA: 40' 0" (12.19m)

Max Draft: 2' 3" (0.69m)

Speed, Capacities and Weight

Displacement: 26000 Pounds

Water Capacity: 80 Gallons

Holding Tank: 35 Gallons

Fuel Capacity: 350 Gallons

Accommodations

Total Cabins: 1

Total Berths: 1

Total Heads: 1

Hull and Deck Information

Hull Material: Fiberglass

Engine Information

Engines: 2

Model: 6LY2-STP

Fuel Type: Diesel

Manufacturer: Yanmar

Engine Type: Inboard

DETAILED INFORMATION

Galley

The galley is located on the starboard side as you go through the companionway. It features beautiful woodwork and Corian counter tops.

- Sharp microwave in cabinet under the sink
- Deep polished under-mounted stainless steel sink
- Single lever faucet
- Miele two burner stove
- 12V refrigerator/freezer
- Ample storage compartments
- Trash bin in counter

Helm

One of the favorite features of the Talaria is her elegant enclosed Helm area with its beautifully varnished woodwork, UltraLeather Stidd helm and companion seats. Visibility is excellent in all directions. Facing forward the pilothouse has three glass fixed windows, the side windows are opening. The aft area of the pilothouse features two curved settees and an electric varnished table. The Port settee can be extended with a filler piece and cushion.

- Ivory colored interior sun covers for all the pilothouse windows
- Two Stidd White UltraLeather electric helm and a companion seats with footrests, both seats pivot to face aft settees
- Floor storage compartment
- Integrated cup holders
- U-Line Ice Maker
- The pilothouse top has a raised radar mount, remote spot, a mast and KVH Dome
- Fixed windshields have Exalto adjustable wiper controls
- ACR Remote spotlight
- Manual shut downs for engines
- Manual emergency bucket controls

Vessel Walkthrough

Lady II has comfortable sleeping for two in the forward V-berth, this area also offers ample storage for all your gear. There is a roomy head with a separate shower on the port and a well appointed galley on the starboard. The pilothouse has Stidd helm and companion seats as well as two curved settees with a beautiful varnished table. Hinckley's legendary craftsmanship is seen through out this fine boat. The exceptional joinery work of the varnished wood along with the pleasing exterior lines result in a beautiful boat

Electronics/Navigation

- Raymarine C-90W Chartplotter/GPS
- Raymarine RL80C Radar/Chartplotter
- Raymarine ST 6002 Autopilot
- Standard Horizon GX 2000 VHF w/remote mic
- Raymarine Tri-Data Upgraded to new model
- Danforth Compass
- Samsung TV monitor
- Alpine Stereo w/ Cockpit Speakers
- Bow Thruster

Engineroom

The engine compartment can be accessed through the floor in the pilothouse or through the two electrically operated hatches in the cockpit. The engine room is lined with insulation, providing quiet operation. The boat is powered with twin Yanmar 6LY2-STP 440-hp diesels which are coupled to ZF transmissions and Hamilton 322 jet drives. The boat is controlled with a beautiful teak rimmed stainless steel steering wheel and single lever controls, plus the Hinckley "Jet Stick" control system which is integrated with the bow thruster. This patented Hinckley JetStick control system integrates the forward and aft motion of the boat along with the steering and the bow thruster - this all makes for a very easy boat to control.

Electrical Equipment

- Fisher-Panda Mini 12, 11KW Generator w/Sound Shield 202 HRS April 2015
- Shore power cord 50 amp w/ Glendenning reel system
- Mastervolt Inverter
- Battery Charger
- AC control for Cabin
- AC control for Helm area

Deck Equipment/Cockpit

The anchor locker features an innovative anchor roller that pivots from an on-deck launch

position to a below deck storage position for a clean uncluttered look. The cockpit has two large aft facing seats that raise up electrically for engine access. There is also a removable transom settee with bottom and back cushions.

- Transom door
- Helm Headliner new in Jan 2015
- Swim platform with teak inserts
- 3-step folding swim ladder that stores away
- 4 opening cabin portlights with screens
- Lewmar low profile deck hatches with screens and privacy covers
- A removable teak boarding step and cockpit boarding step that can be used on port or starboard
- Varnished cockpit coaming
- 3 piece drop curtain
- White aft curtain
- Cockpit floor storage
- Additional storage behind aft facing seats and behind the transom seat

Exclusions

Owner's personal items are not included in the sale

Recent Service

Diversified Yacht Service, www.dysinc.com has Performed most maintenance

- Full engine and generator service Jan 2015
- New Helm Headliner Jan 2015

Exclusions

Owner's personal belongings.

Disclaimer

The Company offers the details of this vessel or yacht in good faith but cannot guarantee or warrant the accuracy of this information nor warrant the condition of the vessel. A buyer should instruct his representatives, agents, or his surveyors, to investigate such details as the buyer desires validated. This vessel or yacht is offered subject to prior sale, price change, or withdrawal without notice.

PHOTOS

Profile on the lift



Forward Berth w/filler cushion

Helm/ Cockpit

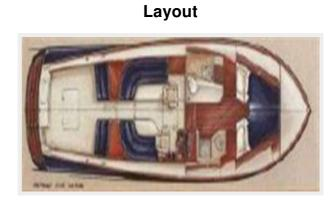
Tel: +1(954)274-4435 (USA)

andrey@shestakovyachtsales.com











Head

Electric Table



Cockpit Seating



Helm Seating



Companion Seating



Hinckley Jet Stick



Electronics



Andrey Shestakov ShestakovYachtSales.com/en

Cockpit Ice Maker



Starboard Diesel



Port Diesel



Panda-Fisher Mini 12 Generator



Glendenning Shore Cord Real







Radar Array Antenna



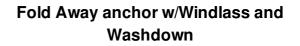
Bow Thruster



Lift Kept



Coaming Board Covers





Helm area cover





Profile



Page 14 of 14

CONTACTS

Andrey Shestakov, leading yacht broker of the sales department of Shestakov Yacht Sales Inc. Shestakov Yacht Sales Inc., the official representative of the Miami/Fort Lauderdale FL headquarters.

Contact details

Email: andrey@shestakovyachtsales.com

Web: shestakovyachtsales.com/en/

Telephones

USA: +1(954)274-4435

Office hours

Monday - Saturday: 9:00 - 21:00 EDT

Sunday: closed

Address



Harbour Towne Marina, 850 NE 3rd St, STE 213, Dania, FL 33004