

# 39FT 1990 SEA RAY 390 EXPRESS CRUISER

# — SEA RAY



Builder: SEA RAY LOA: 39' 0" (11.89m)

**Year Built**: 1990 **Beam**: 13' 11" (4.24m)

Model: Cruiser Max Draft: 2' 4" (0.71m)

Price: PRICE ON APPLICATION Cruise Speed: 18 Kts. (21 MPH)

**Location**: United States **Max Speed**: 27 Kts. (31 MPH)

Our experienced yacht broker, Andrey Shestakov, will help you choose and buy a yacht that best suits your needs 39ft 1990 Sea Ray 390 Express Cruiser — SEA RAY from our catalogue. Presently, at Shestakov Yacht Sales Inc., we have a wide variety of yachts available on our sale's list. We also work in close contact with all the big yacht manufacturers from all over the world.

If you would like to buy a yacht 39ft 1990 Sea Ray 390 Express Cruiser — SEA RAY or would like help answering any questions concerning purchasing, selling or chartering a yacht, please call +1(954)274-4435

# **TABLE OF CONTENTS**

TABLE OF CONTENTS	2
SPECIFICATIONS	4
Basic Information	4
Dimensions	4
Speed, Capacities and Weight	4
Accommodations	4
Hull and Deck Information	4
Engine Information	5
DETAILED INFORMATION	6
Accommodations	6
Additional Information	6
Exclusions	7
Disclaimer	7
PHOTOS	8
Starboard profile - Custom hard top and enclosure	8
Full aft enclosed cockpit with windows	8
Full cockpit protection	8
Custome Hard Top with opening windows	8
Clear side decks with easy access to the bow	9
Clean foredeck with opening hatches	9
Elecctric windlass and caspin	9
Custom Large Hard Top with Sat. Dish	9
Port Upper seating and lower cockpit seating	10
Lower cockpit seating and table	10
Port Guest seating accross from Helm	10
Helm Station all Custom and new	10
Helm Instrumentation	10
Master Stateroom Large Berth	10

	Master to Starboard with TV and mirrored closet	11
	Master to Starboard counter and storage	11
	Head sink and electric toilet	11
	Separate Stall Shower	11
	Guest cabin with closing bulkhead open to salon	12
	Guest cabin with upper bunk that can be lowered to form back for setee	12
	Main Salon L-shaped setee to Port	12
	Salon to Starboard with full Galley	12
	Line Drawing - (Custom Salon Setee is U-shaped and no sink inside the Mastter Stateroom	13
	Salon looking aft to cockpit entrance	13
	Clean Engine room - 1	13
	Well maintained Engine room - 2	13
	Bottom of Engine room (Sea Chest)	13
	Generator in the Engine room	13
	Out of the water with great LP paint and bottom condition	14
С	ONTACTS	15
	Contact details	15
	Telephones	15
	Office hours	15
	Address	15

# **SPECIFICATIONS**

## **Basic Information**

Category: Cruiser Sub Category: Express

Model Year: 1990 Year Built: 1990

**Country**: United States

## **Dimensions**

**LOA**: 39' 0" (11.89m) **Beam**: 13' 11" (4.24m)

Max Draft: 2' 4" (0.71m)

## Speed, Capacities and Weight

Cruise Speed: 18 Kts. (21 MPH) Max Speed: 27 Kts. (31 MPH)

**Displacement**: 16400 Pounds Water Capacity: 100 Gallons

Holding Tank: 40 Gallons Fuel Capacity: 300 Gallons

## **Accommodations**

Total Cabins: 2 Total Berths: 6

Total Heads: 1

## **Hull and Deck Information**

**Hull Material**: Fiberglass

# **Engine Information**

Engines: 2 Manufacturer: Mercruiser

Model: MPI EFI Engine Type: Inboard

Fuel Type: Gas/Petrol

# **DETAILED INFORMATION**

### **Accommodations**

#### Salon

- Expansive salon Completely New counter tops and cabinetry
- Custom Hi-Low table
- Sleeping accommodations for 6 (total)
- Private twin bunk beds (separated by retractable bulkhead)
- · Vacu-flush head with stand up shower
- Plenty of room for storage and supplies

#### Galley

- Two-burner electric stove top
- Doubles stainless steel sink
- Microwave oven
- Coffee maker
- Large upright Norcold refrigerator/freezer
- Large wraparound couch with dining table

#### Master Stateroom

- Large master stateroom forward
- Queen island berth
- Vanity
- Mirrored cabinet
- Hang up cedar closet
- Flat screen TV

## **Additional Information**

- 2 AC units one in the salon and one in the master berth
- Both AC units are controlled with digital thermostat
- Cockpit seats 12 comfortably
- Double wide helm seat
- Double wide passenger seat on port side
- Cockpit is carpeted
- Ice Maker in cockpit
- Handheld shower in cockpit
- Cockpit is fully covered
- Curtain separates front and rear sections of the cockpit

- Highly finished teak is custom covered from port to starboard
- She is fully non-skid coated from the gunnel walkways to the entire bow
- All hatches are custom covered
- 2 large covered fenders on each side
- High beam two phase remote controlled spotlight
- Automatic anchor windlass has foot control on bow
- Windlass and spotlight are both custom covered

#### **Entertainment Center**

- Sony marine stereo receiver
- CD player
- DVD player
- VHS player
- 2 in-ceiling Sony stereo speakers
- · Sony remote control unit at the helm station
- 32" flat screen TV
- 2 PYLE 300W 6x9 inch marine stereo speakers in cockpit

#### **Electronics**

- Upgraded
- New GPS Large screen unit
- autopilot
- · Remote control for stereo system
- All new Batteries 2 starter and 2 deep cycle
- New Pro-Tech smart charger
- 2000 W power inverter provides AC when needed

### **Exclusions**

Owner's personal belongings.

### **Disclaimer**

The Company offers the details of this vessel or yacht in good faith but cannot guarantee or warrant the accuracy of this information nor warrant the condition of the vessel. A buyer should instruct his representatives, agents, or his surveyors, to investigate such details as the buyer desires validated. This vessel or yacht is offered subject to prior sale, price change, or withdrawal without notice.

# **PHOTOS**

# Starboard profile - Custom hard top and enclosure



Full aft enclosed cockpit with windows



**Full cockpit protection** 



**Custome Hard Top with opening windows** 




# Clear side decks with easy access to the bow




Clean foredeck with opening hatches




Elecctric windlass and caspin



**Custom Large Hard Top with Sat. Dish** 



Port Upper seating and lower cockpit seating





Port Guest seating accross from Helm

**Helm Instrumentation** 



Lower cockpit seating and table



**Helm Station all Custom and new** 



**Master Stateroom Large Berth** 



# Master to Starboard with TV and mirrored closet



Master to Starboard counter and storage



Head sink and electric toilet



**Separate Stall Shower** 



# Guest cabin with closing bulkhead open to salon



Guest cabin with upper bunk that can be lowered to form back for setee



Main Salon L-shaped setee to Port




Salon to Starboard with full Galley



## Salon looking aft to cockpit entrance



Line Drawing - (Custom Salon Setee is Ushaped and no sink inside the Mastter Stateroom



Clean Engine room - 1




Well maintained Engine room - 2



**Bottom of Engine room (Sea Chest)** 



Generator in the Engine room



## Out of the water with great LP paint and bottom condition



# **CONTACTS**

Andrey Shestakov, leading yacht broker of the sales department of Shestakov Yacht Sales Inc. Shestakov Yacht Sales Inc., the official representative of the Miami/Fort Lauderdale FL headquarters.

## **Contact details**

Email:

Web: shestakovyachtsales.com/en/

andrey@shestakovyachtsales.com

## **Telephones**

USA: +1(954)274-4435

### Office hours

Monday - Saturday: 9:00 - 21:00 EDT

Sunday: closed

## **Address**



Harbour Towne Marina, 850 NE 3rd St, STE 213, Dania, FL 33004