

STEFFO — WESTPORT



Builder: <u>WESTPORT</u> **LOA**: 130' 0" (39.62m)

Year Built: 2008 **Beam**: 26' 0" (7.92m)

Model: Motor Yacht Max Draft: 6' 6" (1.98m)

Price: PRICE ON APPLICATION Cruise Speed: 20 Kts. (23 MPH)

Location: United States **Max Speed**: 25 Kts. (29 MPH)

Our experienced yacht broker, Andrey Shestakov, will help you choose and buy a yacht that best suits your needs **STEFFO** — **WESTPORT** from **our catalogue**. Presently, at **Shestakov Yacht Sales Inc.**, we have a wide variety of yachts available on **our sale's list**. We also work in close contact with all the big **yacht manufacturers** from all over the world.

If you would like to buy a yacht **STEFFO** — **WESTPORT** or would like help answering any questions concerning purchasing, selling or chartering a yacht, please call **+1(954)274-4435**

STEFFO — WESTPORT Page 2 of 16

TABLE OF CONTENTS

T	ABLE OF CONTENTS	2
S	PECIFICATIONS	4
	Basic Information	4
	Dimensions	4
	Speed, Capacities and Weight	4
	Accommodations	4
	Hull and Deck Information	5
	Engine Information	5
С	ETAILED INFORMATION	6
	Overview	6
	Vessel Walkthrough	6
	Features Summary	6
	Aft Deck	6
	Salon	7
	Dining	7
	Entryway and Day Head	7
	Galley	7
	Pilothouse	7
	Master Stateroom	8
	Master Head	8
	VIP Stateroom Port	8
	VIP Head Port	8
	VIP Stateroom Starboard	9
	VIP Head Starboard	9
	Guest Stateroom Port	9
	Guest Head Port	9
	Guest Stateroom Starboard	9
	Guest Head Starboard	9

	Captain/Crew Quarters	10
	Captains Stateroom	10
	Captains Head	10
	Crew Quarters & Head	10
	Crew Lounge	10
	Storage/Utility/Engineers Quarters	10
	Skylounge	11
	Flybridge	11
	Electrical	11
	Foredeck	11
	Boat Deck	12
	Electronics	12
	Bow & Stern	12
	Exclusions	12
	Disclaimer	12
P	HOTOS	13
C	ONTACTS	16
	Contact details	16
	Telephones	16
	Office hours	16
	Address	16

STEFFO — WESTPORT Page 4 of 16

SPECIFICATIONS

Basic Information

Category: Motor Yacht Model Year: 2008

Year Built: 2008 Refit Year: 2015

Vessel Top: Hardtop Fly Bridge: Yes

Dimensions

LOA: 130' 0" (39.62m) **Beam**: 26' 0" (7.92m)

Max Draft: 6' 6" (1.98m)

Speed, Capacities and Weight

Cruise Speed: 20 Kts. (23 MPH) Max Speed: 25 Kts. (29 MPH)

Gross Tonnage: 298 Pounds Water Capacity: 1620 Gallons

Fuel Capacity: 9900 Gallons Fuel Consumption: 130 Gallons

Accommodations

Total Cabins: 5 **Total Berths**: 7

Sleeps: 10 Crew Sleeps: 7

STEFFO — WESTPORT Page 5 of 16

Hull and Deck Information

Hull Material: Fiberglass Deck Material: Teak

Hull Configuration: Modified V-Hull **Hull Color**: White

Hull Designer: Westport Exterior Designer: Westport/Taylor

Olsen/Jack Sarin

Interior Designer: Robyn Rose

Engine Information

Engines: 2 **Manufacturer**: MTU

Model: 12V4000 Engine Type: Inboard

Fuel Type: Diesel

STEFFO — WESTPORT Page 6 of 16

DETAILED INFORMATION

Overview

"STEFFO" represents an extremely clean 2008 130' Westport that has benefitted from a knowledgeable owner and a very attentive crew. Her interior features a spacious 5 stateroom layout with the sought after Raised panel Mahogany woodwork. Among her many features and upgrades: Hard top Teak decks **NAIAD AT REST Stabilizers NEW 2015** Bow and Stern thrusters Hydraulic passerelle Fly bridge helm station Alfa Laval fuel treatment system Headhunter black water treatment plant system Kaleidescape video system HD TV's Every Room Direct TV Every Room Sirius XM Every Room Air Play Every Room Internet Every Room Click on Link for Virtual

Tour: http://vrtour.virtualsinc.com/company/unbrandeddd/1956

Vessel Walkthrough

"STEFFO" offers five staterooms plus accommodations for six crew. The master stateroom is on deck forward, and offers a very open feeling with en-suite his and her heads and king size bed. There are two mirror image VIP staterooms down the stairs amid ship, one is to port and the other starboard, both offer en-suite head with king berths. The fourth and fifth guest staterooms are twins with en-suite heads. The large aft deck offers a walk-behind bar with large TV to port forward corner of aft deck with surround sound. Going forward from the aft deck, through counter balanced stainless steel sliding doors, you enter the salon which includes luxurious sofas and occasional chairs and cocktail table. The formal dining area forward of the salon and the stairway up to the pilothouse/sun lounge is forward in the starboard walk-thru and a second stairway down to the guest cabins is forward. There is a door to port for direct access between the galley and the dining area. The day head is forward and to starboard and offers a Royal Flush Hydro Vac toilet, stone vanity top and matching marble flooring.

Features Summary

Interior joinery raised panel Mahogany with Burl inlays throughout, done in a satin finish with high gloss features Bow & Stern thrusters Black water treatment plant 25 knot max speed Great fuel efficiency at 1100 RPM, which burn rate is approx. 33 gallons total at 12 knots @33% load 6'6" draft, loaded Hydraulic passerelle ASEA shore power converter Teak decks

Aft Deck

Aft deck bar: 2 Subzero drawers and Hoshizaki ice maker, sink with hot/cold water and

STEFFO — WESTPORT Page **7** of **16**

storage for barware. Built-in settee with cushions and ottoman, 42" HDTV Teak deck, Aft table custom seating for ten (10) people Spiral staircase leading up to boat deck and down to engineers control room (2) Southerland teak lounge chairs with ottoman Custom Teak wood bar with custom teak back stools

Salon

The salon is large, bright, airy and expansive that comes with very good seating and a large console in the starboard aft corner for the 55" HDTV. Some of the features include: Custom upholstered couch Wood cocktail table with glass top (3) Custom chairs End table with lamp Game table with (2) upholstered chairs 55" HDTV DVD player Surround sound Kaleidescape video system Direct TV Sirius XM Air Play Internet Majilite headliner Hunter Douglas blinds and window treatments w/wireless remote

Dining

Custom Mahogany dining table with (10) dining chairs Custom recessed overhead light fixtures Built-in Mahogany buffet/storage cabinet's port and starboard Stereo with volume control Hunter Douglas blinds w/wireless remote

Entryway and Day Head

Double glass door entry Updated Granite entry in foyer Overhead mirror and art niche Day head with marble vanity and flooring Kohler Caxton sink Overhead mirror Headhunter Royal Flush toilet

Galley

The galley is located forward on the main deck. In the forward part of the galley there is a U Shaped seeing area with table. There is a door for direct access to the side deck. Forward is a stairway that leads down to the crew cabins. Custom Stew Pantry with Sink Kohler stainless steel sink Grohe faucet Side by side subzero fridge / freezer (2) New Gaggenau ovens New Viking cooktop (2) Thermadore Warming Drawers New Hoshizaki Ice Maker Insinkerator garbage disposal New Bosch dishwasher Sharp stainless steel microwave Franke hot water dispenser Overhead vent 20" LDC TV Speakers Crestron Wi-Fi two-way control

Pilothouse

The pilothouse is accessed up the stairway forward of the formal dining area, from either bridge wing or from the sun lounge with is aft of this area. The helm is forward

STEFFO — WESTPORT Page 8 of 16

on the centerline with all engine controls, gauges and electronics easy to hand. Visibility is adequate from this station. Aft is a seating area with table. Outboard to port is the desk. 24" Wooden wheel MTU integrated control head DDC/MTU engine instrumentation Majilite bulkheads Majilite headliner Leather covered control console (2) Stidd helm chairs (2) Wing stations 6" Weems and Plath clock/barometer Built in chart drawer Crestron touch panel (2) Chart light Riche Globe Masters compass Speakers New Carpeting Leather settee Mahogany settee table with high gloss and stainless steel grab rail Windshield (mesh sun screen cover) Desk (laptop storage, stool and bookcase above) Black laminate counters

Master Stateroom

The master cabin is forward on the main deck and is full-width. His and hers heads are forward with a large separate shower. King size berth Upholstered Leather Weaved headboard Built-in dresser (2) Nightstand lamps Recessed lighting LED 55" High definition LCD TV Satellite receiver RTI Touch iPad Sirius XM Direct TV Kaledescape Air Play Blue Tooth Surround sound speaker system with powered sub Crestron Wi-Fi 2 way control UPS battery backup Cedar-lined walk-in closet Hunter Douglas blinds w/wireless remote Chair with ottoman Digital safe in walk-in closet Full length mirror on wardrobe door, inside door

Master Head

White Onyx counters Lighted make-up mirror on vanity Headhunter Royal Flush Hydro Vac toilet Shower with Grohe fixtures (2) Kohler vintage sinks Mirrored medicine cabinets Recessed lighting LED Caramel Onyx floor and shower Volume control and speakers from main system

VIP Stateroom Port

This VIP cabin can be accessed down a curved stairway from the formal dining area to the lower foyer. King berth Upholstered headboard Dresser / entertainment center combo Nightstands with two drawer storage Cedar-lined wardrobe Full length mirror on wardrobe door Roman shades Recessed lighting Lamps on nightstands Port lights opening with screens Sirius XM Direct TV Kaledescape Air Play Blue Tooth

VIP Head Port

Headhunter Royal Flush Hydro Vac toilet Fameless tempered glass shower with Grohe fixtures Stone counters Kohler vintage sinks Mirror above vanity Recessed lighting LED Vanity with lighting Port lights with blinds

STEFFO — WESTPORT Page 9 of 16

VIP Stateroom Starboard

This VIP cabin can be accessed down a curved stairway from the formal dining area to the lower foyer. King berth Upholstered headboard Nightstands with two drawer storage Cedar lined wardrobe with full length mirror on door Roman shades Lamps on nightstands Port lights opening with screen Sirius XM Direct TV Kaledescape Air Play Blue Tooth

VIP Head Starboard

Headhunter Royal Flush Hydro Vac toilet Frameless tempered glass shower with Grohe fixtures Stone counters Kohler vintage sinks Mirror above vanity Recessed lighting LED Vanity with lighting Port lights with blinds

Guest Stateroom Port

Twin berths Upholstered headboards Recessed lighting LED Mirrors on bulkhead above headboard 26" High definition LCD TV Sat receiver Speakers Sirius XM Direct TV Kaledescape Air Play Blue Tooth UPS battery backup Cedar lined wardrobe Full length mirror on wardrobe door Fixed Roman shades Port lights opening with screen and privacy cover

Guest Head Port

Headhunter Royal Flush Hydro Vac toilet Frameless shower with tempered glass doors Kohler vintage sinks Marble counter Vanity with lighting Grohe fixtures Mirror above the vanity Recessed lighting LED

Guest Stateroom Starboard

Twin berths Recessed lighting LED Mirrors on bulkhead above headboard Cedar lined wardrobe Full length mirror on wardrobe door Fixed Roman shades Port lights opening with screen and privacy cover Sirius XM Direct TV Kaledescape Air Play Blue Tooth

Guest Head Starboard

Headhunter Royal Flush Hydro Vac toilet Shower with tempered glass doors Marble countertop Vanity with lighting Grohe fixtures Mirror above vanity Recessed lighting LED

STEFFO — WESTPORT Page 10 of 16

Captain/Crew Quarters

This area is accessed from the galley down a stairway to the crews lounge area. There are two cabins forward to port and starboard and an emergency exit from the starboard crew cabin to the chain locker.

Captains Stateroom

Custom full size berth with drawers underneath Dresser Desk with stool Bookcase Cedar lined wardrobe with dressing mirror inside door Duette blinds 20" LCED TV (DVD combo) Satellite receiver Speakers Recessed lighting LED

Captains Head

Headhunter Royal Flush Hydro Vac toilet Shower with Grohe fixtures Kohler sink Medicine cabinet with mirror Recessed lighting LED Solid surface counter

Crew Quarters & Head

Port (2) Custom twin berths Dresser 15" LCD TV (DVD combo) Satellite receiver Handheld remote Recessed lighting LED Cedar lined wardrobe with mirror inside door Duette blinds Starboard (2) Custom twin berths Dresser 15" LCD TV (DVD combo) Satellite receiver Handheld remote Recessed lighting LED Cedar lined wardrobe with mirror inside door Duette blinds Head - Port & Starboard Headhunter Royal Flush Hydro Vac toilet Shower with Grohe fixtures Kohler sink Medicine cabinet with mirror Recessed lighting Solid surface counter

Crew Lounge

23" LDC TV 15" Monitor for CCTV Satellite receiver DVD / CD player Speakers Table with built in seating Upholstered settee Sub-Zero refrigerator / freezer NEW Sharp stainless steel microwave Stainless sink Cabinets and solid surface tops Galley forward LG Stacked Washer and Dryer (NEW)

Storage/Utility/Engineers Quarters

Located aft of engine room 32" LCD TV (DVD combo) Satellite receiver Speakers Handheld remote to control Crestron system Double-side refrigerator / freezer Custom size berth Dresser Wardrobe Head includes vanity, toilet and shower STEFFO — WESTPORT Page 11 of 16

Skylounge

Sofa Cocktail table End table (3) Chairs Ottoman Bar with white Onyx top Sub-Zero refrigerator Hoshizaki ice maker (2) Custom Sub Zero Dual Zone wine cooler Game table with chairs Built in credenza Entertainment center with 55" Samsung LED HDTV DVD / CD player Satellite receiver Sirius XM Direct TV Kaledescape Air Play Blue Tooth Surround sound receiver Surround sound speaker system with 2 powered subs RTI iPad Remote UPS battery backup

Flybridge

The fly bridge is large, perfect for entertaining and the helm forward on the centerline. Featuring a large bar console with refrigerator, icemaker, BBQ plus built-in stools. This area is also well protected by the hardtop. Anchor light Deck lighting Kahlenberg air horn Molded settee with cushions and covers (2) Custom Teak Wood Tables (New) Custom Wood Teak Bar (3) Custom Wood Teak Swivel Bar Stools Sun pad with cushions and covers Wet bar with solid surface top Sink with hot / cold water TV / Phone jacks Hoshazaki icemaker NEW GE refrigerator NEW Alfresco Gas BBQ BBQ stainless steel cover (2) Pairs of speakers RTI iPad Remote

Electrical

InteliSea Model IS-1 Vessel Information and Control VIC System (Upgraded) NAIAD AT REST Stabilizers NEW 2015 Batteries (all AGM type) Defrosters Chart lights Ritchie compass Carlisle Finch Searchlight (13) Bilge switched monitored (19) Heat sensors (18) Smoke alarms Security system Control of A/C supply switching from all available sources Tank levels monitored Fly bridge grill lid closed alarm Battery chargers" (1) Newmar 95amp for the ships system: (1) Newmar 70amp 12V DC ships system; (1) Newmar 40 amp for the main engine starting battery banks (1) Newmar 40amp/12V DC battery charger for the generator staring battery bank (2) 100 amp single phase/three phase shore inlets with Glendinning Cablemaster cord reels at starboard bustle Shore power converters "ASEA" Exterior lighting LED RTI iPad Remote Port Gen 11881 hrs. Strb Gen 11371 Hrs. Complete Overhaul in 2014 both Gens

Foredeck

Accessible via sides or steps down from Portuguese bridge Circular seating with cushions Bow sun lounge with cushions, covers and enclosed storage locker underneath Stereo volume control and speakers from salon AMX Teak decks Ship's bell

STEFFO — WESTPORT Page 12 of 16

Boat Deck

This area is accessed from either the aft deck or from the sun lounge an has good storage fro the dinghy, a table and chairs. 11 Kw Hot tub with heater Built in settee with cushions cover and storage space below Custom Teak Hi-Lo Cocktail Table Chocks for tender AB 14' Tender with lifting bridle (2) Sea Doos GTX 215 Limited (2) F-5 Sea Bobs Nautical structures davit Speakers RTI iPad Remote Air Play Flagstaff (4) Custom Lounge Chairs Teak decks

Electronics

B & G Digital depth sounder AIS Furuno FA 150 Simrad Autopilot system AP50 (3) Elbex hi resolution color/pan/tilt/zoom camera system Tellular GSM cellular phone Furuno FCV-1200 color video depth sounder B & G Gydra system digital instruments Nobeltec Odyssey charter system (2) Furuno Felcom Inmarsat C Inmarsat internet connection Loud hailer Ritchie F600 magnetic ship's compass Furuno Navtex NX-700 (2) Furuno radar KVH Fleet Satcom Sea Tel Satellite TV antenna X M Satellite weather ICOM VHF Radio M602 VSAT System Upgraded Wi-Fi, Cellular throughout the vessel

Bow & Stern

Stern (2) Maxwell VC 3500# 24V DC Capstan Bow Dual Poole style 270 kg polished stainless steel 400' 5/8 chain for one anchor, 300' for the other 5/8 chrome chain stoppers (2) VWC 6000# Maxwell, hydraulic winches anchor chain wash down system

Exclusions


Owner's personal belongings.

Disclaimer


The Company offers the details of this vessel or yacht in good faith but cannot guarantee or warrant the accuracy of this information nor warrant the condition of the vessel. A buyer should instruct his representatives, agents, or his surveyors, to investigate such details as the buyer desires validated. This vessel or yacht is offered subject to prior sale, price change, or withdrawal without notice.

STEFFO — WESTPORT Page 13 of 16


PHOTOS



STEFFO — WESTPORT Page 14 of 16



STEFFO — WESTPORT Page 15 of 16



STEFFO — WESTPORT Page 16 of 16

CONTACTS

Andrey Shestakov, leading yacht broker of the sales department of Shestakov Yacht Sales Inc. Shestakov Yacht Sales Inc., the official representative of the Miami/Fort Lauderdale FL headquarters.

Contact details

Email:

Web: shestakovyachtsales.com/en/

andrey@shestakovyachtsales.com

Telephones

USA: +1(954)274-4435

Office hours

Monday - Saturday: **9:00 - 21:00** EDT Sunday: **closed**

Address



Harbour Towne Marina, 850 NE 3rd St, STE 213, Dania, FL 33004