

## RESOLUTE — SELENE



**Судостроитель:** SELENE

**Год постройки:** 2000

**Модель:** Траулер

**Цена:** ЦЕНА ЯХТЫ ПО ЗАПРОСУ

**Местонахождение:** United States

**Длина общая:** 47' 0" (14.33m)

**Ширина:** 15' 6" (4.72m)

**Мин. осадка:** 5' 0" (1.52m)

**Макс. осадка:** 5' 0" (1.52m)

**Крейс. скорость:** 8 Kts. (9 MPH)

**Макс. скорость:** 10 Kts. (12 MPH)

Купить **RESOLUTE — SELENE** а также выбрать подходящую вам яхту из нашего каталога яхт вам поможет опытный яхтенный брокер Андрей Шестаков. На сегодняшний день компания **Shestakov Yacht Sales Inc.** имеет большое количество яхт в собственном списке продаж, а также тесно сотрудничает со всеми крупными яхтенными производителями по всему миру.

Для того чтобы купить яхту **RESOLUTE — SELENE** а также проконсультироваться по любому вопросу связанному с покупкой, продажей, чартером яхт позвоните по телефону **+7(918)465-66-44**.

# ОГЛАВЛЕНИЕ

ОГЛАВЛЕНИЕ	2
ХАРАКТЕРИСТИКИ	4
Обзор	4
Основная информация	4
Размеры	4
Скорость, вместимость и масса	4
Размещение	5
Корпус и палуба	5
Информация о двигателе	5
ПОДРОБНОЕ ОПИСАНИЕ	6
OVERVIEW	6
ACCOMMODATIONS	6
ELECTRONICS	7
ELECTRICAL SYSTEM	8
ENGINE / MECHANICAL EQUIPMENT	8
HULL and DECK	9
EXCLUSIONS	10
Исключения	10
Отказ от ответственности	10
ФОТОГРАФИИ	11
Aft Stern Quarter	11
Under Way	11
Salon Looking Forward	11
Salon Starboard Side	11
Salon Port Side	11
Salon Looking Aft	11
Master Cabin	12
Master Cabin Starboard	12

---

Master Head	12
Master Cabin Port	12
Guest Cabin	13
Guest Day Head	13
Engine Room Access	13
Galley	13
Pilothouse	14
Pilothouse Helm	14
Covered Side Walkways	14
Pilothouse Berth	14
Flybridge	14
Aft Deck	14
Engine Room	15
Bow View	15
Layout (Upper)	15
Stabilizers	15
Layout (Lower)	16
<b>КОНТАКТЫ</b>	<b>17</b>
Контактная информация	17
Телефоны	17
Время работы	17
Адрес	17

# ХАРАКТЕРИСТИКИ

## Обзор

RESOLUTE is a rare example of the respected Selene 47 Series, offering a full displacement hull form and single protected prop for safe, comfortable and efficient long-range cruising. She is equipped with many nice options, including air, generator, bow thruster and stabilizers. Well worth a look for anyone seeking a reliable, high-quality displacement cruiser.

## Основная информация

<b>Тип судна:</b> Траулер	<b>Подкатегория:</b> Raised Pilothouse
<b>Модельный год:</b> 2000	<b>Год постройки:</b> 2000
<b>Страна:</b> United States	<b>Номер регистрации в береговой охране:</b> 1120395
<b>Верх:</b> Raised Pilothouse	<b>Открытая палуба мостика:</b> Да

## Размеры

<b>Длина общая:</b> 47' 0" (14.33m)	<b>Длина по ватерлинии:</b> 44' 2" (13.46m)
<b>Ширина:</b> 15' 6" (4.72m)	<b>Мин. осадка:</b> 5' 0" (1.52m)
<b>Макс. осадка:</b> 5' 0" (1.52m)	

## Скорость, вместимость и масса

<b>Крейс. скорость:</b> 8 Kts. (9 MPH)	<b>Макс. скорость:</b> 10 Kts. (12 MPH)
<b>Водоизмещение:</b> 44500 Pounds	<b>Вместимость воды:</b> 250 Gallons
<b>Вместимость сточного бака:</b> 40 Gallons	<b>Объем топливного бака:</b> 900 Gallons

## Размещение

---

**Всего кают:** 2

**Всего коек:** 6

**Спальные места:** 7

**Всего ком. состава:** 2

## Корпус и палуба

---

**Материал корпуса:** Fiberglass

**Материал палубы:** Fiberglass

**Комплектация корпуса:** Full  
Displacement

**Цвет корпуса:** Light Gray

**Отделка корпуса:** Stainless Steel

## Информация о двигателе

---

**Двигатели:** 1

**Производитель:** Cummins

**Модель:** 330B

**Тип двигателя:** Inboard

**Тип топлива:** Diesel

---

# ПОДРОБНОЕ ОПИСАНИЕ

---

## OVERVIEW

---

RESOLUTE is a rare example of the respected Selene 47 Series, offering a full displacement hull form and single protected prop for safe, comfortable and efficient long-range cruising. She is equipped with many nice options, including air, generator, bow thruster and stabilizers. Well worth a look for anyone seeking a reliable, high-quality displacement cruiser.

## ACCOMMODATIONS

---

RESOLUTE sleeps four in two private cabins, plus two in the pilothouse and one in the main salon. Interior joiner work is all varnished cherry with satin finish, and solid teak and holly cabin soles with gloss finish. Countertops are varnished cherry with inlays, hull ceilings are varnished cherry, and overheads are white tongue and groove with cherry trim. Leather upholstery throughout the interior.

### MAIN SALON

A watertight door opens into the main salon from the aft deck area. There is an L-shaped settee to port with dining table and bar with bottle and glass storage cabinet. To starboard there are two upholstered cherry chairs, a desk and an entertainment console with two bar stools forward on centerline for sitting at the raised galley counter. A TV cabinet with sliding doors is above the refrigerator. Large opening windows on all sides provide exceptional light and visibility. Emergency access to engine room can be made through cabin sole.

### GALLEY

The galley is conveniently located at the forward end of the main salon for social interaction with those seated and easy access to pilothouse just forward and up a few steps. There are numerous drawers and storage lockers.

Additional features:

- Force 10 3-burner propane stove/oven (2015) with alarm monitor panel
- Norcold 561 upright 12v DC/120v refrigerator with freezer unit
- Microwave oven
- Double stainless steel sinks with single-lever swivel faucet
- Corian countertops
- Exhaust fan
- Raritan icemaker adjacent steps up to pilothouse

### GUEST CABIN

The guest cabin is just a few steps down from the main salon and to port, featuring large upper and lower berths, a hanging locker, drawer, multiple lockers and two opening portholes. The guest/day head is to starboard and features a wash basin, electric toilet, shower stall and two opening portholes.

## MASTER STATEROOM

The master cabin is forward and features a generous V-berth with filler section to create a large double. There are large hanging lockers each side, a vanity/desk with seat to port, and a large bureau to starboard. Four opening portholes and a deck hatch provide great light and ventilation. An en-suite head features an electric toilet, wash basin, bathtub/shower and two opening portholes.

## PILOTHOUSE

Stepping up half a level from the main salon/galley is the pilothouse, with functional helm station offering superb visibility. Instrumentation is built-in, with electrical panels to starboard and chart table with storage to port. There is a raised bench seat with footrest and chart storage aft of the helm position, with cushions for use as occasional berth and a full pilot berth behind. Access to side decks is easy with watertight doors each side, and access to the flybridge via sliding companionway hatch.

## FLYBRIDGE

Large flybridge area features full instrumentation and engine controls. There are twin helm seats and a large boat deck aft with (4) folding chairs, dinghy chocks, and painted aluminum mast/cargo boom with electric lift motor. A hatch with railings and ladder leads down to aft deck for easy access.

# ELECTRONICS

---

### Pilothouse:

- Northstar 957 GPS/Plotter
- Raytheon RL 80 C Radar
- Raytheon ST 7000 Autopilot
- Raytheon Tri-data display
- ICOM M 502 VHF
- Naiad stabilizers

### Flybridge:

- Northstar 6000i GPS/Plotter
- (2) Raytheon ST 60 displays
- ICOM Command Mic

- Horn
- Jabsco remote searchlight

#### Entertainment:

- KVH Trac Vision 4 Sat TV system
- Sony 20" TV in salon
- Alpine stereo with (6) speakers

---

## ELECTRICAL SYSTEM

- 12 volt DC/110 volt AC electrical system
- Westerbeke 12.5 kW diesel generator (1,082 hours) with sound shield
- Dedicated 120 amp/hr starting battery
- Heavy-duty 200 amp/hour engine start battery
- (2) 200 amp/hour house batteries (new 2015)
- Pro Mariner multistage 3-bank automatic battery charger (2013)
- Magnum 2,500 watt inverter (2011)
- Electric panels in 12v DC and 120v AC, flush-mounted in pilothouse with independent electric bilge pump auto/manual switching
- Reverse polarity indicator light and circuit breakers with back lighting and battery bank indicator meter in pilothouse
- 120v or 240v AC electrical outlets to saloon, pilothouse, galley area, master cabin, guest cabin and each head
- 50-amp Shore power supply with 50' cord and inlets at bow and stern
- TV/phone inlet
- Newmar GI series integrated galvanic isolator
- Copper bonding strap with ground cable attachment for each thru-hull fitting
- Overhead and brass reading lights throughout

---

## ENGINE / MECHANICAL EQUIPMENT

- Cummins 330B 315 hp diesel, 1,515 hours
- GRP drip pan under main engine
- Stainless steel propeller shaft and 4-blade propeller
- Hydraulic steering system
- Morse engine throttle and gear box control at each helm station
- Fuel management system including bypass valves and fuel filters
- Aluminum fuel tanks with hand hole clean-out ports and sight gauges
- Stainless steel water tank with clean-out port, shut-off valve and sight gauge
- Watertight engine room access door with viewing window
- Emergency tiller
- Sidepower 10 hp bow thruster, 12v DC

- (4) 12v, 2,000 gph Electric bilge pumps
- Manual bilge pump
- Seacocks on all thru-hull fittings with double hose clamps
- Raritan 20-gallon dual heating hot water heater
- 12v Electric pressurized freshwater pump
- Salt water foredeck deck wash
- (3) Wiper units with fresh water washdown system
- Raritan icemaker
- Splendide washer/dryer combo
- Cruiseair reverse-cycle air conditioning throughout
- (2) Blower/extraction fan units in engine room
- (2) Jabsco 12v electric macerator head units with household-sized bowls
- (2) Exhaust fans in heads
- 40-Gallon holding tank with Y-valve and built-in macerator pump under forward sole
- Deck discharge outlet for holding tank

## HULL and DECK

---

The displacement hull features a full length keel with protected prop on centerline. Solid FRP hull construction with vinylester resin on exterior skins and molded rub rail with heavy-duty stainless striker. Decks are FRP with balsa core. Hull is light gray with dark blue boot stripe and green bottom. Deck house is off-white with light grey non-skid pattern.

The Portuguese bridge provides useful storage and protection, along with twin forepeak lockers for storage of separate anchor rodes. There are covered walkways aft from the pilothouse along both sides leading to a roomy covered aft deck space with lazarette storage space under. There are boarding doors on each side, as well as a door leading down to the swim platform aft.

Other features:

- Muir 12 volt electric windlass
- Bow assembly with twin anchor rollers
- 65 lb CQR with 250' all chain rode
- 45 lb CQR with nylon rode
- Stainless steel bow and stern flagstaffs
- (8) 12" Stainless steel cleats
- Swim platform of molded FRP, folds up against transom
- Stainless steel deck rails/stanchions
- Varnished teak cap rails and name boards
- Flybridge bimini
- Transom shower with hot and cold fresh water
- Mercury inflatable dinghy (2013)

- (2) EPIRB's
- (12) Life jackets
- Fenders
- Docklines
- (4) Deck chairs

---

## EXCLUSIONS

---

The owner's personal effects are excluded from the sale.

---

## Исключения

---

При продаже яхты исключаются личные вещи владельца.

---

## Отказ от ответственности

---

Компания предоставляет описание судна или яхты добросовестно, но не может гарантировать точность этой информации, а также не ручается за техническое состояние. Покупатель должен проинструктировать своих агентов или оценщиков исследовать представленную информацию более подробно, по собственному желанию. Продажа судна или яхты, изменение цены или снятие с продажи будет происходить без предварительного уведомления.

# ФОТОГРАФИИ


**Under Way**



**Aft Stern Quarter**



**Salon Looking Forward**



**Salon Starboard Side**



**Salon Port Side**



**Salon Looking Aft**



**Master Cabin**



**Master Cabin Starboard**



**Master Head**



**Master Cabin Port**



**Guest Cabin**



**Guest Day Head**



**Engine Room Access**



**Galley**



**Pilothouse**



**Pilothouse Helm**



**Pilothouse Berth**



**Covered Side Walkways**



**Aft Deck**



**Flybridge**




**Engine Room**



**Bow View**



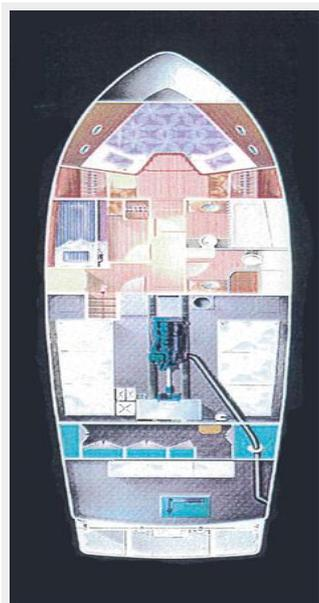
**Layout (Upper)**



**Stabilizers**



## Layout (Lower)



# КОНТАКТЫ

---

Андрей Шестаков (Andrey Shestakov) – ведущий яхтенный брокер отдела продаж яхт и судов компании Shestakov Yacht Sales Inc. Официальный представитель Shestakov Yacht Sales Inc. для русскоговорящих клиентов в центральном офисе компании в Майами/Форт Лодердейл/Флорида/США.

## Контактная информация

---

Email: [andrey@shestakovyachtsales.com](mailto:andrey@shestakovyachtsales.com)

Web: [shestakovyachtsales.com](http://shestakovyachtsales.com)

## Телефоны

---

Краснодарский край: **+7(918)465-66-44**

США, Майами, Флорида: **+1(954)274-4435**

## Время работы

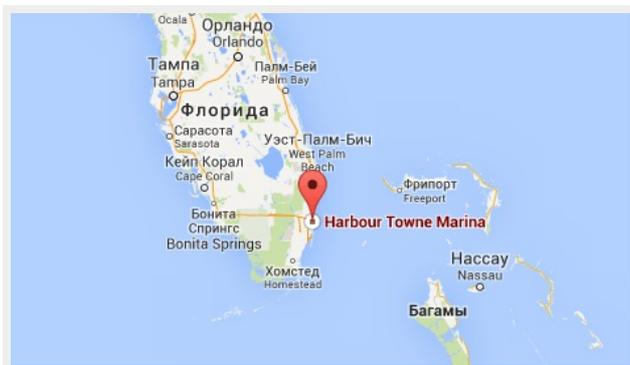
---

Понедельник – Суббота: **9:00 - 21:00**  
EDT

Воскресенье: **Закрето**

## Адрес

---



Harbour Towne Marina, 850 NE 3rd St,  
STE 213, Dania, FL 33004