

# **DOLCE LUNA** — AZIMUT



**Builder**: <u>AZIMUT</u> **LOA**: 39' 0" (11.89m)

**Year Built**: 2000 **Beam**: 13' 3" (4.04m)

Model: Motor Yacht Min Draft: 3' 6" (1.07m)

Price: PRICE ON APPLICATION Max Draft: 3' 6" (1.07m)

**Location**: United States **Max Speed**: 30 Kts. (35 MPH)

Our experienced yacht broker, Andrey Shestakov, will help you choose and buy a yacht that best suits your needs **DOLCE LUNA** — **AZIMUT** from **our catalogue**. Presently, at **Shestakov Yacht Sales Inc.**, we have a wide variety of yachts available on **our sale's list**. We also work in close contact with all the big **yacht manufacturers** from all over the world.

If you would like to buy a yacht **DOLCE LUNA** — **AZIMUT** or would like help answering any questions concerning purchasing, selling or chartering a yacht, please call **+1(954)274-4435** 

**DOLCE LUNA** — AZIMUT Page **2** of **29** 

# **TABLE OF CONTENTS**

TABLE OF CONTENTS	2
SPECIFICATIONS	6
Overview	6
Basic Information	6
Dimensions	6
Speed, Capacities and Weight	6
Accommodations	7
Hull and Deck Information	7
Engine Information	7
DETAILED INFORMATION	8
Manufacturer Provided Description	8
Salon	8
Lower Helm Station	8
Galley	9
Master Stateroom	9
Ensuite Master Head & Shower	9
Guest Stateroom	9
Guest/Day Head	10
Flybridge	10
Cockpit/Aft Deck	10
Engine & Mechanical Systems	11
Electrical	11
Deck Equipment	11
Disclaimer-Engine Hours	12
Exclusions	12
Disclaimer	12
PHOTOS	13
Salon & Lower Helm	13

Lower Helm	13
Galley to port	13
Cockpit to starboard	13
Manufacturer provided image-floor plan	13
Flybridge Seating	13
Stern Profile	14
Manufacturer provided image-floor plan	14
Cockpit to starboard	14
Ice Maker in Cockpit	14
Starboard Side Deck	15
Port Side Deck	15
Molded Stairs to Flybridge	15
Forward Deck Profile from Flybridge	15
Aft Blybridge	16
Flybridge Instrument Panel	16
Anchor Control in Flybridge	16
Bowthrust Control & VHF - Flybridge	16
Flybridge Helm	16
Flybridge Helm	16
Starboard Seating in Flybridge	17
Forward Deck Sunpad	17
All Chain Rode in Anchor Locker	17
Windlass and Anchor Locker	17
Forward Deck Profile	18
Foredeck Sunpad	18
Flybridge Bimini	18
Aft Cockpit	18
Shore Power Connection	19
Aft Cockpit Portside	19

Cockpit Shower	19
Flybridge Raymarine Radar/GPS	19
Autohelm Bi-data & Raytheon Autopilot - FB	20
Lower Helm Raymarine Radar	20
Lower Helm Bow Thruster & Autopilot	20
Lower Helm Trim Tab Read-out	20
Lower Helm Throttles	20
Lower Helm Trim Tab Controls & VHF	20
Galley down to port	21
Two-Burner 110v Stove	21
Refrigerator / Freezer	21
Microwave under Stovetop	21
Salon Settee to starboard	21
Lower Helm Station	21
Lower Helm Switch Panel	22
AC/DC Panel at Lower Helm	22
Cabin to aft starboard	22
Cabin to aft port	22
Passageway to Staterooms - forward	23
Guest Stateroom - twin berths	23
Guest / Day Head	23
Master Stateroom Island Berth	23
MSR to starboard	24
MSR to port with ensuite Head & Shower	24
MSR Head & Shower	24
MSR Circular Shower Stall	24
Circular Shower Door - closed	25
Cabin Doors	25
Passageway to aft	25

TV in Salon	25
A/C Digital Controls	26
Port Engine	26
Engine Room - aft	26
Starboard Engine	26
Engine Room - forward	27
Starboard Dripless Stuffing Box	27
Engine Hatch in Salon	27
Port Dripless Stuffing Box	27
Aft Engine Room Door to aft Lazarette	28
Underwater Stern Profile	28
Factory Image	28
CONTACTS	29
Contact details	29
Telephones	29
Office hours	29
Address	29

Page **5** of **29** 

DOLCE LUNA — AZIMUT Page 6 of 29

# **SPECIFICATIONS**

#### **Overview**

Azimut has created a work of art with the 39. Her striking rounded Italian lines illustrate her perfect harmony and practical function. Unrivaled attention to detail and extremely well designed living solutions provides the utmost in yachting tradition, safety and relaxation. Without the loss of comfort and privacy, this 2 stateroom, 2 full head layout can accommodate up to 6 guests. The fully furnished galley is equipped to provide all the comforts of home. Excellent performance, with speeds up to 30 knots, powered by reliable 350hp CAT 3126's with 1200 original hours! If you are in the market for a quality Azimut, don't let DOLCE LUNA slip by! She is easy to see 7 days a week. Schedule an appointment today.

### **Basic Information**

Category: Motor Yacht Sub Category: Flybridge

Model Year: 2001 Year Built: 2000

Country: United States Vessel Top: Radar Arch and Bimini

Fly Bridge: Yes Cockpit: Yes

#### **Dimensions**

**LOA**: 39' 0" (11.89m) **LOD**: 39' 0" (11.89m)

**Beam**: 13' 3" (4.04m) **Min Draft**: 3' 6" (1.07m)

Max Draft: 3' 6" (1.07m)

## Speed, Capacities and Weight

Max Speed: 30 Kts. (35 MPH) Displacement: 24200 Pounds

Water Capacity: 135 Gallons Fuel Capacity: 265 Gallons

**DOLCE LUNA** — AZIMUT Page **7** of **29** 

## **Accommodations**

Total Cabins: 2 Total Berths: 2

Sleeps: 4 Total Heads: 2

## **Hull and Deck Information**

Hull Material: Fiberglass Hull Configuration: Monohull

# **Engine Information**

Engines: 2 Manufacturer: Caterpillar

Model: 3116TA Engine Type: Inboard

Fuel Type: Diesel

DOLCE LUNA — AZIMUT Page 8 of 29

# **DETAILED INFORMATION**

## **Manufacturer Provided Description**

The main Salon of the Azimut 39 offers two comfortable sofas, a bar, and a hi-fi system inside an elegant cabinet. The galley is as comfortable and convenient as a normal kitchen. Every Cabin has a big bathroom with shower, and an absolute first - the toilets have the VacuFlush Sea Land system as used on aircraft. The Owner's Cabin is warm and elegant with its large wardrobes and island double berth. The Guest Cabin has twin berths.

#### Salon

The Salon area on the **Azimut 39** is bathed in sunlight thanks to its exclusive double elliptical windows and two plush sofas offer the perfect vantage point to enjoy the vista. This exclusive living space is distinguished by sophisticated interior styling to satisfy your every need while on board, including a sofa that becomes a comfortable extra bed for your guests when needed. You will find refined detailing, like the glossy cherry wood paneling and Italian leather throughout the yacht. A U shaped leather sofa is located to starboard that easily converts to a bed for additional guests. On the port side is a leather love seat.

- Overhead Lighting
- Privacy Curtains
- A/C controls
- Clarion Stereo System

#### **Lower Helm Station**

Up two steps from the Salon and to starboard is the Helm Station perfectly situated providing great visibility and comfort. Everything you need to take you safely to your next destination is here. Ergonomically designed for easy use mixed with the style that only Azimut can supply.

- VDO Gauges
- Richie Compass
- Main Breaker Panel
- Main Engine Start & Stop Switches
- Generator Start & Stop Switch
- Alarm Panel
- Control Switches

- Raytheon ST5000+ Autopilot
- Quick Anchor Control Panel
- Raytheon RL70C GPS Chart Plotter & Radar
- Bennett Auto/Manual Trim Tab Controls and Indicators
- Spot Light Control
- Shipmate RS8310 VHF

DOLCE LUNA — AZIMUT Page 9 of 29

## Galley

Forward to port and down three steps from the main Salon is the Galley. This fully furnished Galley offers plenty of room. Large enough for a refrigerator and freezer, you are sure to have plenty space for food on long trips. An exclusive design characterizes the dinnerware cabinet. Inside, special slots keep six full place settings securely stowed regardless of sea conditions. Finished in a beautiful high gloss cherry this Galley is sure to satisfy everyone that comes aboard.

- Glass Top Range
- Microwave
- Dual Corian Sinks
- Coffee Maker
- Above Counter Lighting
- Wine Glass Storage
- Paper Towel Holder
- Fire Extinguisher
- Bilge Access

#### **Master Stateroom**

From the companion way, the opulence is continued. Each High Gloss Cherry door is fitted with glass inlaid compass rose. The elegance comfort and sensuous lines of the yacht are also found in the Master Cabin. A double island berth is easily accessible from either side. The spacious wardrobe provides ample storage for clothing and has a full length mirror inside the door. The private Ensuite Head has a circular shower stall and a ceiling window through which natural light illuminates the room during the day. All appointments are in glossy cherry wood paneling, tasteful vinyls cover the walls, custom fabrics cover the bed. Fabric curtains are sure to keep the light out on those late mornings at anchor.

- Overhead Lighting
- Night Stand
- Bedside Lights
- Closet
- A/C Controls

#### **Ensuite Master Head & Shower**

- VacuFlush Toilet
- Full Shower Stall with curved acrylic door

#### **Guest Stateroom**

Guests will relax in a comfortable cabin with twin beds and its own attached Head. The

DOLCE LUNA — AZIMUT Page 10 of 29

staggered height ceiling in the guest cabin is carefully designed to offer extraordinary habitability. The Guest Head is identical to the Owner's and is accessible from both the twin Guest Suite and the Guest companion way.

- Overhead Lighting
- Night Stand
- Bed Side Lamp
- Closet
- A/C Controls

## **Guest/Day Head**

- VacuFlush Head
- Vanity
- Sink

## **Flybridge**

The Flybridge of the yacht is the perfect place to take the sun and sea and the view. The Flybridge Helm Station and all the instruments are laid out clearly and intuitively in an optimized space to offer the maximum comfort while underway. There is an oasis of sunpad cushions to lounge on, and a semicircular sofa to enjoy your life at sea in total relaxation.

- Raytheon Enclosed Array Radar
- Marco Horn
- AM/FM TV antenna
- VHF Antenn
- Standard Horizon VHF
- GPS Antenna
- Jabsco Spot Light
- Anchor Light
- Steaming Light

- Main Engine Start Stop Controls
- Anchor Controls
- Main Engine Gauges
- Raytheon ST6001 Autopilot
- Autohelm TRIDATA ST60 Depth & Speed
- Shipmate Intercom
- Spot Light

## Cockpit/Aft Deck

Boarding from the Aft Deck you are greeted with a perfect setting in which to enjoy moments of relaxing conversation against the ever-changing backdrop of the sea. Ergonomically designed you will find all the necessary amenities close by for whatever the occasion calls for.

Uline Ice Maker

DOLCE LUNA — AZIMUT Page 11 of 29

- Overhead Lighting
- Engine Room Fire Pulls
- Fire Extinguisher
- Flare Kit
- Shore Power Connection
- Shore Telephone Connection
- Cable TV Connection
- Swim Platform with Ladder

## **Engine & Mechanical Systems**

Twin Caterpillar 3116 350 HP diesel engines allow the Azimut 39 Flybridge a fast cruise of 27 knots while the 14.5 degree dead rise "V" hull smooths out the sea. In inclement weather the 39 can be driven from the lower station where it is dry and comfortable due to the climate control system and entertainment features. The Kohler generator provides plenty of ships power while away from the dock. As with all Azimut boats, the 39 features full 12 VDC and 120VAC systems.

- Bilge pumps
- Battery charger
- · Bonding system
- Hydraulic system
- Separate engine compartment with overhead and portable lighting
- Batteries for engines and house supply
- Engine and generator fuel filter water separators

- Trim tabs
- Electric engine controls
- Full engine instrumentation at both helm stations
- Fire fighting equipment for engine room and living areas
- Engine and generator raw water intake strainers
- Complies with EC "B" Offshore Classification

#### **Electrical**

- Kohler 9kw Diesel Generator (82 hours)
- Mastervolt battery charger IVO Smart 12/50-2
- Marinco 50 amp shore power cable
- (6) Batteries: 4=Flooded cell lead acid & 2=Sealed gel cell lead acid

## **Deck Equipment**

- Lofrans Windlass
- 35lb (estimated) galvanized steel claw style anchor
- 300' (estimated) galvanized steel chain

DOLCE LUNA — AZIMUT Page 12 of 29

- Foredeck searchlight
- (3) windshield wipers
- Lounge Pad foredeck

## **Disclaimer-Engine Hours**

Please note: Engine hours shown here are as of the original listing date and are an account of what the Listing Broker was told by the Owner and/or actual reading of the engine hour meters. The Broker cannot guarantee the accuracy of engine and/or genset hours. It is the responsibility of the Buyer and/or his Agent/Surveyor to verify engine/genset hours, as well as all other representations noted on the Listing Brochure.

#### **Exclusions**

Owner's personal belongings.

#### **Disclaimer**

The Company offers the details of this vessel or yacht in good faith but cannot guarantee or warrant the accuracy of this information nor warrant the condition of the vessel. A buyer should instruct his representatives, agents, or his surveyors, to investigate such details as the buyer desires validated. This vessel or yacht is offered subject to prior sale, price change, or withdrawal without notice.

**DOLCE LUNA** — AZIMUT Page **13** of **29** 

# **PHOTOS**

Salon & Lower Helm



Lower Helm



Galley to port



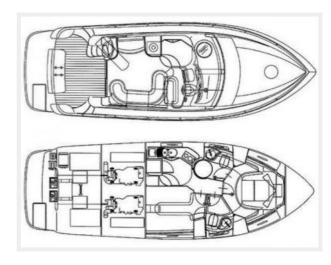
**Cockpit to starboard** 



Flybridge Seating

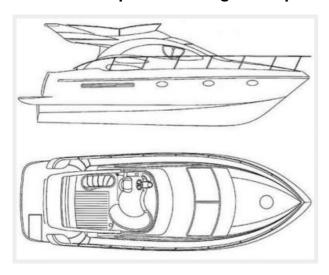


Manufacturer provided image-floor plan



**DOLCE LUNA** — AZIMUT Page **14** of **29** 

## Manufacturer provided image-floor plan



**Stern Profile** 



**Cockpit to starboard** 



Ice Maker in Cockpit



**DOLCE LUNA** — AZIMUT Page **15** of **29** 

**Starboard Side Deck** 



**Port Side Deck** 



**Molded Stairs to Flybridge** 



Forward Deck Profile from Flybridge



**DOLCE LUNA** — AZIMUT Page **16** of **29** 

Aft Blybridge



**Flybridge Instrument Panel** 



**Anchor Control in Flybridge** 



**Bowthrust Control & VHF - Flybridge** 



Flybridge Helm



Flybridge Helm



**DOLCE LUNA** — AZIMUT Page **17** of **29** 

Starboard Seating in Flybridge



**Forward Deck Sunpad** 



**All Chain Rode in Anchor Locker** 



**Windlass and Anchor Locker** 



**DOLCE LUNA** — AZIMUT Page **18** of **29** 

**Forward Deck Profile** 



Foredeck Sunpad



Flybridge Bimini



**Aft Cockpit** 



**DOLCE LUNA** — AZIMUT Page **19** of **29** 

**Aft Cockpit Portside** 



**Shore Power Connection** 



**Cockpit Shower** 



Flybridge Raymarine Radar/GPS



**DOLCE LUNA** — AZIMUT Page **20** of **29** 

## Autohelm Bi-data & Raytheon Autopilot - FB



**Lower Helm Bow Thruster & Autopilot** 



**Lower Helm Throttles** 



**Lower Helm Raymarine Radar** 



**Lower Helm Trim Tab Read-out** 



**Lower Helm Trim Tab Controls & VHF** 



**DOLCE LUNA** — AZIMUT Page **21** of **29** 

Galley down to port



**Two-Burner 110v Stove** 



**Microwave under Stovetop** 



Refrigerator / Freezer



Salon Settee to starboard



**Lower Helm Station** 



**DOLCE LUNA** — AZIMUT Page **22** of **29** 

#### **Lower Helm Switch Panel**



**AC/DC Panel at Lower Helm** 



Cabin to aft starboard



Cabin to aft port



**DOLCE LUNA** — AZIMUT Page **23** of **29** 

## Passageway to Staterooms - forward



**Guest Stateroom - twin berths** 



Guest / Day Head



**Master Stateroom Island Berth** 



**DOLCE LUNA** — AZIMUT Page **24** of **29** 

#### MSR to starboard



MSR to port with ensuite Head & Shower



**MSR Head & Shower** 



**MSR Circular Shower Stall** 



**DOLCE LUNA** — AZIMUT Page **25** of **29** 

**Circular Shower Door - closed** 



Passageway to aft



**Cabin Doors** 



TV in Salon




**DOLCE LUNA** — AZIMUT Page **26** of **29** 

A/C Digital Controls



**Port Engine** 



**Engine Room - aft** 



**Starboard Engine** 




**DOLCE LUNA** — AZIMUT Page **27** of **29** 

**Engine Room - forward** 



**Starboard Dripless Stuffing Box** 



**Port Dripless Stuffing Box** 




**Engine Hatch in Salon** 



**DOLCE LUNA** — AZIMUT Page **28** of **29** 

## Aft Engine Room Door to aft Lazarette



#### **Underwater Stern Profile**



**Factory Image** 



DOLCE LUNA — AZIMUT Page 29 of 29

# **CONTACTS**

Andrey Shestakov, leading yacht broker of the sales department of Shestakov Yacht Sales Inc. Shestakov Yacht Sales Inc., the official representative of the Miami/Fort Lauderdale FL headquarters.

### **Contact details**

Email:

Web: shestakovyachtsales.com/en/

andrey@shestakovyachtsales.com

## **Telephones**

USA: +1(954)274-4435

#### Office hours

Monday - Saturday: 9:00 - 21:00 EDT

Sunday: closed

## **Address**



Harbour Towne Marina, 850 NE 3rd St, STE 213, Dania, FL 33004