

# **GLOBAL** — SHADOW MARINE



Builder: SHADOW MARINE LOA: 220' 0" (67.06m)

**Year Built**: 2007 **Beam**: 40' 0" (12.19m)

Model: Motor Yacht Min Draft: 8' 0" (2.44m)

Price: PRICE ON APPLICATION Max Draft: 8' 11" (2.72m)

Max Speed: 14 Kts. (16 MPH)

Our experienced yacht broker, Andrey Shestakov, will help you choose and buy a yacht that best suits your needs **Global — SHADOW MARINE** from **our catalogue**. Presently, at **Shestakov Yacht Sales Inc.**, we have a wide variety of yachts available on **our sale's list**. We also work in close contact with all the big **yacht manufacturers** from all over the world.

If you would like to buy a yacht **Global — SHADOW MARINE** or would like help answering any questions concerning purchasing, selling or chartering a yacht, please call **+1(954)274-4435** 

**Global** — SHADOW MARINE

# **TABLE OF CONTENTS**

TABLE OF CONTENTS	2
SPECIFICATIONS	4
Overview	4
Basic Information	5
Dimensions	5
Speed, Capacities and Weight	5
Accommodations	5
Hull and Deck Information	6
Engine Information	6
DETAILED INFORMATION	7
M/Y Global Accommodations	7
Specification Summary	7
Main Deck	9
Broker's Comments	12
Crew Deck	13
Guest Deck	15
Foredeck	17
Skylounge/Helipad Deck	17
Bridge Deck	18
2018 Updates	20
Mechanical Disclaimer	21
Exclusions	21
Disclaimer	21
PHOTOS	22
CONTACTS	41
Contact details	41
Telephones	41
Office hours	41

Global — SHADOW MARINE Page 3 of 41

Address 41

Global — SHADOW MARINE Page 4 of 41

# **SPECIFICATIONS**

## **Overview**

## GLOBAL JUST FINISHED HER 5 YEAR HAUL OUT

#### **READY FOR SALE**

M/Y Global is a true combination of Elegance, Utility, and Luxury incorporated to form an unprecedented evolutionary step in large pleasure craft with safety and seaworthiness in the forefront. Built by Shadow Marine in 2007 this vessel coined the phrase "Sport Utility Vessel" of the sea. Global was built to be the lead ship of the evolutionary ALLURE Class and was built by her original owner to travel **Any Ocean, Anywhere, Anytime!** 

Each of her 5 decks has been carefully laid out and demonstrates the ultimate in elegance with practicality, utility, and a comfort. Four upper levels provide spacious, well-appointed areas for lounging and entertaining along with 6 luxurious staterooms. Her lower deck combines serviceability with crew comfort, so crucial for morale and retention.

Key features of M/Y Global's interior include; 6 staterooms with private balconies, a sky lounge offering panoramic views, a fully equipped workout facility, and a movie theater featuring the latest in automated audio and video technologies. A dining area that lets you watch a helicopter land and take off from the deck are among the features making this converted vessel stand out. There's also a 65" TV in the theater on the lower deck, just forward of the galley.

Exterior features include: a large swimming pool, a Helipad, a davit, and a high capacity crane. With all of these features coming standard on every M/Y Global vessel, Shadow Marine has created one of the finest, most versatile, sport-utility vessels available on the market today.

M/Y Global is a 67.10m motor yacht, custom built in 2007 by Shadow Marine. The yacht's interior has been designed by Shadow Marine and has exterior styling by Lay, Pitman and Associates. She was last refitted in 2007 and is always being updated and maintained.

#### TRADE INS CONSIDERED

Global — SHADOW MARINE Page **5** of **41** 

## **Basic Information**

Category: Motor Yacht Model Year: 2007

Year Built: 2007 Country: United States

Fly Bridge: Yes Cockpit: Yes

**Helipad**: Yes

## **Dimensions**

**LOA**: 220' 0" (67.06m) **Beam**: 40' 0" (12.19m)

**Min Draft**: 8' 0" (2.44m) **Max Draft**: 8' 11" (2.72m)

## Speed, Capacities and Weight

Cruise Speed: 10 Kts. (12 MPH) Cruise Speed Range: 10000

Max Speed: 14 Kts. (16 MPH) Displacement: 2872623 Pounds

Water Capacity: 9670 Gallons Holding Tank: 6850 Gallons

Fuel Capacity: 91350 Gallons

## **Accommodations**

Total Cabins: 6 Sleeps: 12

Total Heads: 19 Crew Cabin: 6

**Crew Berths**: 12

Global — SHADOW MARINE Page 6 of 41

## **Hull and Deck Information**

Hull Material: Steel Hull Configuration: Full Displacement

**Hull Designer**: Shadow Marine & Lay

Pittman and Associates

Exterior Designer: Shadow Marine

## **Engine Information**

Engines: 2 Manufacturer: Caterpillar

Model: D399 Engine Type: Inboard

Fuel Type: Diesel

Global — SHADOW MARINE Page **7** of **41** 

## **DETAILED INFORMATION**

## M/Y Global Accommodations

Global Shadow offers accommodation for up to 12 guests in 6 suites comprising 1 owner cabin, 4 double cabins, and 1 twin cabin. She is also capable of carrying up to 13 crew onboard to ensure a relaxed luxury yacht experience.

All surveys and ship's papers are in order and vessel is well maintained by the Captain that has been with her since day one. Call Central Agent Direct for an appointment and vessel tour.

## **Specification Summary**

## **Hull Specifications:**

Hull Designer: Shadow Marine and Lay Pittman and Associates

Naval Architect: Boris W. Kirilloff of Kirilloff and Associates

Hull Configuration: Full Displacement

Deck Material: Steel

Length Overall: 220' 0" (67.06m)

Beam: 40' 0" (12.19 m)

Min Draft: 8' 0" (2.44 m)

Max Draft: 12' 0" (3.66 m)

Displacement Max: 900 Tons

Deck Space: 114 ft. X 32 ft. (34.8 m x 9.6. m)

Helo Landing Area: 50 ft. X 34 ft. (34.8 m x 9.6 m)

#### Range and Speed Specifications:

Range at 10 knots: 10,000 + NM

Cruise Speed: 10 knots

Max Speed: 14 knots

Global — SHADOW MARINE Page 8 of 41

## **Capacity Specifications:**

Fuel Oil 91,350 Gallons (345,797.37 L)

Fresh Water 9,670 Gallons (36604.93 L)

Lube Oil 1200 Gallons (4543.49 L)

Holding Tank: 6,850 Gallons (25,930 I)

#### **Mechanical Specifications:**

Main Engines: (2) Caterpillar D399 1300 hp Total (2600 HP) (1914 KW)

Generators: (3) 99kW John Deere

Emergency Generator: (1) 99kW John Deere

Bow Thruster: Bird Johnson 20 / 3S / FP driven by DD 8V-71 300HP

MSD: Red Fox 500

Stability Control FLUME / Bilge Keels

Oily Water Separator: Helisep 1000

Watermaker: Village 5,000 GPD

Fridge/ Freezer System: Custom Built

Fuel Separator: Centrifugal Type

Reverse Gears: Reintjes

Propellers: 4 Blade- SS83X54

A/C: Custom 90 ton

#### **Electrical System:**

480v / 3 phase

#### **Deck Equipment:**

Telescopic Crane: 35 tons / 81 ft. (24.68 m) reach (serviced 8/2018)

Hydraulic Davit: 3000 lbs. (5.2 m) reach

#### **Staterooms and Heads:**

Staterooms: 6

Global — SHADOW MARINE Page 9 of 41

Sleeps: 12

Heads: 19

Crew Staterooms: 6

Crew Berths: 12

Captains Cabin: 1

**Paint:** 

PPG PSX 700 Siloxane 8/2018

#### Classifications:

**Bureau Veritas** 

MCA: LY3

ISM: Yes

## **Main Deck**

M/Y GLOBAL's Main Deck is the center of activity, featuring a swim platform, large aft deck, and hangar with an interior featuring a galley, crew mess, game room, theater / library, sauna and a gym.

The hangar is not just a place to keep the helicopter, but actually a climate-controlled (20-ton AC system) 48 ft. x 35 ft. x 19 ft. (14.6 m x 10.7 m x 5.8 m) safe-haven for all of the "toys" that have become essential for yachting. Climate control means sophisticated equipment can always be protected from corrosion and, if need be, there's ample space for large parties or concerts. GLOBAL's hangar is fire and explosion certified and has a ventilation system that changes the air 6 times per minute

Her fully-equipped galley will please even the most particular chef with commercial appliances, stainless steel counter tops, spacious cabinets, and a large walk-in cooler / freezer. Food and beverages can be sent quickly via a dumbwaiter to the Sky Lounge or Service Bar.

GLOBAL's game room provides a secure place for the young and young at heart to pass the time with an eight-seat poker table or it can be converted into another ship's office providing ample storage for documents with her built in wall cabinets.

The theater / library is luxurious and comfortable with spacious seating, including reclining couches and a 65' inch (165.1 cm) flat panel display. The gym is laid with black composite fitness flooring and is complete with a variety of equipment, a full head and

Global — SHADOW MARINE Page 10 of 41

steam room.

#### Aft Deck / Swim Platform Main Deck

Aft Deck Space 114 ft. X 32 ft. (34.8 m x 9.6. m)

- Remote Control Telescopic Crane: 35 tons / 81 ft. (24.68 m) reach
- NED DECK MARINE 04-03E Hydraulic Davit: 3000 lbs. (5.2 m)
- (2) Stainless Steel Removable Handrails for Swim Platform
- Removable Stainless Steel Dive Ladder for Swim Platform
- 6 Stainless Steel Oversized Cleats on Aft Deck
- Manholes for Lower Deck Access
- (2) Stern Stainless Steel VC 8000 7.5 hp Electric Capstans
- 6 Ton Remote Control Hydraulic Davit
- Aft Deck Illumination by (2) LED Lights
- 1 PELCO remote camera
- Hailer Speaker
- Multiple Removable In-Deck Tie Downs
- (2) Freshwater Wash-down Faucets
- Multiple Fiberglass Dock boxes for Storage
- (2) Watertight Doors leading directly into Engine Room
- Anchor Windlass (2) 1500 lbs.

## **Hangar Main Deck**

48 ft. x 35 ft. x 19 ft. (14.6 m x 10.7 m x 5.8 m)

- Hangar is fire and explosion certified
- Liftmaster Stainless Steel Electric Overhead Door
- (9) 3 Bulb Florescent Industrial Overhead Lights
- Louvered Steel Engine Air Intakes
- (10) Garbaldi tempered Windows 36 X 73 inches (91.44 cm x 185.42 cm)
- 20 Ton A/C Handler
- (2) Ventilation/Exhaust Fans
- NOVENCO Water Mist Sprinkler System
- Fully Stocked Fire Equipment Locker
- Alumidock Gangway
- Fire Hose Station
- Aluminum Staircase Leading to Mezzanine Catwalk with Stainless Steel Caprails
- Hangar Mezzanine Catwalk (Storage for DJ Equipment
- Ceiling Mounted Lighting Frame
- Flume Tank
- Various Movable Oversized Dock boxes for Storage
- Two Heads with Sink and Kohler Toilets
- Various Removable Tie Down Points
- (2) Access Doors leading to Entrance Gangways both Port and Starboard.

Global — SHADOW MARINE Page 11 of 41

 (2)Watertight Bulkhead Doors leading forward to Interior (Crew Mess and Main Deck Hall)

- (4) Couches (2) Chairs (2) Ottomans (2) tables
- (2) Samsung 50' Televisions
- PELCO Remote Controlled Security/Operations Camera

#### **Emergency Generator Room in Hangar**

- John Deere 99kW Emergency Generator
- Main Deck Emergency Lighting Panel
- (2) Distribution Panels for Aft Deck
- (2) OLSUN ELECTRIC CORP 3 Phase Transformers

### **Interior Passageway Main Deck**

- OTIS Elevator to Starboard (Servicing all decks)
- Dumb Waiter (Servicing all decks)
- Stbd Side Commissary Locker
- Cleaning Supply Locker
- Aluminum Stairs Aft of Interior Passageway Leading to Guest Deck
- Medical Supply Locker
- Day Head with Sink and Kohler fixtures

### **Galley Main Deck**

- (8) Overhead Stainless Cabinets
- Double Basin Stainless Steel Sink
- American Standard Fixtures
- Stainless Steel Countertops
- (3) Stainless Steel Pull Out Drawers
- (3) Stainless Steel Cabinets under Sink
- Stainless Steel Prep Area with Prep Fridge and Stainless Steel Storage Drawers
- Cospolich Walk in Chiller/Fridge
- Tyler Walk in Freezer
- Vulcan Stove and Oven with (6) burners
- Fire Suppression System
- Amanda Commercial Microwave Oven
- Avanti Beverage Fridge
- Kenmore Crew Microwave
- (2) Port Windows
- Bosch Dishwasher
- Various Cooking Utensils
- Composite Tile Floor

#### **Crew Mess Main Deck**

Global — SHADOW MARINE Page 12 of 41

31" Sony LCD flat screen TV with Kaleidescape and satellite TV

- Built in Cabinets
- Port Window
- ICOM VHF RADIO
- VINGTOR SHIP's Phone
- Composite Table and (8) Chairs
- Access Door to Hangar Deck and Galley
- Telephone

### Theater/Library Main Deck

- (3) Leather Couches with (3) seats per couch (Reclining)
- (2) Port Windows
- 65' (165.1CM) Sharp Aguos TV
- Large Built in Wall Unit with Cabinets and DVD Library
- Samsung DVD Player
- DENON Kaleidescape Custom Multimedia System
- Custom Speakers and Surround Sound by A/V Solutions
- Wireless Remote Control
- Access to Storage Locker

#### **Game Room/Office Main Deck**

- 8 Seat poker Table
- Custom Built in Cabinets
- 40 in (101.6 cm) Flat Panel Display with Kaleidescape Satellite TV
- Surround Sound Audio System

#### **Gym/Sauna Main Deck**

- Gym
- Full Head with Shower
- (4) Person Steam Room / Sauna
- 31" Sony Flat Panel Display
- (2) Oversized porthole(s)
- Free Weights
- Treadmill Pilates Mats Exercise Bike

## **Broker's Comments**

Global (formally Allure) is a very well cared vessel with all her surveys, maintenance intervals and ship's log books updated. She is a highly sought after charter vessel currently and she has been previously used in various ways unique to her build and

Global — SHADOW MARINE Page 13 of 41

systems. The Heli Pad, Hangar, and Deck Crane make her highly sought after on the Charter Market. The Captain of the vessel which has been with it since it's build date takes great pride in her appearance, systems, maintenance schedule, and safety. His passion and knowledge has brought Global around the world and the pictures and memories he shared opened shows his love for this vessel and love for her capabilities. Having personally spent time on her I can say the sky is the limit for what her next owner can use her for. Luxury and Utility combined makes GLOBAL the perfect Private Yacht, Charter Investment, Shadow Vessel, Mothership, Exploration Vessel, Luxury Research Vessel, or just to load your bags and toys onboard and clock out for a spell to explore the world.

#### **Crew Deck**

GLOBAL's crew deck provides pleasant accommodation for up to twelve crew in six comfortable and efficient cabins with extended ceiling height, each with a bunk bed, personal storage closets, an oversized portlight, work desk, and a private head with walk in shower. Just aft, is the tastefully appointed lounge providing her crew with their own space to gather for meetings. The crew is protected by water tight doors with emergency escape hatches.

All of the crew areas are finished in premium cherry laminate with Mahogany solid wood moldings. Vanities, desk tops, nightstands and tables are Corian. Window closures and interior joiner doors are painted chocolate brown. Interior walls are vinyl soft core panels and / or painted. Forward, out of sight but easily accessible, is GLOBAL'S commercial grade laundry equipped with only the most modern equipment to help lighten the cleaning burden of such a large vessel.

Often forgotten by yacht designers, GLOBAL's engine room and steering machinery compartment has her Engineer in mind. Located astern, it features an enclosed, sound-proofed, bullet proof, climate-controlled Engineering Officer's Station where both of the main engines and the GLOBAL's three generators can easily be monitored.

Crew Staterooms/Crew Lounge

- (6) 2 Bunk Crew Staterooms Featuring:
- Private Head and Walk in Shower
- Personal Storage Closets
- Oversized Portlight
- Work Desk

\*All Crew areas are finished in premium cherry laminate and mahogany solid wood moldings Crew Lounge

Support Rooms Crew Deck

Global — SHADOW MARINE Page 14 of 41

## **Laundry Room / Auxiliary Machinery**

- (2) LG Washers
- (2) LG Dryers
- 100 Gallon Bradford White Water Heater
- Utility Sink
- (6) Storage Cubbies above Washers and Dryer
- 4 Storage Cabinets
- Pool Pump
- Fresh Water UV Treatment
- Fwd. Holding Deck Power Panel 480 Volt 3 Phase
- H-200 Main Deck Forward Fan Coil Unit
- Village Nautalis Watermaker 5000 GPD
- MSD RED FOX 500
- Gray Water Treatment Plant
- (4) A/C Pump Units

## Stewards Store / Workshop

- Escape Hatch
- Various Machine Shop Tools
- Wall to Wall Stainless Toll Cabinets
- Workbench
- Utility Sink
- Storage

#### **HVAC Room**

#### **Bow Thruster Room**

- Centerline aft of Forepeak
- Bird Johnson 20 / 3S / FP
- Thruster Driven by Detroit Diesel 8V-71 300 HP

#### **Engineering Officer's Station Crew Deck**

- Caterpillar Engine Monitoring Gauges and Overrides
- Ships Telephone
- Climate Controlled with dedicated A/C
- Override controls for all Major systems
- 4 Bullet Proof Glass Windows
- Security Lock-Out Doors
- Built in Work Desk
- SIEMENS Vessel Monitoring

#### **Engine Room Crew Deck**

Global — SHADOW MARINE Page 15 of 41

 Twin Caterpillar D399 V-16 4 Stroke Cycle Inboard Diesel Engines (Turbocharged-After cooled)

- Dual Racor Filters for Each Engine
- Horsepower: 2 x 1300 HP (2600 HP Total)
- Bore- in (mm) 6.25 (159)
- Stroke-in (mm) 8.00 (203)
- Displacement- cu in (liter) 3.927 (64.4)
- Engine Weight Net Dry lb. (kg) 17,250 (7818)
- (3) 99kW John Deere Generators with Sound Shields
- Oily Water Separator Helisep 1000
- Access to Main Deck via Aluminum stairs
- Fuel Separator: Centrifugal Type
- Bilge Mon 488 Bilge Alarm
- Fuel Oil Transfer Pumps
- Overhead Industrial Lighting
- Stainless Steel Non Slip Removable Grid Decking
- Hydraulics for Main Deck Crane
- PELCO Encased 360 Degree Monitoring Camera

#### **Tankage Crew Deck**

- Ballast Tankage in the following Areas:
- Forepeak
- Port and Stbd of Bow Thruster Room
- (4) Fuel Oil Tanks
- Black Water Tank
- Gray Water Tank
- Swimming Pool Storage Tank

## **Guest Deck**

All six luxurious staterooms on GLOBAL's Guest Deck have a full head and private balcony. Five of her staterooms have queen-size beds. The sixth is perfect for children, furnished with a bunk bed.

Setting the graceful ambiance that helps define the GLOBAL Class, Guest Deck furniture, casework, overhead soffits and accent wall panels are "Obeche Veneer" from a Chinese Poplar known as "Koffee Fineline." "Indian Ebony" is used in the elevator, the stairway entry to the Sky Lounge from the guest deck and the Sky Lounge powder room. All solid wood components are Mahogany.

All of the staterooms have more than generous storage and are equipped with flat

Global — SHADOW MARINE Page 16 of 41

panel televisions with a Kaleidescape System providing full access to 600 movies, 2,000 songs, satellite TV and music via GLOBAL's entertainment system

### (6) Luxury Guest Staterooms

- Wheel Chair Accessible Elevator
- Dumb Waiter

#### (6) Luxury Stateroom Suites Each Featuring:

- In suite ceiling speakers
- Full Size Hanging Lockers
- Sony TV
- Stainless Steel Wall Sconces
- Oueen Size Bed with 4 Pull Out Drawers in Bed
- Watertight Door with Portlight
- Private Balcony for each stateroom with Deck Furniture and JL Audio Speakers
- (2) or (3) Garbaldi tempered Windows 36 X 73 inches (91.44 cm x 185.42 cm)
- Nightstand
- Built In Desk with Reading Light
- Desk Chair
- 8 Recessed Overhead Lights
- Telephone
- Various Wall Art for Each Suite
- Blinds

#### (6) Stateroom Heads

- Full-Size Walk-in Shower
- Corian Sink with Storage Underneath
- Kohler Head
- Stainless Steel Kohler Fixtures
- Stainless Steel Wall Sconce

#### One of the Six Staterooms is a Versatile Stateroom Suite Featuring:

\*This Suite can be used as an office or children's room.

- Stackable Removable Bunk Beds
- Watertight Door with Port Light
- Stainless Steel Wall Sconces
- (2) Sony TV's in Each Bunk Rack
- Full-Size Hanging Locker
- (3) Garbaldi tempered Windows 36 X 73 inches (91.44 cm x 185.42 cm)
- 8 Recessed Overhead Lights
- Private Head with Walk-in Shower and Sink

Global — SHADOW MARINE Page 17 of 41

## **Foredeck**

- (2) Bow Anchor Windlass
- Navigation Lighting Mast
- Watertight Storage Locker
- Stainless steel Birgie
- Birgie Bow Flag
- Bow Flag
- Ship's Bell
- Staircase to Sky Lounge Deck

## **Skylounge/Helipad Deck**

GLOBAL's Heli-deck measuring 50 ft.  $\times$  34 ft. (15.24 m  $\times$  10.36 m) is much more than a landing pad, with an industrial grade fire suppression system, tie-downs and folding safety railings. All evidence of GLOBAL's versatility, the space doubles as a banquette area for large parties when not occupied by a helicopter.

Stepping down from the aircraft, arriving guests move forward to GLOBAL's Sky Lounge. Entering thru a grand Stainless Steel sliding door where there's tasteful and welcoming open interior space for entertaining and dining with enough seating to accommodate family and guests, all complemented by a 65 inch (165.1 cm), flat panel, HDTV with Kaleidescape entertainment system.

#### **SKYLOUNGE**

- Interior Features Sky Lounge Elevator
- (25) Garbaldi tempered Windows 36 X 73 inches (91.44 cm x 185.42 cm
- Automatic Stainless Steel Doors Leading to Helipad
- (16) Custom Wall Sconces
- Bar Area with (2) Stools, Mirror and Liquor Cabinet
- Dining Table with Seating for 12
- (2) Upholstered Sofas
- (2) Upholstered Chairs
- Custom Coffee Table
- Forward Observation Area Reading Area with Bookshelf
- 65" SHARP Aquos(165.1cm) Flat Panel Display with James Surround Sound Speakers
- (2) Observation Table& Settee Areas facing Bow
- (2) Flat Panel SHARP TV Displays
- (6) Leather Armchairs IT Room
- Day Head Electrical Closet
- IT Room
- Mahogany Trim throughout

Global — SHADOW MARINE Page 18 of 41

• (2) Watertight Door Leading to Outside Mezzanine Catwalk

#### **Galley/Serving Room Featuring:**

- Stainless Steel Refrigerator
- Dumb Waiter
- Icemaker
- 4 Stainless Steel Cabinets
- Sink

#### **Sky Lounge Day Head**

- Kohler Toilet
- Kohler Sink with Custom Fixtures

#### **Primary Helipad**

- Helipad 50 ft. x 34 ft. (15.24 m x 10.36 m)
- Non-Skid Steel Deck Recessed Helipad Lighting
- Folding Helipad Safety Railings Helipad Speaker System
- Stair Access going Down to Main Deck

## **Bridge Deck**

GLOBAL's Bridge deck provides a spectacular 360 degree view where guests lounging can relax in the 28 ft. (8.5 m) approx. 6,000 gallon freshwater pool, or soak up the sun while enjoying a completely unobstructed view of their surroundings.

For navigation, GLOBAL's pilothouse is designed with panoramic windows and wing stations to provide un-obscured visibility for ease of navigation, with the adjacent Captain's quarters ensuring the Captain is always nearby.

Fitted with advanced electronics including redundant navigation systems, bridge monitoring systems, thermal imaging camera and three 23 inch (58.4 cm) flat screen displays, GLOBAL's oceangoing capability is virtually unlimited.

#### **Service Bar**

- (4) Stainless Steel Cabinets
- Wet Bar Dumbwaiter Access
- Stainless Steel Fridge
- Pool Side Serving Windows

Global — SHADOW MARINE Page 19 of 41

Icemaker

#### Ship's Office

- Ships Office Chart Table Printer
- Built-in Library Book Shelves
- Chair
- Various Aviation Radios

#### **Private Captains Quarters**

- Full Head with Walk-in Shower
- Full-Size Bed
- Captains Work Desk
- (3) 23in (58.4 cm) Flat Panel Display

#### **Pilothouse**

- (2) Stidd Captain's Chairs
- Couch/Daybed behind Helm
- Caterpillar Engine Monitors
- Siemans System Monitor
- Ships Telephone
- Built-in Chart Table
- Pilothouse Service Bar Oversized Windows
- Synchronized Wiper System Forward Observation Area

#### **Bridge Electronics**

- 3 23 in (58.4 cm) Flat Panel Monitors
- 1 Furuno FAR 2127 BB
- 2 Furuno GP 90D GPS
- 1 Furuno FE 700 Echosounder
- 1 Furuno FA 150 AIS system
- 1 Simrad GC80 Gyro compass
- 1 Satamatics SSAS system
- 2 ACR SART'S
- 3 ACR Handheld survivor radio's
- 1 ACR 406 MHz CAT 1 EPIRB
- 1 Furuno Navtex NX 700
- 1 ICOM IC-M504 VHF
- 1 Furuno DS 80 Speed log
- VSat Sailor 100 GX 1M (3/2017)

#### Sundeck/ Pool (Updated 2018)

28 ft. (8.5 m) Freshwater swimming pool

Global — SHADOW MARINE Page 20 of 41

- 46 in (116.8 m) Waterproof TV
- Canvas Cover for Waterproof TV
- Speaker System
- Recessed Deck Lighting
- Custom Painted Mural
- 3 Teak Lounge Chairs

## **Safety Equipment**

- (2) Man overboard Life Rings with Line E.P.I.R.B.
- (2) 25 Man Inflatable Life Raft(s)
- (2) 20 Man Inflatable Life Raft(s) Immersion Suits

## 2018 Updates

All work was done at Ciramar Shipyard in the Dominican Republic

- 5 Year Haul Out for Bureau Veritas Class Survey
- Bureau Veritas 2018 Survey Complete 8/2018
- Cayman Island 2018 Survey Complete 8/2018
- All Steel plating inspected, and sections replaced as recommended (8 plates)
- Chiller Plant Removed and Serviced
- Entire Vessel Epoxy Coated and Antifouling Paint Applied
- The vessel has been updated new Zincs and Zinc Carriers
- Rudders Pulled with New Couplers and Hardware
- Shafts and Props Pulled with New Couplers Installed
- 30 Ton Crane Serviced with New Pistons
- SOLAS Lift Updated
- New Hull Paint Hullsides and Topsides
- Liferafts Serviced and Updated
- All New Pipes Run for Chiller Plant
- Bow Thruster Serviced
- Main Engines Scoped and Serviced
- Ground Tack Serviced and Replaced Chain Rode
- Engine Exhaust Serviced
- Pool Serviced and Pumps Replaced
- All Ballast Tanks and Bilge Areas Refinished and Epoxy Coated and Pressure Tested

**NOTE:** The list of shipyard work and updates is pages and pages long above is a broad overview

Global — SHADOW MARINE Page 21 of 41

## **Mechanical Disclaimer**

\* Engine hours are as of the date of the original listing and are a representation of what the listing broker is told by the owner and/or actual reading of the engine hour meters. The broker cannot guarantee the true hours. It is the responsibility of the purchaser and/or his agent to verify engine hours, warranties implied or otherwise and major overhauls as well as all other representations noted on the listing brochure.

## **Exclusions**


Owner's personal belongings.

## **Disclaimer**


The Company offers the details of this vessel or yacht in good faith but cannot guarantee or warrant the accuracy of this information nor warrant the condition of the vessel. A buyer should instruct his representatives, agents, or his surveyors, to investigate such details as the buyer desires validated. This vessel or yacht is offered subject to prior sale, price change, or withdrawal without notice.

Global — SHADOW MARINE Page 22 of 41


# **PHOTOS**




Global — SHADOW MARINE Page 23 of 41




Global — SHADOW MARINE Page 24 of 41




Global — SHADOW MARINE Page 25 of 41




Global — SHADOW MARINE Page 26 of 41




Global — SHADOW MARINE Page 27 of 41




Global — SHADOW MARINE Page 28 of 41




Global — SHADOW MARINE Page 29 of 41




Global — SHADOW MARINE Page **30** of **41** 




Global — SHADOW MARINE Page **31** of **41** 




Global — SHADOW MARINE Page 32 of 41




Global — SHADOW MARINE Page 33 of 41




Global — SHADOW MARINE Page **34** of **41** 




Global — SHADOW MARINE Page **35** of **41** 




Global — SHADOW MARINE Page **36** of **41** 




Global — SHADOW MARINE Page **37** of **41** 




Global — SHADOW MARINE Page **38** of **41** 



Global — SHADOW MARINE Page **39** of **41** 



Global — SHADOW MARINE Page 40 of 41



Global — SHADOW MARINE Page 41 of 41

## **CONTACTS**

Andrey Shestakov, leading yacht broker of the sales department of Shestakov Yacht Sales Inc. Shestakov Yacht Sales Inc., the official representative of the Miami/Fort Lauderdale FL headquarters.

## **Contact details**

Email:

Web: shestakovyachtsales.com/en/

andrey@shestakovyachtsales.com

## **Telephones**

USA: +1(954)274-4435

## Office hours

Monday - Saturday: **9:00 - 21:00** EDT Sunday: **closed** 

## **Address**



Harbour Towne Marina, 850 NE 3rd St, STE 213, Dania, FL 33004