

EMILIE — MARLOW



Builder: MARLOW

Year Built: 2004

Model: Motor Yacht

Price: PRICE ON APPLICATION

Location: United States

LOA: 74' 10" (22.81m)

Beam: 18' 4" (5.59m)

Min Draft: 4' 5" (1.35m)

Max Draft: 4' 6" (1.37m)

Cruise Speed: 12 Kts. (14 MPH)

Max Speed: 18 Kts. (21 MPH)

Our experienced yacht broker, Andrey Shestakov, will help you choose and buy a yacht that best suits your needs EMILIE — MARLOW from our catalogue. Presently, at Shestakov Yacht Sales Inc., we have a wide variety of yachts available on our sale's list. We also work in close contact with all the big yacht manufacturers from all over the world.

If you would like to buy a yacht **EMILIE** — **MARLOW** or would like help answering any questions concerning purchasing, selling or chartering a yacht, please call **+1(954)274-4435**

EMILIE — MARLOW

TABLE OF CONTENTS

2
5
5
5
5
5
6
6
7
7
7
8
8
8
8
9
9
9
9
9
9
10
10
10
11
11
11
11

Disclaimer	12
PHOTOS	13
Flybridge	13
Flybridge Aft	13
Flybridge	13
Flybridge Controls	13
Helm	13
Port Looking Aft	13
Port Looking Forward	14
Foredeck	14
Foredeck	14
Aft	14
Aft	14
Aft Controls	14
Salon	15
Salon Wine Cooler	15
Salon Looking Aft	15
Pilothouse	15
Galley	15
Dinette	15
Helm	16
Controls	16
Master Stateroom	16
Master Stateroom	16
Master Bathroom	16
VIP Stateroom	16
VIP Stateroom	17
VIP Bathroom	17
Guest Bath	17

Guest Stateroom	17
Engine Room	17
CONTACTS	18
Contact details	18
Telephones	18
Office hours	18
Address	18

Page 4 of 18

EMILIE — MARLOW Page 5 of 18

SPECIFICATIONS

Basic Information

Category: Motor Yacht Sub Category: Pilothouse

Model Year: 2004 Year Built: 2004

Country: United States Vessel Top: Hardtop

Fly Bridge: Yes

Dimensions

LOA: 74' 10" (22.81m) **Beam**: 18' 4" (5.59m)

Min Draft: 4' 5" (1.35m) **Max Draft**: 4' 6" (1.37m)

Speed, Capacities and Weight

Cruise Speed: 12 Kts. (14 MPH) Cruise Speed RPM: 1400 Kts.

Cruise Speed Range: 1100 Max Speed: 18 Kts. (21 MPH)

Max Speed RPM: 2300 Kts. Water Capacity: 500 Gallons

Holding Tank: 252 Gallons Fuel Capacity: 1818 Gallons

Accommodations

Total Cabins: 3 Sleeps: 6

Total Heads: 3 Crew Cabin: 1

Crew Berths: 1

EMILIE — MARLOW Page 6 of 18

Hull and Deck Information

Hull Material: Fiberglass Deck Material: Teak and Fiberglass

Hull Configuration: Semi-Displacement Hull Designer: Marlow, Zurn

Engine Information

Engines: 2 Manufacturer: Caterpillar

Model: 3406E Engine Type: Inboard

Fuel Type: Diesel

EMILIE — MARLOW Page 7 of 18

DETAILED INFORMATION

70' Marlow Explorer Motor Yacht EMILIE

The 70' Marlow Explorer Motor Yacht EMILIE combines a handsome pilothouse profile with state of the art construction and a practical layout that is perfect for cruising in comfort and luxury. **EMILIE** represents the finest example of this popular yacht currently available, she has been professionally maintained to the highest standards and 'open checkbook'. She is well equipped for long range cruising and all services are up to date. **Annual yard service completed August, 2015 including new bottom paint and Prop Speed, stabilizer seals, fluids and filters replaced.** New Headhunter AC and DC water pumps with inline particle filters installed. New UV drinking water filter. All Vacuflush toilets receive new ball seals. All brightwork stripped and 10 coats of Awl Spar and 7 coats of Awl Bright applied. Entire boat was painted and new teak decks installed at Bradford Marine in 2014.

Vessel Walkthrough

Beginning on the fully covered teak aft deck, features include built-in cushioned bench seat. Sidepower bow and stern thruster controls. Emergency Morse engine controls. A molded FRP stairway with teak treads forward to port leads up to the boat deck and flybridge. Port and starboard aft are boarding doors and three steps on each side leading down to the large swim platform. Double centerline doors open to the spacious salon. The combination of satin finished teak joinery, granite countertops, Ultraleather furniture custom Fabrica Nepali fitted carpet currently cover the varnished teak & holly sole create an inviting warm ambiance. A large hi - lo coffee table fronts the sofa. On the port side there are 2 barrel club chairs covered in Ultraleather. All the way forward on the port side is the granite topped buffet built-in bar with wine cooler, ice maker and refrigerator, as well as a china cabinetry on the forward upper bulkhead. Forward starboard is the private stairway to the Master suite. The king size island berth is centerline with built-in nightstands on either side and reading lamps above. Three steps up from the salon leads to the galley and pilothouse. The starboard side open galley is truly a chef's delight with granite counters, abundant storage, under counter refrigeration and top of the line appliances. The port side entry door and floating teak stairway to the flybridge is directly across from the galley. Forward to port, elevated one step is the built-in dinette and slide out teak table with fold-down leaf. To starboard and centerline is the lower helm station with Stidd helm chair covered in Ultraleather. All navigation electronics and instruments are within easy sight and reach of the helmsman. The starboard side entry door is directly next to the helm. A curved stairwell on the forward, starboard side of the pilothouse leads down to the guest staterooms. To port is the guest stateroom with upper and lower crossing berths. A cedar lined hanging locker and storage drawers are under the berths. An ensuite bath with stall shower, marble counter, undermounted sink and Vacuflush head is aft. The VIP guest cabin forward features a gueen berth. The ensuite bath with teak framed plexiglass stall shower is accessed from the stateroom or companionway allowing it to used as a day head. There are two cedar lined hanging lockers, port and starboard as well as under berth storage drawers and overhead storage lockers. Two overhead hatches

EMILIE — MARLOW Page 8 of 18

provide natural light and ventilation. The crew quarters and engine room are accessed through a hatch on the aft deck. On the port side is a full size double berth, three storage lockers, built-in end table and hanging locker. To starboard are two additional storage lockers and head with shower. The engine room is accessed forward through a watertight door with viewing port. The engine room provides full stand up head room and excellent access to all systems and machinery. The flybridge and boat deck are accessed either from the aft deck or the pilothouse. Forward, centerline is the helm station with twin Stidd chairs offering excellent visibility and access to the full electronics array. The entire flybridge area is protected from the elements by an FRP hardtop. Aft of the helm to starboard are 2 molded L shaped seating surrounding a fiberglass table on a pedestal. On the port side is a fiberglass cabinet housing a refrigerator, ice maker, electric grill and wet bar. All the way aft on the boat deck is a hydraulic davit. The entire boat deck perimeter is protected by a stainless steel double guard rail.

Salon/Dining Area

•Ultraleather sofa •Ultraleather barrel arm chair •Upholstered arm chair •Hi - Lo Coffee table •2 Flat screen TVs w/DIRECTV receiver •Bose Lifestyle stereo system w/5.1 digital surround, 5 speakers, subwoofer •(2) decorative table lamps •(6) brass wall lights •Overhead and foot rope lights •Teak & holly sole currently covered with custom carpet. •Overhead teak grab rail

Galley

•(2) Sub Zero 700 series refrigerator drawers •(2) Sub Zero 700 series freezer drawers •Dacor 4 burner electric ceran cooktop w/fiddles •Dacor electric oven •Sharp Carousel convection microwave oven •Fisher & Paykel DishDrawer dishwasher •Franke stainless steel undermounted sink w/2 cutting board covers •Grohe pull-out sprayer water faucet •Dedicated drinking water faucet •Filtered drinking water faucet •Granite countertops •Teak louver door storage cabinets & drawers •Exhaust fan •Storage locker in countertop •Teak and holly sole

Pilothouse

- •(1) Stidd Admiral Ultraleather helm chair •Port side dinette w/pull out teak table & fold down leaf
- •Port & starboard articulating water tight doors •Stainless steel & teak floating stairway to flybridge •(2) overhead hatches w/screens •Teak mini blinds •Teak & holly sole under carpet.
- •Chart drawer •Teak destroyer wheel •AC & DC electrical panels •Stereo speakers

Pilothouse Electronics & Equipment

•(2) Furuno12.1" Multifunction displays (GPS, chart plotter, radar, satellite weather requiring subscription, AIS) •Furuno 10 kW, 72 nm radar •Furuno FI-50 depth indicator •Furuno FI -50 wind speed/angle dislay (true & apparent) •Simrad AP25 autopilot •AIS transceiver •Icom M504 VHF

EMILIE — MARLOW Page 9 of 18

transceiver/hailer •Icom CommandmicIII remote VHF radio control •Naiad Multisea II stabilizer controls •KVH Tracvision M5 satellite TV system •KVH Tracphone satellite telephone system •Wave WiFi broadband router •ACR searchlight control •Side-Power bow & stern thruster controls •(2) Caterpillar MPD displays •Micro Commander electronic engine controls •Ritchie Powerdamp Plus 6" compass •Trim tab controls •Hart tank tender system

Master Stateroom

•King size berth w/memory foam mattress, upholstered headboard & mirrored aft bulkhead •Built-in night stands w/(2) drawers each •Port & starboard reading lights •His & hers baths w/shared walk-in shower •Samsung flat screen w/ DIRECTV receiver •Teak & holly sole •Sunken dressing area and vanity •Asko washer and Dryer

VIP Guest Stateroom

- •Queen size island berth •Built-in night stand counters port & starboard •(2) brass reading lights
- •Under berth storage drawers •Overhead storage lockers w/louver doors •(2) cedar lined hanging lockers •(2) Overhead hatches w/screens •Ensuite bath w/stall shower, vanity, marble counters •Samsung Flat screen TV •Teak & holly sole

Guest Stateroom

•Upper & Lower crossed twin berths •Cedar lined hanging locker •(2) port lights w/curtains •Built-in vanity •Samsung •Ensuite bath w/stall shower, vanity, marble counters •Teak & holly sole

Laundry

Asko full size washer and dryer

Crew Area

- Double berth w/memory foam mattress
 Toshiba 15" LCD TV/DVD combo w/DIRECTV receiver
- •Hanging locker •(3) storage lockers •Wet head w/hand-held shower, marble counters, mirror

Flybridge Navigation Electronics & Equipment

•17" Multifunction display (GPS, chart plotter, sonar, radar, satellite weather requiring subscription, AIS) •Furuno RD 33 Multi function •Furuno FI - 50+ depth indicator •Furuno FI - 50 wind indicator •Icom M604 VHF transceiver/hailer •Icom CommandmicIII remote VHF radio control •Simrad AP25 autopilot control head •Side Power bow & stern thruster controls •(2)

EMILIE — MARLOW Page 10 of 18

Caterpillar MPD displays •Naiad Multisea II stabilizer control •ACR searchlight control •Micro Commander electronic engine controls

Flybridge & Boat Deck Equipment

•(2) Stidd Admiral helm & companion chairs w/footrests, piped ultraleather •Stainless steel 4 spoke wheel •FRP extended hardtop w/powdercoated forward supports •Tinted venturi windshield, stainless steel frame •L-shaped settee w/Sunbrella cushions •FRP 3 sided table on stainless steel pedestal •Miele electric barbecue grill •Stainless steel sink •U-Line refrigerator and ice maker •Aritex 800A, 220V hydraulic davit w/rotation •New Winslow6person MK-II SOLAS life raft •Sat 406 EPIRB •Welded 316 stainless steel boat deck perimeter guard rails •Stainless steel radar mast w/integrated anchor light & ships bell •KVH Tracvision satellite TV dome mounted on stainless steel bracket •KVH Tracphone satellite phone dome mounted on stainless steel bracket

Deck Equipment

•Bow pulpit w/ dual anchor chutes & chain stoppers •110 lb. Bruce stainless steel anchor w/300' high tensile chain •60 lb. plow style stainless steel anchor w/300' high tensile chain •Lofrans Titan 24V horizontal windlass •Fresh & raw water anchor wash downs •316 stainless steel bow rail •Teak cap rails •Portuguese bridge w/integrated forward port & starboard seating w/cushions •Portuguese bridge deck storage lockers •Laid teak decks •Full walk-around side decks w/bulwarks •Oval shape 316 stainless steel inboard side deck hand rails •Frameless windows •Textaline windshield covers •(3) windshield wipers w/washers •Port & starboard aft boarding doors •International navigation lights •ACR remote search light •Kahlenberg dual trumpet air horns •Port & starboard transom boarding doors •Molded FRP transom seats w/cushions •(2) folding teak deck chairs •Integrated swim platform w/teak deck •Stainless steel swim ladder •316 stainless steel rub rail •316 stainless steel hawse pipes •Hidden fueling ports w/anti-spill catch basins •(4) Glendinning Cablemaster shore power reels

Electrical Equipment

•(1) 20 kW Northern Lights generator w/sound shields (5030 hours 3/8/16) and (1) 12 kW Northern Lights generator w/sound shields (3820 hours 3/8/16) •110V/220V AC electrical system •12V/24V DC electrical system •(4) Lifeline 8D AGM batteries, service bank •(2) Lifeline 8D AGM batteries, thrusters •(2) Lifeline 8D AGM batteries, generators •(2) Lifeline 8D AGM batteries, main engines •Newmar Phase Three 25 amp, 12V battery charger •Newmar Phase Three, 40 amp, 24V battery charger •Xantrex 4kW inverter/120 amp battery charger •(6) battery cut-off switches •(2) battery parallel switches •(4) 50 amp shore power inlets on Glendinning cablemasters, (2) forward, (2) aft •Central bonding system •Guest galvanic isolators •(3) Lumitec SeaBlazeX LED transom underwater lights (2015)

EMILIE — MARLOW Page 11 of 18

Engine Room & Mechanical Equipment

•Twin Caterpillar 3406E diesel engines w/3889 hrs. (3/8/16) •ZF 350A reducion gears w/2.636:1 ratios •Naiad stabilizers w/Multisea II controls •Side Power 20 hp electric bow & stern thrusters •Micro Commander electronic engine controls •Marine Air chilled water reverse cycle air conditioning system, 2 staged chillers, 96,000 BTU total •Sea Recovery AguaMatic 60 gph watermaker w/EZ start •(2) duplex Racor 1000 fuel filters w/vacuum gauges for each engine •(2) Racor 500 fuel filters w/vacuum gauges for each generator •Walker Air Sep crankcase ventilation system • Dripless shaft seals • Dripless rudder shaft seals • Aquadrive couplings & soft engine mounts •3" Aquamet 22 stainless steel propellor shafts •(2) 5 blade 38" X 37" Nibral propellors •Polished stainless steel engine beds •FM 200, 97 lb. fixed engine room fire suppression system •Oil change system for engines, transmissions, generators •Bennett trim tabs •Seastar hydraulic steering system •Sealand Vacuflush sanitation system •Macerator pump •Sea Chest centralized raw water intake system •(4) 24V automatic bilge pumps •Emergency manual bilge pump •High water bilge alarm •Flojet AC fresh water pump •Headhunter 110V DC & 24V DC fresh water pump •PJR drinking water pump •(2) sump pumps •100 gallon stainless steel dedicated drinking water tank •400 gallon stainless steel fresh water tank •Torid 30 gallon stainless steel electric water heater •NuTone central vacuum system •Power System 110V air compressor •Engine room lead/foam sound insulation •220V high volume engine room blowers •24V bilge blowers •Proprietary baffled air inlet system •Watertight engine room door w/inspection port •Varnished teak bilge grating •AC & DC engine room lighting •CCTV camera

Hull & Construction

Marlow Yachts use the most modern materials and construction techniques including resin infusion, Dupont Kevlar, vinylester and epoxy resins with high density core materials, resulting in a hull, deck & superstructure with more strength and less weight than possible with conventional methods. While the foundation is a conventional semi-displacement form, Marlow utilizes proprietary "Velocijet Strut Keel" technology. This system uses twin strut keels that surround the propeller shafts in hydrodynamic fairings resulting in improved efficiency, tracking and stability. They also offer running gear protection, and modest propeller pockets keep draft to just 4 feet, 5 inches.

Exclusions

While every effort was made to list all pertinent included equipment aboard EMILIE, there are some personal belongings aboard. Prospective purchasers should assume any item not specifically mentioned herein will not convey at closing. Please refer any items in question to the listing broker.

Exclusions

EMILIE — MARLOW Page 12 of 18

Owner's personal belongings.

Disclaimer

The Company offers the details of this vessel or yacht in good faith but cannot guarantee or warrant the accuracy of this information nor warrant the condition of the vessel. A buyer should instruct his representatives, agents, or his surveyors, to investigate such details as the buyer desires validated. This vessel or yacht is offered subject to prior sale, price change, or withdrawal without notice.

EMILIE — MARLOW Page 13 of 18

PHOTOS

Flybridge



Flybridge Aft



Flybridge



Flybridge Controls



Helm



Port Looking Aft



EMILIE — MARLOW Page 14 of 18

Port Looking Forward



Foredeck



Foredeck



Aft



Aft



Aft Controls




EMILIE — MARLOW Page 15 of 18

Salon



Salon Wine Cooler



Salon Looking Aft



Pilothouse



Galley



Dinette



EMILIE — MARLOW Page 16 of 18

Helm



Controls



Master Stateroom




Master Stateroom



Master Bathroom



VIP Stateroom



EMILIE — MARLOW Page 17 of 18

VIP Stateroom



VIP Bathroom




Guest Stateroom



Guest Bath



Engine Room



EMILIE — MARLOW Page 18 of 18

CONTACTS

Andrey Shestakov, leading yacht broker of the sales department of Shestakov Yacht Sales Inc. Shestakov Yacht Sales Inc., the official representative of the Miami/Fort Lauderdale FL headquarters.

Contact details

Email:

Web: shestakovyachtsales.com/en/

andrey@shestakovyachtsales.com

Telephones

USA: +1(954)274-4435

Office hours

Monday - Saturday: 9:00 - 21:00 EDT

Sunday: closed

Address



Harbour Towne Marina, 850 NE 3rd St, STE 213, Dania, FL 33004