

## LADY J — WELLCRAFT

Builder: WELLCRAFT

Year Built: 2000

Model: Cruiser

Price: PRICE ON APPLICATION

Location: United States

LOA: 37' 0" (11.28m) Beam: 13' 0" (3.96m) Min Draft: 3' 4" (1.02m) Max Draft: 3' 4" (1.02m) Cruise Speed: 20 Kts. (23 MPH) Max Speed: 28 Kts. (32 MPH)

Our experienced yacht broker, Andrey Shestakov, will help you choose and buy a yacht that best suits your needs LADY J — WELLCRAFT from our catalogue. Presently, at Shestakov Yacht Sales Inc., we have a wide variety of yachts available on our sale's list. We also work in close contact with all the big yacht manufacturers from all over the world.

If you would like to buy a yacht LADY J — WELLCRAFT or would like help answering any questions concerning purchasing, selling or chartering a yacht, please call +1(954)274-4435

## TABLE OF CONTENTS

| TABLE OF CONTENTS                 | 2  |
|-----------------------------------|----|
| SPECIFICATIONS                    | 4  |
| Overview                          | 4  |
| Basic Information                 | 4  |
| Dimensions                        | 4  |
| Speed, Capacities and Weight      | 4  |
| Accommodations                    | 5  |
| Hull and Deck Information         | 5  |
| Engine Information                | 5  |
| DETAILED INFORMATION              | 6  |
| Walkthrough & Accommodations      | 6  |
| Salon                             | 6  |
| Galley                            | 6  |
| Master Stateroom & Ensuite Head   | 7  |
| Guest Accommodations              | 7  |
| Helm Station Electronics          | 7  |
| Electrical System                 | 8  |
| Deck, Hull & Cockpit              | 8  |
| Engines & Mechanical              | 9  |
| Engine Hours Disclaimer           | 9  |
| Exclusions                        | 9  |
| Disclaimer                        | 10 |
| PHOTOS                            | 11 |
| Stern portside profile            | 11 |
| Helm - Instrumentation            | 11 |
| Dinette with curved Settee, Table | 11 |
| Master Stateroom                  | 11 |
| Helm to starboard                 | 11 |

|   | Large U-Settee, Table - Cockpit               | 11 |
|---|---|----|
|   | Large Cockpit for entertaining, lounging      | 12 |
|   | Settee to port, Helm area                     | 12 |
|   | Cockpit forward                               | 12 |
|   | Cabin entrance                                | 12 |
|   | Main Cabin - spacious open plan               | 12 |
|   | Steps to Cabin                                | 12 |
|   | Settee converts to Guest Double Berth         | 13 |
|   | Galley to port                                | 13 |
|   | Galley - large Fridge / Freezer               | 13 |
|   | Electrical Panel                              | 13 |
|   | Master Stateroom Queen Berth                  | 13 |
|   | MSR to port                                   | 13 |
|   | MSR storage under berth                       | 13 |
|   | Head with VacuFlush toilet                    | 13 |
|   | Foredeck, Bow - walkthrough center windshield | 14 |
|   | Shower stall                                  | 14 |
|   | Manufacturer provided image: 3700 Martinique  | 14 |
|   | Portside forward profile                      | 14 |
| С | ONTACTS                                       | 15 |
|   | Contact details                               | 15 |
|   | Telephones                                    | 15 |
|   | Office hours                                  | 15 |
|   | Address                                       | 15 |
|   |   |    |

## SPECIFICATIONS

## Overview

The Wellcraft 3700 Martinique is a well styled boat with modern lines and a spacious interior. She has a mid-cabin floorplan with a roomy galley with microwave, enclosed head with separate shower, and plenty of storage. The forward stateroom has a privacy door and the aft berth is a double with privacy curtain. The dinette seats 4 comfortably. There is laminated cherry woodwork used throughout the cabin. Outside, the single-level cockpit provides seating for a small crowd with a sun lounge opposite the double-wide helm and a U-shaped settee aft. Additional features include a cockpit wetbar, a walk-thru windshield, electrically activated engine room hatch, transom door, and transom shower. Twin 385HP Mercruisers will cruise at 20 knots and top speed of 28-29 Knots.

## **Basic Information**

Category: CruiserSub Category: ExpressModel Year: 2000Year Built: 2000Country: United StatesVessel Top: Radar Arch and BiminiCockpit: Yes

## Dimensions

**LOA**: 37' 0" (11.28m)

**Beam**: 13' 0" (3.96m)

Min Draft: 3' 4" (1.02m)

Max Draft: 3' 4" (1.02m)

## Speed, Capacities and Weight

| Cruise Speed: 20 Kts. (23 MPH) | Max Speed: 28 Kts. (32 MPH) |
|--------------------------------|-----------------------------|
| Water Capacity: 57 Gallons     | Holding Tank: 35 Gallons    |

Fuel Capacity: 288 Gallons

### Accommodations

Total Cabins: 1

Total Berths: 2

Sleeps: 4

Total Heads: 1

## **Hull and Deck Information**

Hull Material: Fiberglass

Hull Configuration: Monohull

## **Engine Information**

Engines: 2

Manufacturer: Mercury Mercruiser

Model: Horizon 7.4 L

Engine Type: Inboard

Fuel Type: Gas/Petrol

## **DETAILED INFORMATION**

## Walkthrough & Accommodations

The Wellcraft 3700 Martinique is a very popular family express cruiser. The helm is to starboard with a love seat settee to port. There are 3 windshield windows and two wipers. The center windshield opens for walkover access to the bow. There is a fiberglass arch and a Bimini top on a stainless steel frame and a full enclosure of Isinglass. There is a port side sink wet bar and icemaker. There is a full wrap around guest seating in the cockpit with a table. The engine hatch opens electrically. A aft door opens to the very large molded in fiberglass swim platform.

The interior arrangement is a forepeak rope locker followed by a bow cabin with a double berth and an 18" round opening hatch. A closet is to starboard and Head entry to port and a privacy door to the Salon. From the Salon is also a Head entrance door with shower stall inside Head. Galley is located to portside with full counter, sink, storage, refrigerator/freezer, microwave. There is a U shaped lounge settee and table to starboard. An "L" shaped settee "Conversation Pit" aft converts to a double bed. The main electric panel is by the entry door.

## Salon

The C-shaped Dinette seats four comfortably. Corian tabletop and cherry cabinets.

- Off-white leather with black trim
- (5) cherry cabinets
- Table
- (2) opening ports
- Clarion 6-disc changer
- Air-conditioned

## Galley

The Galley is on the port side and has Corian countertops, ample cabinets and drawers in laminated cherry woodwork.

- GE Microwave
- Corian Counter tops
- 2-Burner Electric Kenyon Stove
- Single stainless sink
- Cruise-air with SMX II Control
- Full-size Norcold refrigerator

- (1) Opening port
- (3) drawers
- (6) Cabinets

### **Master Stateroom & Ensuite Head**

This spacious cabin has a centerline Queen berth, double hanging closets and drawers for ample storage. The cabin is finished in laminated cherry woodwork and designer fabrics, A large overhead hatch for natural light and ventilation.

- Hatch w/screen
- Two hanging cedar closets
- Four drawers under berth
- Queen size berth
- Cabinets for storage
- Cruise-air with SMX II controls
- Cherry wood décor
- Ensuite head
- Mirror

The Head is forward to starboard. VacuFlush toilet; sink with Corian countertop and separate stall shower.

- VacuFlush Head with holding tank
- Tan Corian counters
- Separate shower
- Tank Watch IV
- Full size mirror on door

## **Guest Accommodations**

Guest stateroom can be used as a seating area or turned into a double berth with privacy curtain.

- Off-white leather w/black trim seating
- Privacy Curtain
- (2) Opening ports
- L-shaped settee converts to queen berth
- Storage to port and starboard
- Air-conditioned

## **Helm Station Electronics**

- Chartplotter RC520
- Burlwood dash with complete instrumentation
- Danforth 6" Compass
- Raytheon ST60 Tridata
- Garmin 2010C Fish Finder
- Icom VHF Radio
- Clarion Stereo with Remote
- Windlass control
- Bennett Trim Tabs
- Guest Spotlight

## **Electrical System**

- Kohler 7.3kW Genset, 110v AC with less than 100 hours
- 30 amp 110/220v AC dockside power
- Twin power inlets

## Deck, Hull & Cockpit

#### **DECK & HULL**

- Bow rails
- Electronic Helm Seat / Companion Seat
- Bimini top
- Horn
- Bottom Painted 01/2014
- Dockside Cable TV, Fresh Water and Telephone Connections
- Sun Pad
- Radar Arch
- Swim Ladder
- Swim Platform
- Tilt Steering Wheel
- Transom Door and Shower
- Transom Storage
- Fiberglass Sole
- Anchor Rode
- Windlass
- Full Cover

### СОСКРІТ

- Carpeting
- Electronic engine room access

- Cockpit Lighting
- U-shaped seating to starboard and aft
- Sink
- Table
- Icemaker

### **Engines & Mechanical**

- Horizon 7.4 L Mercruiser Engines 385hp each; Freshwater Cooled
- Starboard engine replaced with used 2012 engine (250 hours)
- Port engine replaced with new 2013 short block (15 hours since new)
- All Exhaust Manifolds new 2014
- SMX II Air Conditioning System (Salon and MSR)
- Battery Charger
- Battery On/Off Switch
- Battery Parallel Switch
- Bilge Blower and Pumps
- Engine Room Lights
- Engine Synchronizer
- Fire Suppression System
- Fuel Crossover and Shut Off Valves
- Fuel Filters
- High-water Bilge Alarm
- High Engine Temp. Alarm
- Low Oil Pressure Alarm
- Hot Water Heater
- Hydraulic Steering
- Sea Water Strainers
- Guest Remote Spotlight
- (2) Windshield Washers/Wipers

## **Engine Hours Disclaimer**

Please note: Engine hours shown here are as of the original listing date and are an account of what the Listing Broker was told by the Owner and/or actual reading of the engine hour meters. The Broker cannot guaranty the accuracy of engine and/or genset hours. It is the responsibility of the Buyer and/or his Agent/Surveyor to verify engine/genset hours, as well as all other representations noted on the Listing Brochure.

## Exclusions


Owner's personal belongings.

### Disclaimer


The Company offers the details of this vessel or yacht in good faith but cannot guarantee or warrant the accuracy of this information nor warrant the condition of the vessel. A buyer should instruct his representatives, agents, or his surveyors, to investigate such details as the buyer desires validated. This vessel or yacht is offered subject to prior sale, price change, or withdrawal without notice.

## PHOTOS


Stern portside profile




### Dinette with curved Settee, Table




#### Helm to starboard




#### Helm - Instrumentation



#### Master Stateroom




#### Large U-Settee, Table - Cockpit




# Large Cockpit for entertaining, lounging


#### Settee to port, Helm area




Cockpit forward




#### Main Cabin - spacious open plan






#### **Cabin entrance**




#### **Steps to Cabin**




#### **Settee converts to Guest Double** Berth


#### Galley - large Fridge / Freezer




#### **Master Stateroom Queen Berth**




#### MSR storage under berth




#### Galley to port




#### **Electrical Panel**



#### MSR to port




#### Head with VacuFlush toilet



**Andrey Shestakov** ShestakovYachtSales.com/en


### Shower stall Fo




## Foredeck, Bow - walkthrough center windshield



### Manufacturer provided image: 3700 Martinique



### Portside forward profile



## CONTACTS

Andrey Shestakov, leading yacht broker of the sales department of Shestakov Yacht Sales Inc. Shestakov Yacht Sales Inc., the official representative of the Miami/Fort Lauderdale FL headquarters.

## **Contact details**

Email: andrey@shestakovyachtsales.com Web: shestakovyachtsales.com/en/

## Telephones

USA: +1(954)274-4435

## **Office hours**

Monday - Saturday: 9:00 - 21:00 EDT

Sunday: closed

## Address



Harbour Towne Marina, 850 NE 3rd St, STE 213, Dania, FL 33004