

MARATHI — BREWER



Builder: BREWER

LOA: 42' 0" (12.80m)

Year Built: 1984

Beam: 13' 6" (4.11m)

Model: Cruising Sailboat

Price: PRICE ON APPLICATION

Location: United States

Our experienced yacht broker, Andrey Shestakov, will help you choose and buy a yacht that best suits your needs **MARATHI — BREWER** from **our catalogue**. Presently, at **Shestakov Yacht Sales Inc.**, we have a wide variety of yachts available on **our sale's list**. We also work in close contact with all the big **yacht manufacturers** from all over the world.

If you would like to buy a yacht **MARATHI — BREWER** or would like help answering any questions concerning purchasing, selling or chartering a yacht, please call **+1(954)274-4435**

TABLE OF CONTENTS

TABLE OF CONTENTS	2
SPECIFICATIONS	3
Overview	3
Basic Information	4
Dimensions	4
Speed, Capacities and Weight	4
Accommodations	4
Hull and Deck Information	5
Engine Information	5
PHOTOS	6
CONTACTS	8
Contact details	8
Telephones	8
Office hours	8
Address	8

SPECIFICATIONS

Overview

In the early 1980's, a group of 10 or so very knowledgeable yachtsmen whom had been sailing Whitby's 42 went to Ted Brewer and had the boat redesigned. The design changes included substituted a cutter rig instead of the Whitby's ketch rig, adding a Brewer bite to the keel resulting in a long fin keel with a skeg-hung rudder, adding a very well designed centerboard. In addition to the visible changes, the boats were re-engineered. The hulls are lighter and stronger, and the weight savings were used to increase ballast and stability.

Today this same magnificent boat has been refitted with all of the modern technologies and amenities. MARATHI is ready to take your friends and family on the cruises that you have always dreamed of.

MARATHI has all of the comforts of modern day and can easily support all of your electronic needs and wants. The Navigation station has been completely redone using a Dell desktop computer as the control center to it all, with use of the autopilot it is possible to sail the Boat from the Navigation station below deck, above deck comes with all new top end equipment that any mariner would dream of.

Equipped with:

- **Raymarine RL72, 24 mile radar**
- **AIS, 19"Viewsonic Monitor- Chart-plotter**
- **SSB/Ham ICOM M802 offshore radio and the ICOM M502VHF with command MIC that is accessible in the cockpit**
- **8 X 125 amp Trojan Marine batteries**
- **XANTREXXM 1800 power Inverter**
- **40 amp charger**
- **440 Watt Solar panels**
- **4.5KW MASE diesel Generator-with less than 80hours**
- **New Webasto 16000btu AC with heat**
- **A SEAFROST refrigeration system with a very large storage area**
- **2 X 110gallon water tanks with a 48GPD Water-maker**
- **Custom 10X8 enclosure with new curtains**
- **full Stainless Steel safety rails all around**
- **electric sheet winches**
- **New Mainsail**
- **New Zodiac WAVE aluminum floor dinghy with a 6HP Tohastu 4-stroke**
- **Maxwell windlass and 225ft chain**
- **YANMAR, 4JHE-TE 75HP engine with 1485 hours**
- **17" MAX prop that greatly increases efficiency.**

- **120 gallon fuel capacity with 2 X 60 Gallon tanks.**
- **New PSS shaft seal**
- **New Lewmar hatches**

The only thing MARATHI is missing: is YOU!!!

Boat Name MARATHI **Specs** Keel: Centerboard **Dimensions** LOA: 42 ft 0 in Beam: 13 ft 6 in **Engines** Engine 1: Engine Brand: YANMAR Engine Model: 4JHE-TE Engine Type: Inboard Engine/Fuel Type: Diesel Engine Hours: 1485 Engine Power: 75 HP **Tanks** Fresh Water Tanks: 2 Aluminum (120 Gallons) Fuel Tanks: 2 Aluminum (65 Gallons) **Accommodations** Number of single berths: 2 Number of twin berths: 2 Number of double berths: 1 Number of cabins: 2 Number of heads: 2 **Electrical Equipment** Electrical Circuit: 110V

Basic Information

Category: Cruising Sailboat

Model Year: 1984

Year Built: 1984

Country: United States

Dimensions

LOA: 42' 0" (12.80m)

Beam: 13' 6" (4.11m)

Speed, Capacities and Weight

Water Capacity: 240 Gallons

Fuel Capacity: 130 Gallons

Accommodations

Total Cabins: 2

Total Berths: 5

Total Heads: 2

Hull and Deck Information

Hull Material: Fiberglass

Hull Finish: Aluminum

Engine Information

Engines: 1

Manufacturer: Yanmar






Model: 4JHE-TE

Engine Type: Inboard

Fuel Type: Diesel

PHOTOS





CONTACTS

Andrey Shestakov, leading yacht broker of the sales department of Shestakov Yacht Sales Inc. Shestakov Yacht Sales Inc., the official representative of the Miami/Fort Lauderdale FL headquarters.

Contact details

Email: **andrey@shestakovyachtsales.com**

Web: shestakovyachtsales.com/en/

Telephones

USA: **+1(954)274-4435**

Office hours

Monday – Saturday: **9:00 - 21:00** EDT

Sunday: **closed**

Address



Harbour Towne Marina, 850 NE 3rd
St, STE 213, Dania, FL 33004