

SEA E O — CRUISERS YACHTS

Builder: Cruisers Yachts

Year Built: 2005

Model: Cruiser

Price: PRICE ON APPLICATION

Location: United States

LOA: 46' 0" (14.02m)

Beam: 14' 0" (4.27m)

Max Draft: 3' 6" (1.07m)

Cruise Speed: 25.200311018 Kts. (29 MPH)

Max Speed: 29.545192228 Kts. (34 MPH)

Our experienced yacht broker, Andrey Shestakov, will help you choose and buy a yacht that best suits your needs **SEA E O — Cruisers Yachts** from **our catalogue**. Presently, at **Shestakov Yacht Sales Inc.**, we have a wide variety of yachts available on **our sale's list**. We also work in close contact with all the big **yacht manufacturers** from all over the world.

If you would like to buy a yacht SEA E O — Cruisers Yachts or would like help answering any questions concerning purchasing, selling or chartering a yacht, please call +1(954)274-4435

TABLE OF CONTENTS

TABLE OF CONTENTS	2
SPECIFICATIONS	5
Basic Information	5
Dimensions	5
Speed, Capacities and Weight	5
Accommodations	5
Hull and Deck Information	6
Engine Information	6
DETAILED INFORMATION	7
OVERVIEW	7
ACCOMMODATIONS & MAIN SALON	7
GALLEY & DINING AREA	9
Electronics	9
ELECTRICAL/MECHANICAL EQUIPMENT	10
HULL & DECK	11
Exclusions	11
Disclaimer	11
PHOTOS	12
PORT BOW	12
PORT STERN	12
PORT STERN 2	12
SWIM DECK	12
STARBOARD STERN	12
SPOTLIGHT	12
FOREDECK/SUNPADS	12
FOREPEAK	12
WINDLASS/FENDER STORAGE	13
HELM	13

HELM INSTRUMENTS	13
HELM CONTROLS	13
SECURITY CAMERA	13
COCKPIT LOUNGE	13
COCKPIT LOUNGE 2	13
FOREDECK WALK THROUGH	13
ARCH ELECTRONICS	14
RAYMARINE E-120- & E-80	14
RAYMARINE E-120	14
RAYMARINE E-80	14
VOLVO ENGINE HOURS <650	14
AUTO PILOT	14
AFT COCKPIT SEATING	14
SALON STARBOARD	14
CUSTOM CHERRY WOOD TABLE (CONVERTIBLE)	15
SALON FORWARD	15
CHERRY WOOD TABLE 2	15
GALLEY	15
TOASTER OVEN	15
COFFEE MAKER	15
MASTER STATEROOM BERTH	15
MASTER STATEROOM BERTH 2	15
MASTER SR HEAD-VANITY-SHOWER	16
MASTER SR VANITY	16
MASTER SR HEAD	16
FORWARD STATEROOM ENTRY	16
FORWARD STATEROOM	16
FORWARD SR HEAD/SHOWER	16
STARBOARD BOW	16

VESSEL DIAGRAM	16
CONTACTS	17
Contact details	17
Telephones	17
Office hours	17
Address	17

SPECIFICATIONS

Basic Information

Category: Cruiser

Model Year: 2005

Country: United States

Cockpit: Yes

Dimensions

LOA : 46' 0" (14.02m)	Beam : 14' 0" (4.27m)
Max Draft : 3' 6" (1.07m)	Clearance : 13' 1" (3.99m)

Speed, Capacities and Weight

Cruise Speed: 25.200311018 Kts. (29 Max Speed: 29.545192228 Kts. (34 MPH)

Water Capacity: 95 Gallons

Holding Tank: 50 Gallons

Sub Category: Express

Year Built: 2005

Vessel Top: Hardtop

Fuel Capacity: 400 Gallons

Accommodations

Total Cabins: 3

Total Berths: 2

Sleeps: 4

Total Heads: 2

Hull and Deck Information

Hull Material: Fiberglass

Deck Material: Fiberglass

Hull Color: WHITE

Engine Information

Engines: 2

Model: TAMD75EDC

Engine Type: Inboard

Manufacturer: Volvo

Fuel Type: Diesel

DETAILED INFORMATION

OVERVIEW

'Sea-E-O' is a beautiful 'Captain Maintained' Cruisers 460 Express Yacht equipped with the best options available. Her features include upgraded Volvo diesels, optional hard top, optional VIP arrangement, state-of-the-art electronics, satellite system and much more. She has very low hours (Volvo 480 HP diesels and optional bow thruster.

'Sea-E-O' includes features of much larger yachts including full-beam midcabin, separate head and full shower in master suite, expansive salon and entertaining areas on deck, and generous mechanical access. Cruisers Yachts are well known for their voluminous interiors, excellent performance and innovative designs and 'Sea-E-O' is no exception. Powerboat guide gives the Cruisers 460 Express Yacht great praise as noted below: "Luxury sport cruiser with maxi-volume interior offers express-boat versatility with motoryacht comforts. Opulent cabin accommodations include full-sized master stateroom (with separate private head and shower), vast salon with crescent-shaped dinette/sofa, open-plan galley with Corian counters, and generous storage. Note high-gloss cherry cabinetry, posh upholstery. Extended swim platform can support PWC. Bi-level cockpit seats 8-10 guests in comfort..

Owner is motivated so schedule a viewing and bring on an offer.

ACCOMMODATIONS & MAIN SALON

Entering the salon, one finds an open and bright area with custom lighting not typical of most express yachts. The 460 Express has lots of head room and an expansive salon with upgraded surround sound for entertaining or just relaxing. The galley is located to port and is fully functional with all of the appliances and amenities needed to prepare gourmet meals. Adjacent to galley within the salon is a large, ultra-leather settee and dinette. A multilighted beverage locker and entertainment center is located forward of the settee. The cherrywood cabin sole throughout is a synthetic mar resistant flooring, plus cherry wood upgrades are in staterooms and heads.

Moving forward from the salon, the forward private VIP stateroom includes the optional layout with large berth to starboard and the single berth to port in the V arrangement. Private access to the VIP head is provided to port with day head access provided from the salon.

The master suite is situated amidships just aft of the salon. The master suite is full-beam and includes a queen island berth, large vanity, and separate head and shower stall.

Moving up and on deck seating is provided to port of the helm and via a large wrap-around settee and table aft and to port. The wet-bar with refrigerator, icemaker is located just aft of the helm along with the flat panel TV. Cruisers provides access to the foredeck via molded steps and a walk-through windshield not found on many other express yachts. This makes handling lines or just lounging on the sun pads a breeze.

FORWARD VIP STATEROOM

- Large offset berth to starboard.
- Single berth to port.
- Private access to Head.
- Sharp Flat panel TV.
- Blaupunkt DVD/CD/Stereo/MP3.
- Hanging Locker to Starboard.
- Large head with private and salon access.
- Upgraded Techma head.
- Corian countertops.
- Holding tank monitor.
- Vanity/sink with designer fixtures.

MASTER STATEROOM

- Large vanity with lots of storage.
- Separate head and shower stall.
- Upgraded Techma head.
- Offset queen island berth.
- Flat Screen TV.
- Security Monitor.
- Blaupunkt DVD/CD/Stereo/MP3.
- Two (2) hanging lockers.

SALON *Custom interior upholstery with large L shaped settee with plenty of storage.*

- Custom cherry-wood table with two table tops and seating for six. Built is stools with storage and a bar stool.
- Satellite TV.
- Sharp Flat panel TV.
- Multi lighted Beverage Locker.
- SIRUS Radio & Clarion Stereo/CD/Sat ready.
- Hatches for easy mechanical access.

GALLEY & DINING AREA

The galley is located to port and is fully functional with all of the appliances and amenities needed to prepare gourmet meals. Storage is expansive making it easy to provision for extended cruises.

- Princess flat-surface cook-top.
- Corian countertops.
- Sharp Carousel Microwave/ Convection oven.
- Tons of storage.
- Spacemaker coffeemaker, toaster and can opener.
- Stainless steel sink.
- Designer fixtures.
- Dual Voltage Refrigerator/freezer.
- Cherry wood synthetic mar resistant flooring.

Electronics

Electronics are state-of-the-art and include all components necessary for safe and comfortable cruising. All are ergonomically positioned for easy viewing and use.

- Raymarine E-120 Multifunction display.
- Raymarine ST 8001 Autopilot.
- Raymarine 48 mi open array radar.
- Raymarine 215 DSC VHF.
- Raymarine 240 Modular display.
- ST 60 Plus Depth Finder
- Switch-Seatalk HS Radio.

- WIFI
- Bowthruster.
- Volvo Electronic diagnostic displays (2).
- Volvo Electronic engine controls.
- Volvo Sea Key system.
- Security Camera with stateroom monitor.
- Lighting with dimmers throughout
- Jabsco Spotlight with Remote.
- Bilge Alarm.
- Depth Sounder.
- Plastimo Compass.
- Swivel helm chair.
- Hardtop skylights (blue)

ELECTRICAL/MECHANICAL EQUIPMENT

ELECTRICAL *Dockside electrical service is provided via single 50 amp service. Power in generated underway by 9KW Onan EQD generator a with soundshield for quiet operation.*

- Onan model MDKAV 56700928 three cylinder inline, four cycle, 9 KW (@ 1800 rpm) marine diesel generator
- Glendinning Cable Master System
- (4) #31 deep cycle maintenance batteries
- (2) Intelipower marine chargers (model PD 2050 & PD 2150) and a Guest charge isolator
- 2 Abyss Underwater Multicolor Lighting with remote control

MECHANICAL Twin Volvo model TAMD 75 PB, high performance series, six cylinder inline, four cycle, single turbocharged 480 HP (@ 2600 rpm) marine diesel engines (<640 hours)

Engine access is provided via a large electronically actuated hatch in the cockpit.

- Thermostatically controlled fresh water cooling systems using sea water cooled heat exchangers, engine oil coolers and gear oil coolers
- Separate 12V starting and alternator charging systems with Volvo EDC engine control systems
- ZF model 280 IV, 1.77:1 reduction, V drive marine gears (unit serial #s 20047945/port and 20047940/starboard) coupled to single section 2" diameters shafts using Strong dripless shaft log glands

HULL & DECK

HULL & DECK *Cruisers engineers thoughtful deck design makes handling lines and accessing ground tackle and gear a joy.*

The foredeck is sleek and uncluttered as ground tackle and windlass is located below a flush-mounted hatch. Access to the foredeck is provided via side decks and a clever walk-through windshield. The enormous cockpit with custom Plasdeck Outdoor Decking provides seating and comfort for many owners and guests. All amenities are provided on deck including wet-bar, refrigerator/icemaker, flat panel TV, and large table.

The extended swim platform with is large enough to accommodate a tender or PWC.

- Aybyss Underwater Multicolor Lighting w/ remote control illuminates up to 100'
- Walk-through to Foredeck
- Sun pads on foredeck.
- Cockpit enclosed with strata-glass.

Exclusions


Owner's personal belongings.

Disclaimer


The Company offers the details of this vessel or yacht in good faith but cannot guarantee or warrant the accuracy of this information nor warrant the condition of the vessel. A buyer should instruct his representatives, agents, or his surveyors, to investigate such details as the buyer desires validated. This vessel or yacht is offered subject to prior sale, price change, or withdrawal without notice.

PHOTOS






STARBOARD STERN




FOREDECK/SUNPADS




PORT STERN




SWIM DECK



SPOTLIGHT




FOREPEAK




WINDLASS/FENDER STORAGE

HELM


HELM INSTRUMENTS




SECURITY CAMERA




COCKPIT LOUNGE 2




HELM CONTROLS



COCKPIT LOUNGE




FOREDECK WALK THROUGH




ARCH ELECTRONICS

RAYMARINE E-120- & E-80



RAYMARINE E-120




VOLVO ENGINE HOURS <650


AFT COCKPIT SEATING




RAYMARINE E-80




AUTO PILOT



SALON STARBOARD




CUSTOM CHERRY WOOD TABLE (CONVERTIBLE)




CHERRY WOOD TABLE 2


SALON FORWARD




TOASTER OVEN




MASTER STATEROOM BERTH




GALLEY



COFFEE MAKER




MASTER STATEROOM BERTH 2



Andrey Shestakov ShestakovYachtSales.com/en

MASTER SR HEAD-VANITY-SHOWER


MASTER SR VANITY




FORWARD STATEROOM ENTRY




MASTER SR HEAD




FORWARD STATEROOM




STARBOARD BOW



FORWARD SR HEAD/SHOWER



VESSEL DIAGRAM



CONTACTS

Andrey Shestakov, leading yacht broker of the sales department of Shestakov Yacht Sales Inc. Shestakov Yacht Sales Inc., the official representative of the Miami/Fort Lauderdale FL headquarters.

Contact details

Email: andrey@shestakovyachtsales.com Web: shestakovyachtsales.com/en/

Telephones

USA: +1(954)274-4435

Office hours

Monday - Saturday: 9:00 - 21:00 EDT

Sunday: closed

Address



Harbour Towne Marina, 850 NE 3rd St, STE 213, Dania, FL 33004