

RAINMAKER — HORIZON

Builder: HORIZON

Year Built: 2007

Model: Motor Yacht

Price: PRICE ON APPLICATION

Location: United States

LOA: 76' 0" (23.16m) Beam: 19' 0" (5.79m) Max Draft: 6' 2" (1.88m) Cruise Speed: 18 Kts. (21 MPH)

Our experienced yacht broker, Andrey Shestakov, will help you choose and buy a yacht that best suits your needs **Rainmaker — HORIZON** from **our catalogue**. Presently, at **Shestakov Yacht Sales Inc.**, we have a wide variety of yachts available on **our sale's list**. We also work in close contact with all the big **yacht manufacturers** from all over the world.

If you would like to buy a yacht **Rainmaker** — **HORIZON** or would like help answering any questions concerning purchasing, selling or chartering a yacht, please call **+1(954)274-4435**

TABLE OF CONTENTS

TABLE OF CONTENTS	2
SPECIFICATIONS	4
Overview	4
Basic Information	4
Dimensions	4
Speed, Capacities and Weight	4
Accommodations	4
Hull and Deck Information	5
Engine Information	5
DETAILED INFORMATION	6
Vessle Walkthrough	6
Main Deck	6
Galley	6
Staterooms	7
Heads	8
Skylounge	8
Navigation Instrumentation	9
Upper Boat Deck	10
Interior	10
Exterior Deck and Equipment	10
Hull and Main Structure	11
Electrical	11
Engine Room	12
Propulsion and Steering System	13
Plumbing System	14
Tender	14
Exclusions	14
Disclaimer	14

i.

PHOTOS	15
CONTACTS	19
Contact details	19
Telephones	19
Office hours	19
Address	19

SPECIFICATIONS

Overview

This 2007 Enclosed Bridge has been Captain Maintained and kept in Fresh Water since new.

Waxed regularly with low hours, 250, with all the extras. This vessel is ready to cruise.

Upgraded audio visual, bow and stern thrusters, 3 control stations and kept in Palm Beach condition.

Basic Information

Category: Motor Yacht	Model Year: 2007
Year Built: 2007	Country: United States
Fly Bridge: Yes	Cockpit: Yes

Dimensions

LOA: 76' 0" (23.16m)

Beam: 19' 0" (5.79m)

Max Draft: 6' 2" (1.88m)

Speed, Capacities and Weight

Cruise Speed: 18 Kts. (21 MPH)	Displacement: 121200 Pounds
Water Capacity: 400 Gallons	Fuel Capacity: 1930 Gallons

Accommodations

Total Cabins: 3

Crew Cabin: 1

Hull and Deck Information

Hull Material: Fiberglass

Engine Information

Engines: 2

Manufacturer: Caterpillar

Model: C-18

Engine Type: Inboard

Fuel Type: Diesel

DETAILED INFORMATION

Vessle Walkthrough

The upper deck features the enclosed skylounge with interior stairs to the main deck. The skylounge features the complete helm station with two Stidd helm seats, a leather settee with hi-lo teak table, a settee to port with stereo cabinet and hi-lo TV. Aft through a Trend stainless steel framed door with hide-away screen is the boat deck. The boat deck area has a settee facing aft for optimal viewing with teak table, a custom cabinet for the beverage refrigerator, sink and electric BBQ, stairs (with hatch) leading down to the aft deck, and power rotating davit. The boat has been very well cared for, kept in fresh water and waxed. It has also been lightly used with a total of 250 hours.

Main Deck

- covered aft deck
- swim platform
- built in settee with hi-lo teak table
- custom wet bar
- port control station
- teak decks
- rich designer interior
- Entertainment cabinet
- seating area with 2 sofas and 3 chairs
- large galley with interior stairs to skylounge
- black granite countertops with a buffet bar
- full size U-shaped dinette

Galley

- SUBZERO 700 TCI/RH/120V refrigerator with two freezer drawers
- Fisher & Paykel DS603BK dishwasher
- G.E. Profile JT912SK/120V microwave
- G.E. Profile full size electric cook top with exhaust blower above
- G.E. JRP20BJBB/220V oven
- Stainless steel sink (Blanco) with garbage disposal (G.E.GFC325F/120V,1/3HP)
- Broan 1055 trash compactor
- Teak and holly flooring
- Storage cabinets
- Amplified by saloon stereo
- CRS6-Two speakers

- 2 main deck doors to walk around
- Lazy susan style pots and pans storage
- Granite counter tops and granite floor
- Country kitchen dinette with two extra chrome stools

Staterooms

MASTER STATEROOM

- Custom bound carpet
- High-density foam mattress with custom bedding covers
- Covered bed headboard
- King size, wood bed frame with drawers for storage
- Makeup table
- AMSEC safe
- Escape hatch
- Two heads with shower and tub in between
- Separate DirectTV satellite receiver
- TV cabinet
- Sony KDL32-S2000 TV
- Yamaha DVRS-150 stereo
- CRS6-Two stereo
- Panasonic phone system
- Cedar lined, hanging locker cabinets with locking door
- 4 elliptical portlights

VIP STATEROOM

- Custom bound carpet
- High-density foam mattress with custom bedding covers
- Wood bed frame
- Covered headboard
- TV cabinet
- Cedar lined, hanging locker cabinets
- Sharp LC15SH4U 15" TV
- Yamaha DVS5750 stereo with cabin speakers
- Panasonic phone system
- 4 portlights

GUEST STATEROOMS

- Custom bound carpet
- High-density foam mattress with custom bedding covers
- Wood bed frames

- Headboard with mirrored back walls
- TV cabinets
- Cedar lined, hanging locker cabinets
- Sharp LC15SH4U 15" TV
- YamahaDVS5750 stereo
- Panasonic phone system

CREW AREA

- Custom bound carpet
- High-density foam mattress with custom bedding covers
- Headboard with mirrored back walls
- 15" TV
- TV cabinets
- Cedar lined, hanging locker cabinets
- Wood bed frames
- GE WSXH208AWW washer/dryer
- U-Line 29R 110V/Black refrigerator
- GE JE740BK microwave
- Panasonic phone system

Heads

- Master head with two HEADHUNTER toilets
- Grohe Fixtures
- HEADHUNTER toilet system in all heads
- Granite counter top and back splash in all heads
- Marble floors in all heads
- Inlaid sink with curved wood face
- Seamless polyurethane finish in all heads
- Towel bars, rings, cup holders, brush for all heads
- Ventilation blower for each head

Skylounge

Enclosed skylounge with interior stairs to the main deck.

Skylounge features:

- Complete helm station
- 3 x 15" Compact Designs display screens
- Two Stidd helm seats
- Leather settee with hi-lo teak table

- Settee to port with stereo cabinet and hi-lo TV
- Sony KDL-26S2000 26" TV
- Yamaha RXV-659 stereo with speakers
- Automatic electric cut-off switch safety for barbecue grill
- Integral stainless steel handrails around bar unit
- Indirect lighting system under wet bar and seats
- Curved stairway from back deck to flybridge with teak steps
- Stainless steel sliding hatch on aft stairway, teak steps on stairway
- Oversized drains with strainers on each corner of flybridge deck with internal overboard drains
- Chrome plated BUELE air horns
- Flag staff on back of flybridge
- Heavy-duty SPEICH stainless steel wipers with wiper washer system
- Variable speed control on each windshield wiper

Navigation Instrumentation

- Furuno Nav Net (2)
 - Furuno XN8/3.5 radar scanner #1
 - Furuno XN20AF/6.5 radar scanner #2
- 3 x 15" Compact Designs display screens
- Simrad AP25 autopilot
- Furuno GP-32 GPS#1
- Furuno FA-150 AIS GPS#2
- Furuno RD-30 depth/speed wind
- Airmar 235-LMSE depth transducer
- Speich wiper control
- Hydautic trim tabs
- CAT electric displays
- Simrad AP25 autopilot
- Trac digital stabilizer system
- Uniden Um-625CBK autopilot
- Danforth C580CA DC24V compass
- DANFORTH magnetic compass
- Elbex CC TV monitor system with 4 black and white cameras
- Full set engine gauges at pilothouse and engine room
- International navigation lights Sashin search light and Morse dock lights
- TANK TENDER fuel and water management system
- BCS trim tab indicate panel
- American bow and stern thruster
- Tauk tender fuel and water gauge

Upper Boat Deck

The boat deck has a settee facing aft for optimal viewing with teak table, a custom cabinet for the sink and aftermarket BBQ, stairs leading to the aft deck and power rotating davit.

- Nonskid deck
- Wet bar including sink, Isotherm ice maker & Profire S.S. barbeque unit

Interior

- Semi-gloss wood finish
- Interlocking vinyl-ceiling panels throughout
- Wood floor pilothouse and galley
- Italian high-quality door locks and cabinet door locks
- CANTALUPI halogen ceiling lighting
- Leather dinette sofa
- Indirect lighting system under sofas, beds, curtain valances
- All stairways with safety light system
- U-LINE icemaker or refrigerator
- Interior stairwell to rear quarters in aft saloon
- No door bottom thresholds except heads and crew doors
- Interior halogen 28V bulbs
- LED rope lights for interior step lights
- 4 fire extinguishers in recessed lockers

Exterior Deck and Equipment

- Nonskid main deck
- Teak standard on swim step & stairs
- High bulwark with flush mounted deck lights
- Fiberglass cap rail
- Stainless steel roller and chain stopper for anchor chain
- Vertical hydraulic anchor winch "Maxwell VWC3500"
- Stainless steel 130 lb. anchor
- High tensile 250 feet anchor chain
- Freshwater anchor chain wash down
- Heavy-duty S/S 2' handrail w/1-1/4" stanchions
- Stainless flag pole on bow rail
- Forward deck storage locker for fender and lines-L shaped for better access
- Forward deck seat with side lockers

- Sunbathing cushion on fwd. deck with drink holders
- Heavy-duty 316# stainless steel cleats and fairlead with rollers
- Frameless windows tinted tempered glass 10mm for windshield & 8 mm for side window
- TREND stainless steel sliding door with screen for main salon, self-locking, skybridge door TREND also
- Stainless steel portholes
- Two main deck side entrance doors
- Built-in shower with hot/cold water on swim platform
- Swimming ladder in folding storage well
- Back deck seat with drink holders
- Back deck teak dining table
- Solid stainless steel rub rail around upper hull side
- Fiberglass rub rail with stainless steel cap on lower hull side
- Stainless steel handrails on back deck stairs
- Two zinc anodes on transom
- SUNBRELLA canvas covers for flybridge, helm seats, aft deck seat, windshield, sun pad forward cushion and seat
- 2" stainless steel rails around swim platform at stern
- SUNBRELLA exterior cushions
- Internal boat hook holders on back deck
- Two S/S support posts for upper aft deck
- Exterior LED step lights
- FRP rub rail S/S cap

Hull and Main Structure

- White gelcoat finish
- One-piece hull lamination and longitudinal stringers
- Hull, deck and superstructure built with licensed SCRIMP process for high strength and less weight
- Fiberglass solid hull bottom
- High-density foam cored construction above water line
- Stringers with high density foam coring
- Foam cored components all properly bonded to hull
- Strong collision bulkhead structure for extra safety
- International brand anti-fouling bottom paint, with anti-osmosis treatment

Electrical

- 110 or 220 volt electrical supply from generator or shore power
- Two GELNDINNING shower power cable masters 50amp with 75' cable each

- Extra shore power plugs in fwd. deck
- Color-coded wiring for easy identification
- Two Northern Lights 25kw generators with sound shields
- Fiberglass water/exhaust silent separator for generators
- TRACE 4k SW 4024 inverter/120 amp battery charger (total 2 units)
- GUEST battery switch (vapor proof)
- All batteries replaced in 2011
- Four engine start batteries
- Separate 120 AH starting battery for generator
- All batteries enclosed with boxes and cover
- Main electric panel includes AC & DC circuit breakers
- 24 volt DC monitoring and main circuit breaker panel
- AC volt duplex receptacles located throughout including engine room
- VIMAR switches for lighting system
- GFI protection for AC required outlets
- Indirect lighting under valance in salon, staterooms, pilothouse and galley
- Seatel Coastal 24 satellite TV antenna on top of radar arch
- 24 volt to 12 volt converter
- PANASONIC PBX telephone with intercom feature, with outlets in salon, pilothouse, master stateroom, VIP stateroom
- Exterior connector for shore phone and cable TV
- Electrolysis bonding system
- CO2 & smoke detector
- Dimmer system for halogen light D/C aft deck
- Dimmer system for halogen light A/C salon, master and VIP cabins
- Sub panel design in each zone for electrical distribution
- Charles ISO boost transformer 50A x 2

Engine Room

- Engine room clean design with finish, floor in diamond aluminum deck plates
- White engine room overhead ceilings
- Double sound and heat insulated with and lead combination
- Stainless steel overhead grab rail on each side of engine
- Engine room AC fluorescent lights and DC dome lights
- Four engine compartment blowers (two AC & two DC)
- DELTA "T" engine room de-mister filters
- JSD-90L, 450W, 110/220V, 50/60HZ E/R ventilation blower (intake)
- GIANNESCHI C503LG DC24V E/R ventilation blower (outtake)
- One FIREBOY automatic/manual fire extinguisher in engine room
- Engine mounts on one-piece white paint steel channels

- Engine alarm system for low oil pressure and high water temperature
- High-volume AC fresh water pressure pump and one DC pump for back up
- Fresh-water hose for filling engine and generator expansion tank
- Aluminum fuel tanks with electric gauges
- Heavy-duty insulated engine room door, safety-opening handle on engine room side
- Engine gauges on top of engine, can be seen by Elbex camera
- Village watermaker
- MARINE AIR 6 Ton x2 stage 230V AC 60Hz air conditioning
- MARINE AIR PS700-3.5 1/3 HP 230V/50-60Hz A/C seawater cooling pump
- MARINE AIR P711/230VAC/60 Hz A/C circulation pump
- NUTONE central vacuum cleaner

Propulsion and Steering System

- Twin CATERPILLAR C18 1000HP/2300RPM diesel engines with reduction gears
- Dual RACOR 75/1000 MA fuel filters/water separator, each engine
- RACOR 500 MA fuel filter on generator
- Reduction gear ZF 550A
- AQUAMET HS 22# stainless steel shafts
- KCA AL 40"*36.5"*4B*0.8 high performance 4 blade propellers
- Main and intermediate bronze struts with backing plates
- Shaft and rudder packing glands with maintenance free TIDE STRONG seals
- Under water exhaust system for engine with mufflers
- HYNAUTIC power steering system
- Custom steering wheel at helm
- Stern controls
- Stainless steel emergency tiller
- Hydraulic AMERICAN BOW THRUSTER 38 hp
- ABT 38 HP stern thruster
- Three control stations one in Skylounge and one in cockpit
- 30' remote control wired portable command station
- HYNAUTIC heavy-duty trim tabs with indicators
- KLG 1500 mm fuel tank visual side gage
- PVC transparent hose fuel tank visual side gage
- WEMA DC 12V electronic fuel tank gage
- Tank Tender fuel & water tank baroscope
- RACOR 79/1000MAV2 engine fuel filter & separator
- RACOR 500MA Genset fuel filter & separator
- GIANNESCHI CP32/DC24V fuel transfer pump
- GROCO GHS-15-24/DC 24V lub. oil change system

Plumbing System

- 100 gallon holding tank with macerator pump
- "Y" valve for holding tank dockside pump out
- Holding tank level indicator
- Sump pumps for shower rooms
- Marine grade lines for fresh water system
- Two 20-gallon water heaters
- Fiberglass water tanks
- Five electric RULE bilge pumps
- High water bilge alarm
- Color-coded piping system for easy identification
- Bilge air circulation ventilation fans
- "TRIDENT HOSE" for engine exhaust
- Air compressor
- Back up air conditioning seawater cooling pump

Tender

- 2007 Avon Seasport 400DX with 50 Yamaha 4stroke
- 13 feet long
- Less than 20 hours


Exclusions


Owner's personal belongings.


Disclaimer

The Company offers the details of this vessel or yacht in good faith but cannot guarantee or warrant the accuracy of this information nor warrant the condition of the vessel. A buyer should instruct his representatives, agents, or his surveyors, to investigate such details as the buyer desires validated. This vessel or yacht is offered subject to prior sale, price change, or withdrawal without notice.

PHOTOS







CONTACTS

Andrey Shestakov, leading yacht broker of the sales department of Shestakov Yacht Sales Inc. Shestakov Yacht Sales Inc., the official representative of the Miami/Fort Lauderdale FL headquarters.

Contact details

Email: andrey@shestakovyachtsales.com Web: shestakovyachtsales.com/en/

Telephones

USA: +1(954)274-4435

Office hours

Monday - Saturday: 9:00 - 21:00 EDT

Sunday: closed

Address



Harbour Towne Marina, 850 NE 3rd St, STE 213, Dania, FL 33004