

UNNAMED — ALBEMARLE



Builder: ALBEMARLE LOA: 31' 0" (9.45m)

Year Built: 2013 **Beam**: 11' 0" (3.35m)

Model: Sport Fisherman **Max Draft**: 2' 10" (0.86m)

Price: PRICE ON APPLICATION Cruise Speed: 27 Kts. (31 MPH)

Location: United States **Max Speed**: 33 Kts. (38 MPH)

Our experienced yacht broker, Andrey Shestakov, will help you choose and buy a yacht that best suits your needs **Unnamed — ALBEMARLE** from **our catalogue**. Presently, at **Shestakov Yacht Sales Inc.**, we have a wide variety of yachts available on **our sale's list**. We also work in close contact with all the big **yacht manufacturers** from all over the world.

If you would like to buy a yacht **Unnamed — ALBEMARLE** or would like help answering any questions concerning purchasing, selling or chartering a yacht, please call **+1(954)274-4435**

TABLE OF CONTENTS

TABLE OF CONTENTS	2
SPECIFICATIONS	3
Overview	3
Basic Information	3
Dimensions	3
Speed, Capacities and Weight	3
Accommodations	3
Hull and Deck Information	4
Engine Information	4
DETAILED INFORMATION	5
Features	5
Manufacturer Provided Description	5
Standard Features	6
Engine & Cruise Info, Generator Info	7
Disclaimer	7
Exclusions	8
Disclaimer	8
PHOTOS	9
CONTACTS	15
Contact details	15
Telephones	15
Office hours	15
Address	15

Unnamed — ALBEMARLE Page **3** of **15**

SPECIFICATIONS

Overview

New but Leftover, this 310 Express, powered by twin 380hp Common Rail Cummins inboard engines (With Full Engine and Hull Warranties). Marlin tower with Buggy Top, Double spreader outriggers, Completely rigged for Inshore and Offshore fishing, but still with a Cabin that your wife will love. Transom fishbox, tuna door, In-deck fishbox, Mezzanine style cockpit seating, tackle storage, washdowns, 4 sided helm enclosure, single lever Electronic Engine controls, Westerbeake Generator, Heat/Ac in the cabin, Galley, enclosed Head/Shower, Full V- berth with upper bunks.

Basic Information

Category: Sport Fisherman Model Year: 2013

Year Built: 2013 Country: United States

Dimensions

LOA: 31' 0" (9.45m) **Beam**: 11' 0" (3.35m)

Max Draft: 2' 10" (0.86m)

Speed, Capacities and Weight

Cruise Speed: 27 Kts. (31 MPH) Max Speed: 33 Kts. (38 MPH)

Displacement: 15500 Pounds Water Capacity: 30 Gallons

Holding Tank: 30 Gallons **Fuel Capacity**: 325 Gallons

Accommodations

Total Cabins: 1 **Total Berths**: 4

Total Heads: 1

Unnamed — ALBEMARLE Page 4 of 15

Hull and Deck Information

Hull Material: Fiberglass

Engine Information

Engines: 2 Manufacturer: Cummins

Model: QSB5.9 380 HO Engine Type: Inboard

Fuel Type: Diesel

Unnamed — ALBEMARLE Page 5 of 15

DETAILED INFORMATION

Features

Electronics

- Radio Fusion MS-CD600 w/ aux input
- Compass lower helm and tower
- Cockpit Speakers
- CD Player

Inside Equipment

- Electric Bilge Pump (2) w/ automatic float switches & high water alarm
- Microwave Oven Haier
- Air Conditioning Reverse cycle w/ digital thermostat
- Electric Head w/ holding tank & Y-valve
- Heating Reverse cycle
- Hot Water Raritan 6 gallon electric
- Refrigerator Isotherm dual voltage unit w/ freezer
- Sea Water Pump for washdown & 30 gal livewell
- Battery Charger Professional Mariner, Promatic 50-3

Electrical Equipment

- Shore Power Inlet 30 amp connection & chord
- Generator Westerbeake 5.5 kw (38 hrs)

Outside Equipment/Extras

Cockpit Cushions - removable coaming bolsters, removable cockpit seat cushions

Manufacturer Provided Description

Created with the goal of satisfying both families and hardcore fishermen alike, the 310 Express with its smart layout has been designed from the waterline up to deliver superior offshore service. The centerline pod style helm features a raised pedestal captain's chair that provides great visibility and allows for plenty of topside seating and a smooth traffic pattern. The cockpit is exceptionally large for a 30 footer and is overly equipped with top of the line fishing features. With a beautifully decorated, fully outfitted cabin with accommodations for four, the 310 is the perfect choice for serious fishing in style.

Unnamed — ALBEMARLE Page **6** of **15**

Standard Features

- 30 amp, 110 V Dockside Wiring with Breakers
- 110 V Outlet in Engine Room
- AC/DC Electrical System with Breakers
- Aluminum Plate in Cockpit for Fighting Chair
- Anodized Aluminum Bow Rail
- Automatic Halon Fire Protection
- Professional Mariner Battery Charger
- Bilge Blowers
- Bilge Pumps (2)
- Bow Pulpit
- Bronze Flanged Seacocks
- Cabin Rod Storage
- Carbon Monoxide Alarm
- Cherry Cabinetry with Satin Finish
- Coast Guard Safety Kit
- Compass
- Dash Designed for Flush- Mounted Electronics
- Drink Holders
- Dual-Air Trumpet Horn
- Faucet Hooks for Pull-Out Faucets
- Forward Bow Hatch
- Four Flush-Mounted Rod Holders
- Fresh Water Washdown
- Full Instrumentation
- Full V-Berth with Cushions
- Galley with Solid Surface Countertop and Sink, Microwave, Refrigerator and Dinette Table
- Heavy Duty Vinyl Rub Rail with Stainless Steel Insert
- twin Pompanette pedestal mounted Helm Chair with Cushions
- High Water Alarm
- 6 gallon Electric Water Heater
- Hydraulic Engine Hatch Lift
- Hydraulic Steering
- Hydraulic Trim Tabs
- Insulated Livewell/Bait Box
- Locking Rod Storage Under Rigging Station
- Molded Fiberglass, Self-Draining Cockpit
- Navigation and Cockpit Lights
- Non-Skid Deck
- Powder-Coated Aluminum Windshield
- Prewiring for Electronics
- Propellers, 4 Blade (Nibral)

Unnamed — ALBEMARLE Page **7** of **15**

- Raw Water Washdown
- Rigging Station with Sink
- Shaft Zincs
- Single Lever Electronic Engine Controls
- Stainless Steel Bow, Stern and Spring Cleats
- Stainless Steel Hawse Pipes
- Stand Up Head with Shower
- Storage Under Bunks
- Tackle Storage
- Transom and In-Deck Fishboxes
- Transom Door
- Twin Hanging Bunks
- Windshield Wipers (3)
- Fresh Water Windshield Washers (3)
- Heavy duty Aluminum frame for Hardtop and tower
- Fiberglass hardtop with red/white/blue LED lighting
- White LED spreader lights
- Double spreader outriggers
- Marlin tower with upper control station and buggy top

Engine & Cruise Info, Generator Info

This vessel is equipped with the optional 380 hp Cummins common rail diesel engines (QSB5.9 380 HO) offering excellent Performance and Fuel economy. There are approximately 54 hrs on these engines.

Full Cummins factory engine warranty will be included with the sale of this boat.

With these engines, she will cruise at 27kts while burning 25 gph, and is capable of top speeds of 33 kts. Cruise range is approximately 340 miles.

Also included is a Westerbeake 5kw diesel generator, with 38 hrs of run time.

Disclaimer

While we attempt to display current and accurate data, this listing may not reflect the most recent transactions or may contain occasional data entry errors. Selling agent makes no warranties, express or implied, regarding the content or availability of the products described herein. All inventory listed is subject to availability and prior sale. Please consult selling agent for details. Prices are quoted for the USA only and may not include transportation, taxes, or other applicable charges. Photographs may be representative only and may vary somewhat from the actual items offered for sale. We will not be responsible for inaccurate data obtained from our site. Please check with

Unnamed — ALBEMARLE Page 8 of 15

your local dealer to ensure that you have the latest information available. Information on this web site could include technical inaccuracies or typographical errors. Changes may be periodically made to the information or the products herein. Questions or comments regarding these policies may be directed to website hosting agent.

Exclusions

Owner's personal belongings.

Disclaimer


The Company offers the details of this vessel or yacht in good faith but cannot guarantee or warrant the accuracy of this information nor warrant the condition of the vessel. A buyer should instruct his representatives, agents, or his surveyors, to investigate such details as the buyer desires validated. This vessel or yacht is offered subject to prior sale, price change, or withdrawal without notice.

Unnamed — ALBEMARLE Page **9** of **15**


PHOTOS




 ${\sf Unnamed-ALBEMARLE}$ Page ${\sf 10}$ of ${\sf 15}$




Unnamed — ALBEMARLE Page 11 of 15




Unnamed — ALBEMARLE Page 12 of 15



 ${f Unnamed}-{f ALBEMARLE}$ Page ${f 13}$ of ${f 15}$



 ${\bf Unnamed-ALBEMARLE} \\ {\bf Page~14~of~15} \\$



Unnamed — ALBEMARLE Page 15 of 15

CONTACTS

Andrey Shestakov, leading yacht broker of the sales department of Shestakov Yacht Sales Inc. Shestakov Yacht Sales Inc., the official representative of the Miami/Fort Lauderdale FL headquarters.

Contact details

Email:

Web: shestakovyachtsales.com/en/

andrey@shestakovyachtsales.com

Telephones

USA: **+1(954)274-4435**

Office hours

Monday - Saturday: **9:00 - 21:00** EDT Sunday: **closed**

Address



Harbour Towne Marina, 850 NE 3rd St, STE 213, Dania, FL 33004