

ELLIYACHT — JEFFERSON



Builder: JEFFERSON LOA: 42' 0" (12.80m)

Year Built: 1986 **Beam**: 14' 3" (4.34m)

Model: Motor Yacht **Min Draft**: 3' 7" (1.09m)

Price: PRICE ON APPLICATION Max Draft: 3' 7" (1.09m)

Location: United States **Cruise Speed**: 12 Kts. (14 MPH)

Max Speed: 18 Kts. (21 MPH)

Our experienced yacht broker, Andrey Shestakov, will help you choose and buy a yacht that best suits your needs **Elliyacht** — **JEFFERSON** from **our catalogue**. Presently, at **Shestakov Yacht Sales Inc.**, we have a wide variety of yachts available on **our sale's list**. We also work in close contact with all the big **yacht manufacturers** from all over the world.

If you would like to buy a yacht **Elliyacht** — **JEFFERSON** or would like help answering any questions concerning purchasing, selling or chartering a yacht, please call **+1(954)274-4435**

TABLE OF CONTENTS

TABLE OF CONTENTS	2
SPECIFICATIONS	5
Overview	5
Basic Information	5
Dimensions	5
Speed, Capacities and Weight	6
Accommodations	6
Hull and Deck Information	6
Engine Information	6
DETAILED INFORMATION	7
Jefferson 42 Walkthrough	7
Jefferson 42 Accommodations	7
Jefferson 42 Salon	7
Jefferson 42 Lower Helm	7
Jefferson 42 Galley	8
Jefferson 42 Guest Stateroom	8
Jefferson 42 Guest Head	8
Jefferson 42 Master Stateroom	9
Jefferson 42 Flybridge	9
Jefferson 42 Sundeck	9
Jefferson 42 Audio/Video Equipment	9
Jefferson 42 Electronics	10
Jefferson 42 Electrical System	10
Jefferson 42 Engine/Mechanical Equipment	10
Jefferson 42 Deck Equipment	10
Jefferson 42 Fire & Safety Equipment	11
Jefferson 42 Exclusions	11
Jefferson 42 Disclaimer	11

	Exclusions	11
	Disclaimer	12
P	HOTOS	13
	42' Jefferson port forward profile	13
	42' Jefferson port aft profile photo1	13
	42' Jefferson port aft profile photo2	13
	42' Jefferson starboard profile	13
	42' Jefferson starboard forward profile	13
	42' Jefferson starboard aft profile	13
	42' Jefferson overhead profile	14
	42' Jefferson forward profile	14
	42' Jefferson aft profile	14
	42' Jefferson pulpit	14
	42' Jefferson anchor windlass	14
	42' Jefferson foredeck	14
	42' Jefferson flybridge starboard	14
	42' Jefferson flybridge helm	14
	42' Jefferson sundeck forward	15
	42' Jefferson sundeck	15
	42' Jefferson sundeck port	15
	42' Jefferson sundeck starboard	15
	42' Jefferson stainless steel fender racks	15
	42' Jefferson transom	15
	42' Jefferson salon forward	15
	42' Jefferson salon aft	15
	42' Jefferson salon port seating	16
	42' Jefferson salon starboard seating	16
	42' Jefferson lower helm	16
	42' Jefferson galley photo1	16

	42' Jefferson galley photo2	16
	42' Jefferson galley photo3	16
	42' Jefferson master stateroom forward	16
	42' Jefferson master stateroom	16
	42' Jefferson master stateroom port	17
	42' Jefferson master stateroom head	17
	42' Jefferson guest stateroom	17
	42' Jefferson guest stateroom port	17
	42' Jefferson guest stateroom starboard	17
	42' Jefferson guest stateroom head	17
	42' Jefferson engine room forward	17
	42' Jefferson engine room aft	17
	42' Jefferson port main engine	18
	42' Jefferson starboard main engine	18
	42' Jefferson water heater	18
	42' Jefferson generator	18
	42' Jefferson battery charger	18
С	ONTACTS	19
	Contact details	19
	Telephones	19
	Office hours	19
	Address	19

Elliyacht — JEFFERSON Page **5** of **19**

SPECIFICATIONS

Overview

Elliyacht, a freshwater, 2-owner, 1986 Jefferson 42 sundeck motor yacht is in very good condition. This two cabin model provides very comfortable accommodations for the owner and guests and features a galley down and salon with dinette up layout . She is powered by twin Caterpillar 3208 diesel engines and a Westerbeke generator. The large sundeck and flybridge provides excellent outdoor areas for entertaining and navigation. This vessel is turnkey and ready to cruise.

Owner is willing to consider a trade for a 1989 Sea Ray 340 Sundancer.

Basic Information

Category: Motor Yacht Sub Category: Sundeck

Model Year: 1986 Year Built: 1986

Country: United States Vessel Top: Open W/Bimini Top

Fly Bridge: Yes

Dimensions

LOA: 42' 0" (12.80m) **LWL**: 37' 8" (11.48m)

Beam: 14' 3" (4.34m) **Min Draft**: 3' 7" (1.09m)

Max Draft: 3' 7" (1.09m) **Clearance**: 18' 0" (5.49m)

Elliyacht — JEFFERSON Page 6 of 19

Speed, Capacities and Weight

Cruise Speed: 12 Kts. (14 MPH) Cruise Speed RPM: 1700 Kts.

Max Speed: 18 Kts. (21 MPH) Max Speed RPM: 2450 Kts.

Displacement: 30000 Pounds Water Capacity: 200 Gallons

Holding Tank: 40 Gallons Fuel Capacity: 350 Gallons

Accommodations

Total Cabins: 2 **Total Berths**: 3

Sleeps: 6 Total Heads: 2

Hull and Deck Information

Hull Material: Fiberglass

Deck Material: Composite Fiberglass

Hull Configuration: Modified V-Hull Hull Finish: Plastic

Engine Information

Engines: 2 Manufacturer: Caterpillar

Model: 3208 TA Engine Type: Inboard

Fuel Type: Diesel

Elliyacht — JEFFERSON Page **7** of **19**

DETAILED INFORMATION

Jefferson 42 Walkthrough

You can board *Elliyacht* from the swim platform and up the transom ladder or from the starboard side midships. From the sundeck, you can access either side deck, step up onto the flybridge via 4 steps or enter the salon. Entering the salon through the double doors from the covered sundeck, you will find to two lounge chairs and a small table between them to port, a breakfast bar forward of the chairs, access to the galley and guest stateroom centered forward, the lower helm with side deck access door to starboard forward, the L-shaped dinette seating to starboard aft and master stateroom access aft to port. Walking forward and down you find the galley to port. The guest stateroom with guest head entrance is all the way forward and the guest head is to starboard from the galley. Engine room access is via doors fore and aft and through salon sole hatches.

Jefferson 42 Accommodations

Elliyacht offers a full beam master stateroom aft with centerline queen size berth and ensuite head with tub/shower and a guest stateroom forward with port side double berth and an ensuite head with enclosed shower. The dinette also converts to a double berth.

Jefferson 42 Salon

The salon offers two lounge chairs and a small end table with storage to port, L-shaped dinette seating (dinette table has been removed by the current owner but will come with the boat) to starboard aft. A 19" Toshiba flat screen TV with integrated DVD player is behind the dinette seating. The salon has opening side windows with blinds, teak parquet sole, double teak & glass doors to the sundeck and a side deck access door starboard forward.

Jefferson 42 Lower Helm

The lower helm is located starboard forward in the salon and offers a full helm and side deck access door.

The helm features:

Elliyacht — JEFFERSON Page 8 of 19

• Garmin 3210 GPSMap Chartplotter with integrated radar (also used on flybridge)

- Autohelm Autopilot
- Ensign Digital Tachometer
- Uniden Solara VFH Marine Radio
- Saturn Compass
- Morse Controls
- Engine Gauges
- Generator Gauges and Controls
- AC and DC Electrical Panel and Meters

Jefferson 42 Galley

The U-shaped galley is forward and down to port from the salon and features:

- Norcold 12VDC/110VAC Refrigerator with Freezer (2012)
- Galley Maid Empress 3 Burner Electric Stove with Oven
- Sunbeam Microwave Oven
- Black & Decker Toaster Oven
- Stainless Steel Double Sink
- Formica Counter tops, Storage Cabinets and Drawers
- Single Portlight above Sink
- Teak Parquet Sole

Jefferson 42 Guest Stateroom

The guest stateroom is forward and offers a double berth and hanging locker to port, sofa to starboard, three portlights, overhead hatch, reading lamps, shelves, storage drawers, teak parquet sole, and a private entrance to the guest head with enclosed shower.

Jefferson 42 Guest Head

The guest head is starboard from the galley and features:

- Electric Flush Toilet with Portlight and Cabinet Above
- Formica Vanity with Teak Trim and Under Sink Storage
- Stainless Steel Sink
- Medicine Cabinet
- Separate Shower Stall with Portlight
- Teak Parque Flooring on the Sole

Elliyacht — JEFFERSON Page 9 of 19

Access Doors to both the Guest Stateroom and Galley

Jefferson 42 Master Stateroom

The full beam master stateroom aft offers a centerline queen berth, 2 transom portlights, overhead hatch, side windows, curtains, nightstands, reading lights, teak parquet sole, bench seats each side aft, storage lockers, storage drawers and cabinets, hanging lockers, shelves and an ensuite head with tub/shower.

The ensuite head is forward to starboard in the cabin and features:

- Electric Flush Toilet with Towel Bar and Mirror Above
- Formica Vanity with Teak Trim and Under Sink Storage
- Stainless Steel Sink
- Medicine Cabinet
- Separate Tub/Shower Stall with Portlight
- Teak Grid Flooring on the Sole

Jefferson 42 Flybridge

The flybridge offers a bimini, helm to starboard with storage underneath, helm seat, non-skid deck, bench seat forward of the helm, hinged arch and arch lights.

The flybridge helm features:

- Garmin 3210 GPSMap Chartplotter with integrated radar (also used at lower helm)
- Ensign Digital Tachometer
- Saturn Compass
- Morse Controls
- Engine Gauges

Jefferson 42 Sundeck

The sundeck offers a large covered space for entertaining, relaxing, dining, etc. A stainless steel ladder with solid plastic steps leads up from the swim platform, through a transom door and onto the sundeck. Another stainless steel ladder with solid plastic steps leads up to the flybridge and double teak & glass doors to the salon.

Jefferson 42 Audio/Video Equipment

This yacht is outfitted with the following audio/video equipment:

Elliyacht — JEFFERSON Page 10 of 19

• Toshiba 19" flat screen TV with integrated DVD player in the salon

Jefferson 42 Electronics

This yacht is outfitted with the following electronics:

- Garmin 3210 GPSMap Chartplotter with integrated radar
- Autohelm Autopilot
- Ensign Digital Tachometer
- Uniden Solara VFH Marine Radio

Jefferson 42 Electrical System

This yacht is outfitted with the following electrical equipment:

- Westerbeke generator with 1,087 hours
- Promariner Protech 1225i automatic marine battery charger
- Dual 30 Amp shore power system
- Xantrex Inverter
- 2 30 amp 50' shore power cords
- 1 30 Amp splitter
- 2 8D Main/House batteries (2015)
- 1 Group 27 Generator Battery

Jefferson 42 Engine/Mechanical Equipment

This yacht is outfitted with the following engine/mechanical equipment:

- Twin Caterpillar 3208 Turbo Aspirated 260 hp main engines
- Borg Warner Velvet Drive Transmissions
- Engine synchronizer
- Sea strainers
- Racor fuel filters with vacuum gauges for the main engines
- Racor fuel filter for the generator
- Hydraulic steering system
- 2 reverse cycle air conditioning/heating system
- Force10 6 gallon water heater
- 2 Spare propellers

Jefferson 42 Deck Equipment

This yacht is outfitted with the following deck equipment:

Elliyacht — JEFFERSON Page 11 of 19

- Maxwell anchor windlass with foot control
- Hinged Plow Anchor
- Anchor locker with chain
- Stainless steel rails all around the boat
- Stainless steel sampson post
- Stainless steel deck hardware
- 2 Stainless steel fender racks with 4 fenders
- Non-skid deck
- Boarding gates starboard side
- Sea water washdown forward
- Fiberglass swimplatform
- Stainless steel transom ladder with solid plastic steps to the swimplatform
- Stainless steel swim ladder

Jefferson 42 Fire & Safety Equipment

This yacht is outfitted with the following fire & safety equipment:

- Smoke detectors
- Searchlight
- Fire extinguishers
- Fireboy Halon 1301 engine room fire suppression system
- Bilge pumps

Jefferson 42 Exclusions

Sellers' personal belongings

Jefferson 42 Disclaimer

The Company offers the details of this vessel in good faith but cannot guarantee or warrant the accuracy of this information nor warrant the condition of the vessel. A buyer should instruct his agents, or his surveyors, to investigate such details as the buyer desires validated. This vessel is offered subject to prior sale, price change, or withdrawal without notice

Exclusions

Owner's personal belongings.

Elliyacht — JEFFERSON

Disclaimer

The Company offers the details of this vessel or yacht in good faith but cannot guarantee or warrant the accuracy of this information nor warrant the condition of the vessel. A buyer should instruct his representatives, agents, or his surveyors, to investigate such details as the buyer desires validated. This vessel or yacht is offered subject to prior sale, price change, or withdrawal without notice.


Elliyacht — JEFFERSON

PHOTOS

42' Jefferson port forward profile


42' Jefferson port aft profile photo1






42' Jefferson port aft profile photo2







42' Jefferson starboard forward profile





Elliyacht — JEFFERSON Page 14 of 19

42' Jefferson overhead profile	42' Jefferson forward profile
42' loffers on oft profile	42' lofforcon pulpit
42' Jefferson aft profile	42' Jefferson pulpit
42' Jefferson anchor windlass	42' Jefferson foredeck
42' Jefferson flybridge starboard	42' Jefferson flybridge helm

Elliyacht — JEFFERSON Page 15 of 19

42' Jefferson sundeck forward	42' Jefferson sundeck
42' Jefferson sundeck port	42' Jefferson sundeck starboard
42' Jefferson stainless steel fender racks	42' Jefferson transom
42' Jefferson salon forward	42' Jefferson salon aft

Elliyacht — JEFFERSON Page 16 of 19

42' Jefferson salon port seating	42' Jefferson salon starboard seating
42' Jefferson lower helm	42' Jefferson galley photo1
42' Jefferson galley photo2	42' Jefferson galley photo3
42' Jefferson master stateroom	42' Jefferson master stateroom
, cherson master state com	forward

Elliyacht — JEFFERSON Page 17 of 19

42' Jefferson master stateroom port	t 42' Jefferson master stateroom head
42' Jefferson guest stateroom	42' Jefferson guest stateroom port
42' Jefferson guest stateroom starboard	42' Jefferson guest stateroom head
42' Jefferson engine room forward	42' Jefferson engine room aft

Elliyacht — JEFFERSON Page 18 of 19

42' Jefferson port main engine	42' Jefferson starboard main engine
42' Jefferson water heater	42' Jefferson generator
42' Jefferson	battery charger

Elliyacht — JEFFERSON Page 19 of 19

CONTACTS

Andrey Shestakov, leading yacht broker of the sales department of Shestakov Yacht Sales Inc. Shestakov Yacht Sales Inc., the official representative of the Miami/Fort Lauderdale FL headquarters.

Contact details

Email:

Web: shestakovyachtsales.com/en/

andrey@shestakovyachtsales.com

Telephones

USA: +1(954)274-4435

Office hours

Monday - Saturday: **9:00 - 21:00** EDT Sunday: **closed**

Address



Harbour Towne Marina, 850 NE 3rd St, STE 213, Dania, FL 33004