

RECOVERY ROOM — SELENE



Builder: <u>SELENE</u> **LOA**: 45' 2" (13.77m)

Year Built: 2005 **Beam**: 14' 6" (4.42m)

Model: Motor Yacht Max Draft: 4' 8" (1.42m)

Price: PRICE ON APPLICATION

Location: United States

Our experienced yacht broker, Andrey Shestakov, will help you choose and buy a yacht that best suits your needs **RECOVERY ROOM** — **SELENE** from **our catalogue**. Presently, at **Shestakov Yacht Sales Inc.**, we have a wide variety of yachts available on **our sale's list**. We also work in close contact with all the big **yacht manufacturers** from all over the world.

If you would like to buy a yacht **RECOVERY ROOM** — **SELENE** or would like help answering any questions concerning purchasing, selling or chartering a yacht, please call +1(954)274-4435

TABLE OF CONTENTS

TABLE OF CONTENTS	2
SPECIFICATIONS	3
Overview	3
Basic Information	8
Dimensions	8
Speed, Capacities and Weight	8
Accommodations	8
Hull and Deck Information	8
Engine Information	8
PHOTOS	9
CONTACTS	13
Contact details	13
Telephones	13
Office hours	13
Address	13

SPECIFICATIONS

Overview

Recovery Room is a very well maintained Selene 40 Ocean Trawler. The boat has been seasonally used most of its life and indoor stored in the winter months. Naiad stabilizers were installed in 2010 making this Selene 40 a near one of a kind. A two cabin, two head layout with a light and open feel make this boat a great choice for live aboard and weekenders alike.

Recovery Room is being readied for the season and its next owner with two coats of varnish on the caprail, fresh bottom paint, all new zincs, polish and wax, new Bimini canvas and new exterior cushion covers. It will be launched in early May and ready to go.

ACCOMMODATIONS

The interior is beautifully crafted in satin finished teak throughout with a teak and holly sole. It has reverse cycle air conditioning and heat throughout. The aft master cabin has a centerline queen berth and ensuite head with separate shower and abundant storage. Forward the guest stateroom has a V-berth with ensuite head. The spacious salon has the galley to port with a raised settee with teak table to starboard and the lower helm forward.

MASTER STATEROOM

Located aft with a centerline queen berth and ensuite head and abundant storage.

- Bedside cabinets/nightstands
- Two reading lights
- Drawers and cabinets port and starboard
- Cedar lined hanging locker
- Opening aft hatch offers additional light and ventilation and acts as an escape hatch, complete with Oceanaire screen/blackout curtain
- Two elongated opening windows port and starboard
- Ensuite head with Corian countertop, Tecma freshwater toilet, opening port light
- Shower to starboard forward with opening port light and engine room entry door
- Splendide washer/dryer in forward locker

GALLEY

Located to port in salon it has a long Corian counter with cabinets above and below.

Tundra refrigerator/freezer- AC/DC

- Waeco Coolmatic Refig/freezer
- Three burner Force Ten propane stove and oven
- Xintex propane alarm and control
- Exhaust fan above stove
- Double stainless steel sink
- Microwave oven
- Overhead cabinets with wine glass storage

SALON / DINETTE

The raised L-shape settee is to starboard and offers comfortable seating with a view.

- Ultra leather cushions
- Teak table with built in additional leaf and storage under
- Opening windows port and starboard offer great ventilation complete with blinds and accent curtains
- Sliding entry doors to port aft of galley and forward to starboard offer access to the side decks
- Large floor hatch gives additional access to the engine room
- Forward to port is a chart table complete with chart light
- Flat screen TV is mounted in recess to port forward of galley
- Two reading lights
- Stereo system

LOWER HELM

The lower helm is located to starboard forward in salon. Docking is easily accomplished with easy access to side decks through door at helm.

- Large bench seat and foot rest with removable insert to allow easier access to side door
- Helm console with teak spoke wheel, engine controls and full instrumentation
- Generator remote start/stop and gauge set
- Magnetic compass
- Windshield wipers with wash
- Hynautic hydraulic engine controls
- Windlass control
- Rudder indicator
- Fuel and water gauge

FORWARD GUEST STATEROOM

This stateroom includes a large V-berth with insert and ensuite head.

- Multiple drawers and cabinets under and above the berth offer good storage
- Cedar lined hanging locker

- Two opening port lights
- Overhead opening hatch
- Two reading lights
- Ensuite head with sink, Corian countertop, Tecma freshwater toilet, opening port light and exhaust fan

FLYBRIDGE

The flybridge helm is centerline with stainless destroyer style wheel and double Stidd helm seat.

- Instrument console
- Bow and stern thruster controls
- Windlass control
- Magnetic compass
- Rudder indicator
- L-shaped settee to starboard with table and storage under-new seat cushions April 2016
- Stainless sink with faucet to port
- Bimini top- new canvas April 2016
- Aluminum alloy mast and boom with electric winches for dinghy launching
- Stainless steel rack storage for fenders

ENGINE AND MECHANICAL EQUIPMENT

- Single John Deere 6068SFM 267HP
- Hynautic hydraulic engine controls
- Racor 75/1000 Max dual fuel filters for main engine
- Hynautic hydraulic steering system
- Reverso oil change system for engine, transmission and generator
- 8 KW Northern Lights generator with remote gauge set
- Cruisaire Air Coditioning-Reverse cycle 35,000 BTU total
- 8hp Side Power bow and stern thrusters with toggle controls at each helm
- Separate battery banks for each thruster
- Jabsco engine room blowers
- 3 Rule submersible bilge pumps with float switches
- One manual bilge pump
- High water bilge alarm
- Flojet freshwater pump
- Wema electric fuel and water gauges
- Raritan 12 gallon water heater
- Sea cocks on all through hulls
- 60 gallon holding tank with deck pump out and macerator discharge pump with remote gauge display
- Two transom mounted zincs for grounding system-new April 2016

RECOVERY ROOM — SELENE Page 6 of 13

• Spurs line cutter on shaft

HULL AND DECK EQUIPMENT

- Molded non-skid decks
- New bottom paint March 2016
- New zincs March 2016
- Freshly polished and waxed for 2016 season
- Muir DC electric windlass with controls at foredeck and both helms
- Integral fiberglass bow pulpit with dual anchor rollers
- 35kg Rocna anchor with 300' 5/16" chain
- Fortress anchor with chain and rope rode
- 5" Sampson post on foredeck
- AFI air horn
- Stainless stanchions and rails
- Aft deck seat with storage
- Lazarette hatch at aft deck
- Transom gate to integral swim platform
- Stainless steel boarding ladder at swim platform
- Hot and cold shower at transom
- Side entry gates port and starboard
- Exterior courtesy lights
- Avon R280 RIB with 4HP outboard
- Dinghy chocks on boat deck
- Dinghy tie downs
- Canvas covers for exterior seating, dinghy, winch, windlass
- Exterior window covers
- Docklines and fenders

LAZARETTE

Access to the lazarette is through a hatch on the aft deck.

- Storage area
- Battery banks
- 12 VDC light overhead
- Fortress anchor is secured in chocks with anchor rode
- Access to Hynautic hydraulic steering gear
- Auotmatic bilge pump
- Steer thruster and stern thruster battery bank

ELECTRICAL SYSTEMS

125 V AC and 12 V DC systems with breaker panel near helm with meters

All batteries are 4D AGM: 3 house batteries, 1 engine start, 1 generator start, 2

thruster batteries

- Newmar PT 40 battery charger
- Freedom Marine 2500 watt inverter/charger with Link2000 monitor
- Xantrex Pathmaker battery combiner
- 30 amp shore power inlet at starboard side
- Northern Lights 8KW generator with remote gauge set and start/stop controls
- Galvanic isolator

ELECTRONICS AND NAVIGATION EQUIPMENT

Lower Helm:

- Raymarine E120 networked display
- Raymarine 4kw 24" Radome
- Raymarine digital network sounder
- ICOM IC-M602 VHF/hailer
- Raymarine ST7001 Autopilot with controlhead
- Raymarine ST 60 Multifunction display
- Navionics Platinum charts

Flybridge Helm

- Raymarine E80 Network display
- Icom VHF full function remote microphone
- Raymarine ST 60 display
- Raymarine ST 6001 autopilot control head

ENTERTAINMENT ELECTRONICS

- Samsung Flat screen TV in salon
- KVH M3 Sat TV atenna
- Alpine Stereo receiver
- Alpine DVD deck with remote
- Poly Planar speakers in salon and on flybridge with separate volume controls
- Mast mounted Naval TV/FM antenna

SAFETY EQUIPMENT

- 3 Hand held fire extinguishers
- EPIRB
- Flares
- Life jackets
- Air Horn
- Bilge alarm and safety switches
- High bilge water alarm
- 5 submersible Rule 1500 bilge pumps

• Xintex S-2A propane vapor monitor and alarm

Basic Information

Category: Motor Yacht Sub Category: Flybridge

Model Year: 2005 Year Built: 2005

Country: United States

Dimensions

LOA: 45' 2" (13.77m) **Beam**: 14' 6" (4.42m)

Max Draft: 4' 8" (1.42m)

Speed, Capacities and Weight

Displacement: 41000 Pounds Water Capacity: 250 Gallons

Holding Tank: 60 Gallons Fuel Capacity: 600 Gallons

Accommodations

Total Cabins: 2

Hull and Deck Information


Hull Material: FRP


Engine Information


Engines: 1 Manufacturer: John Deere


Model: 6068SFM Fuel Type: Diesel

PHOTOS









CONTACTS

Andrey Shestakov, leading yacht broker of the sales department of Shestakov Yacht Sales Inc. Shestakov Yacht Sales Inc., the official representative of the Miami/Fort Lauderdale FL headquarters.

Contact details

Email:

Web: shestakovyachtsales.com/en/

andrey@shestakovyachtsales.com

Telephones

USA: +1(954)274-4435

Office hours

Monday - Saturday: 9:00 - 21:00 EDT Sunday: closed

Address



Harbour Towne Marina, 850 NE 3rd St, STE 213, Dania, FL 33004