


TAMAROA — TIARA



Builder: <u>TIARA</u>	LOA : 36' 0" (10.97m)
Year Built: 2007	Beam : 13' 3" (4.04m)
Model: Cruiser	Min Draft: 3' 5" (1.04m)
Price: PRICE ON APPLICATION	Cruise Speed: 24 Kts. (28 MPH)
Location: United States	Max Speed: 31 Kts. (36 MPH)

Our experienced yacht broker, Andrey Shestakov, will help you choose and buy a yacht that best suits your needs **TAMAROA** — **TIARA** from **our catalogue**. Presently, at **Shestakov Yacht Sales Inc.**, we have a wide variety of yachts available on **our sale's list**. We also work in close contact with all the big **yacht manufacturers** from all over the world.

If you would like to buy a yacht **TAMAROA** — **TIARA** or would like help answering any questions concerning purchasing, selling or chartering a yacht, please call **+1(954)274-4435**

TABLE OF CONTENTS

TABLE OF CONTENTS	2
SPECIFICATIONS	5
Basic Information	5
Dimensions	5
Speed, Capacities and Weight	5
Accommodations	5
Hull and Deck Information	6
Engine Information	6
DETAILED INFORMATION	7
WALK THROUGH	7
FOREDECK	7
CABIN TOP	7
HARD TOP	7
HELM	7
COMPANION SEAT	8
ELECTRONICS	8
СОСКРІТ	8
TACKLE/PREP CENTER	8
SWIM PLATFORM	9
ACCOMODATIONS	9
GALLEY	9
DINING/CONVERTIBLE DINETTE	9
FORWARD STATEROOM	9
ENGINE ROOM ACCESS	10
MACHINERY	10
ELECTRICAL	10
BATTERIES	10
HEAD SYSTEM	10

AIR CONDITIONING	11
FRESH WATER SYSTEM	11
EXCLUSIONS	11
BROKER'S REMARKS	11
Exclusions	11
Disclaimer	11
PHOTOS	12
Forward Profile	12
Foredeck/Cabin Top	12
Pulpit	12
Helm/Cabin Entrance	12
Helm Electronics	12
Power Helm Seat	12
Electronics	12
Wet Bar	12
Wet Bar	13
Port "L" Settee w/ Cocktail Table	13
Port Swivel Companion Seat	13
Cockpit Tackle/Prep Center	13
Tackle Prep Center	13
Cockpit Live Well	13
Cockpit Fish Boxes	13
Engine Access	13
Main Cabin	14
Main Cabin	14
Convertible Dinette	14
Cabin Entrance	14
Ships Electrical Panel	14
Galley	14

	Galley	14
	Stateroom	14
	Entertainment Center Master Stateroom	15
	Master Stateroom Bulkhead	15
	Head	15
	Engine Compartment	15
	Transom/Swim Platform	15
	Wake at 24 Knot Cruising	15
	Layout	15
С	ONTACTS	16
	Contact details	16
	Telephones	16
	Office hours	16
	Address	16

SPECIFICATIONS

Basic Information

Category: Cruiser

Year Built: 2007

Vessel Top: Hardtop

Model Year: 2008

Country: United States

Beam: 13' 3" (4.04m)

Cockpit: Yes

Dimensions

LOA: 36' 0" (10.97m)

Min Draft: 3' 5" (1.04m)

Speed, Capacities and Weight

Cruise Speed: 24 Kts. (28 MPH)	Max Speed: 31 Kts. (36 MPH)
Gross Tonnage: 9 Pounds	Water Capacity: 70 Gallons
Holding Tank: 30 Gallons	Fuel Capacity: 400 Gallons

Accommodations

Total Cabins: 1

Sleeps: 4

Total Heads: 1

Hull and Deck Information

Hull Material: Fiberglass	Deck Material: Fiberglass
Hull Configuration: Modified V-Hull	Hull Finish: Plastic
Hull Designer: TIARA YACHTS	Exterior Designer: TIARA YACHTS
Interior Designer: TIARA YACHTS	

Engine Information

Manufacturer: Cummins

Model: QS B 5.9

Fuel Type: Diesel

Engine Type: Inboard

DETAILED INFORMATION

WALK THROUGH

Access port or starboard cockpit boarding, or from swim platform through transom gate. Cockpit with transom live well, in-deck fish boxes, bait/prep tackle center, and aft facing seating. Up to cruising comfortable seating. To starboard - helm station with a full compliment of electronics: power helm seat, climate control vent, and wet bar with sink and refrigerator. To port - raised "L" seating with swivel face forward seating for cruising, and cocktail table/ Hard top with three side enclosure. Forward to cabin with traditional teak paneling. Ultra-leather dinette with table, complete galley, forward stateroom with center-line double berth. Private head with shower. Sleeping accommodations for family of five. Teak and holly cabin sole all in air conditioned comfort.

FOREDECK

Bow Pulpit w/ Stainless Steel Anchor Chute Search Light on Pulpit Stainless Steel Bow Rail Fiberglass Non-skid Deck Anchor Locker w/ Access Hatch Windlass - 12V Vertical Style w/ Chain Wildcat Anchor - Plow Style w/ Approx. 30' x 1/4" Leader Chain and 120' x 3/4" Rode Windlass Raise/Lower Deck Switches w/ Stainless Steel Covers Port and Starboard 12" Stainless Steel Mooring Cleats

CABIN TOP

Fiberglass Non-skid Surface Three (3) Opening Escape/Ventilation Hatches w/Retractable Screens Three (3) Hatches with Retractable Black-out Shades

HARD TOP

Fiberglass w/ Safety Non-skid Top Surface Two (2) 24" x 24" Opening Tinted Ventilation Hatches Hatches w/ Retractable Screens and Black-out shades Three (3) Sided Enclosure w/ 40mm Eisenglass Full Cockpit Storage Cover Aluminum Radar Arch w/ Port and Starboard Grab Rails Hard Top Overhead Courtesy Down Lights Two (2) Cockpit Flood Lights - Moulded in Hard Top Height at Top of Anchor Light: 10'8"

HELM

Starboard Side Helm Seat - Two (2) Person w/ Backrest, Power Fore and Aft Adjustment Air Conditioning Helm Vent Steering Wheel - 20" Destroyer Style Stainless Steel Drink Holder - Two (2) Glass Capacity Under Helm Seat Storage Hard Top Supports With Grab Rails Center Opening Air Vent (Power) Windshield w/ Three 32" Wiper Blades and Washers Solid Windshield Cover Sea Star Hydraulic Steering Helm Console w/ Molded Foot Rest Fiberglass Wet Bar Cabinet w/ Lid Aft of Helm Seat Sink w/ Fold Down Faucet Under Counter Refrigerator 110V and 12V Courtesy Deck Lights

COMPANION SEAT

Port Side Raised 10" Off Deck "L" Seat w/ Back Rest Dining/Cocktail Table Removable Round 18" Fiberglass Forward Portion of Seat Swings to Face Forward - Two (2) Person Seat Storage Below and Built-In Cooler w/ Drain Chart/Storage Locker w/ Lid Two (2) Cup/Miscellaneous Storage Built-In Bulkhead Stainless Steel 23" Grab Rail

ELECTRONICS

Compass - Magnetic 4" Ritchie Rudder Angle Indicator Fuel Gauge - Electric Electronic Engine Monitors w/Covers (Smart Craft) Trim Tabs - Bennett Syncronizer Bilge/Engine Room Blower Searchlight ACR - Mounted on Pulpit VHF ICOM IC-M504 w/ 6'/9dB Gain Antenna Auto Pilot - Raytheon Smart Pilot Chart Plotter - Raytheon E120 w/ 12" Display Monitor w/ Cover 12" Display Monitor - Raytheon E120 w/ Radar and Color Bottom Graph Radar - 72 Mile Raytheon w/ 4' Open Array Scanner Stereo - Sirius AM/FM and i-Pod Dock w/ four (4) 6" Clarion Speakers Battery Parallel Switch Generator (On) Monitor Light Bilge Pumps Three (3) Auto Manual w/ Monitor Lights Manual Fire System Activate Horns - Electric, Dual Trumpet Windlass Remote Raise/Lower Switch

СОСКРІТ

7' Length Non-skid Fiberglass Deck Cockpit Coaming Padding Fiberglass Non-skid Covering Boards Four (4) Flush-Mounted Lee Rod Holders Hinged Transom Door w/ Gate Port and Starboard Gaff/Rod Storage Transom Built-In Live Well Flush-Mounted Removable Fish Box w/ Lid on Gas Shocks Flush-Mounted Removable Storage Locker w/ Lid on Gas Shocks Port and Starboard Flush-Mounted Deck Drains Fresh and Sea Water Wash Downs Dockside Water Inlet Cable TV/Telephone Inlet Hot/Cold Pull-Out Shower Port and Starboard Fuel Fills Dual, 30AMP Shore Cord Inlets w/ White 65' Shore Cords One (1) Dual 30AMP to 50AMP Adapter Stereo Remote

TACKLE/PREP CENTER

Located Port Side of Cockpit, Just Aft of "L" Seating Fiberglass Cabinet w/ Lid on Gas Shocks Pull-Out Fresh Water Sprayer Cutting Board (Starboard) Never Used Tackle and Storage Drawers w/ Locker doors

SWIM PLATFORM

30" Fiberglass w/ Non-Skid Decking Recessed Pull Down Stainless Steel Swim Ladder Transom Stainless Steel Grab Rail Hinged Transom Door w/ Opening Gate

ACCOMODATIONS

Head Room 6'5" Access Cabin Through Sliding Lexan Door w/ Sliding Screen Down Three Steps w/ Non-skid Teak Treads Teak and Holly Cabin Sole **To Port Private Head** Sink - Under Counter Mounted w/ Corrian Counter Top Single Lever Chrome Faucet Medicine Cabinet w/ Mirror Face Under Counter Storage Vaccu Flush Fresh Water Head Opening Port-light w/ Screen 110V Outlet and Light Switches w/ Waterproof Covers Exhaust Fan - 12V Overhead Light Shower w/ Draw Curtain **Note:** Never Used Privacy Door w/ Lock and Mirror

GALLEY

To Port Overhead Opening Ventilation Hatch w/ Screen and Black-Out shade Hull Side Opening Port-light w/ Screen Over and Under Counter Storage lockers Corrian Counter Top w/ Sink and Stove Lids Sink - Single Stainless Steel w/ Single Chrome Faucet Stove -Two (2) Burner Electric Glass Top (Kenyon) - Never Used Microwave - Built-In, Stainless Steel (Panasonic) TV - Upgraded 15" Dynex Color w/ Remote Control Overhead Smoke and Fire Alarm Refrigerator - Under Counter w/ Freeze (Isotherm) - New 1/16

DINING/CONVERTIBLE DINETTE

"U" Shaped Dinette Dining Table - Hi/Lo Teak w/ Birdseye Maple Inlay, High Gloss Finish **Note:** Dining Table Drops Down and Filler Cushion on Top Creates a Double Lower Berth **Note:** Back Rest of Settee Lifts to Create Single Upper Berth Overhead Opening Ventilation Hatch w/ Screen and Black-Out Shade Two (2) Hull-side Opening Port-lights w/ Screens Overhead Halogen Lighting and Indirect Rope Valance Lighting Overhead Storage Lockers

FORWARD STATEROOM

Center-line double Berth w/ Headboard Berth w/ Gas Shocks Lifts for Additional Storage Bulkhead Privacy Panel for Additional Privacy Double Hinged Privacy Doors Escape/Ventilation Hatch w/ Screen and Black-Out Shade Port and Starboard Opening Port Lights w/ Screens Overhead Halogen Lighting Port and Starboard Overhead Storage Lockers Port and Starboard Shelves Port and Starboard Cedar Lined Hanging Lockers Smoke and Carbon Monoxide Detector Direct and Indirect Accent Lighting Port and Starboard Berth Access Step Ups TV - Upgraded 15" Dynex Color w/ Remote Control Telephone Outlet /110VOutlet

ENGINE ROOM ACCESS

Through Deck Hatch at Helm Complete Helm Area Deck Lifts Hydraulically for Complete Access

MACHINERY

Twin Cummins QSB 5.9 380 HP w/ 358 Original Hours Gears - ZF 220A 2.040:1 Shafts 1 3/4" Dripless Shaft Seals Props - 3 Blade 24"D x 30"P x 1 3/4" Nibral Racor Filters -Two (2) Racor 900 Fuel/Water Separator Filters Exhaust Blowers Two (2) 12V Oil Change Pump 12V Reverso Mains, Gears, Generator Racor Vacuum Gauges Engine Compartment Lighting - Three (3) 12V Fluorescent 110V Outlet w/ Water Proof Cover Fuel Tank - Single 400 gallon w/ Port and Starboard Deck Fills Engine Volt Meters at Helm Low Oil Pressure and High Water Temp Alarms High Water Bilge Alarm Engine Room Deck Hatch Engine Room Compartment Power Lift Lid Fire System - Certified Until November 2016

ELECTRICAL

Generator - Westerbeke 5 KW/ 1800 RPM Diesel FWC - w/ 330 hours Fuel Filter - Racor Spin-On Canister style Two 30AMP Shore Electric Inlets Located in Cockpit Two 65' x 30AMP White Shore Cords One 2/30AMP to 50AMP Adapter Battery Charger - 50AMP 12V Automatic - Centaur Generator Remote Start in Main Cabin AC Electrical Panel w/ Volt and AMP meters - Main Cabin GFI Breakers Located in Main Cabin Steps - Four (4) DC Electrical Breaker Panel Located in Main Cabin Under Steps DC Electrical Breaker Panel Exterior Located Base of Helm Console

BATTERIES

Two Group #31 Engine Start Batteries Three Group #31 House/Generator Start Batteries Battery Parallel System Battery Shut Off Switches Reverse Polarity Indicator Electrical Bonding System

HEAD SYSTEM

Head Vaccu Flush Fresh Water Head -Sealand Holding Tank 30 Gallon Molded Plastic Holding Tank Overboard Discharge Pump 12V Holding Tank Dockside Pump Out Deck Fitting/Port Side Tank Level Monitor

AIR CONDITIONING

12,000 BTU Reverse Cycle - Marine Air Thermostat Control - Digital 120V Raw Water Pump w/ Sea Cock and Sea Strainer

FRESH WATER SYSTEM

Fresh Water Tank 70 Gallon Molded Plastic Water Heater w/ Exchanger - 6 Gallons 12V Fresh Water Pump Dockside Water Inlet w/ Pressure Regulator

EXCLUSIONS

Owner's Personal Items

BROKER'S REMARKS

TAMAROA offers a unique opportunity: Primarily used as a "Day Boat", TAMAROA has never been slept or showered in. With only 358 original hours, she will certainly give a knowledgeable buyer many years of pleasurable boating. Distinctive, traditional styling, superior in construction fit and finish, and always appreciates - excellent resale. TAMAROA stands out amongst the competition, a must see if you appreciate the best!

Exclusions


Owner's personal belongings.

Disclaimer


The Company offers the details of this vessel or yacht in good faith but cannot guarantee or warrant the accuracy of this information nor warrant the condition of the vessel. A buyer should instruct his representatives, agents, or his surveyors, to investigate such details as the buyer desires validated. This vessel or yacht is offered subject to prior sale, price change, or withdrawal without notice.

PHOTOS


Forward Profile




Pulpit




Helm Electronics




Electronics




Foredeck/Cabin Top




Helm/Cabin Entrance



Power Helm Seat



Wet Bar




Wet Bar

Port Swivel Companion Seat


Tackle Prep Center

Cockpit Fish Boxes


Port "L" Settee w/ Cocktail Table




Cockpit Tackle/Prep Center




Cockpit Live Well




Engine Access



Main Cabin



Convertible Dinette




Ships Electrical Panel




Galley




Main Cabin




Cabin Entrance




Galley




Stateroom




Entertainment Center Master Stateroom




Head




Transom/Swim Platform




Master Stateroom Bulkhead



Engine Compartment



Wake at 24 Knot Cruising



Layout



CONTACTS

Andrey Shestakov, leading yacht broker of the sales department of Shestakov Yacht Sales Inc. Shestakov Yacht Sales Inc., the official representative of the Miami/Fort Lauderdale FL headquarters.

Contact details

Email: andrey@shestakovyachtsales.com Web: shestakovyachtsales.com/en/

Telephones

USA: +1(954)274-4435

Office hours

Monday - Saturday: 9:00 - 21:00 EDT

Sunday: closed

Address



Harbour Towne Marina, 850 NE 3rd St, STE 213, Dania, FL 33004