

GERTRUDE — MORGAN

Builder: MORGAN

LOA: 41' 0" (12.50m)

Year Built: 1989

Model: Cruising Sailboat

Price: PRICE ON APPLICATION

Location: United States

Our experienced yacht broker, Andrey Shestakov, will help you choose and buy a yacht that best suits your needs **Gertrude** — **MORGAN** from **our catalogue**. Presently, at **Shestakov Yacht Sales Inc.**, we have a wide variety of yachts available on **our sale's list**. We also work in close contact with all the big **yacht manufacturers** from all over the world.

If you would like to buy a yacht **Gertrude** — **MORGAN** or would like help answering any questions concerning purchasing, selling or chartering a yacht, please call **+1(954)274-4435**

TABLE OF CONTENTS

TABLE OF CONTENTS	2
SPECIFICATIONS	3
Overview	3
Basic Information	6
Dimensions	6
Speed, Capacities and Weight	6
Accommodations	7
Hull and Deck Information	7
Engine Information	7
РНОТОЅ	8
CONTACTS	11
Contact details	11
Telephones	11
Office hours	11
Address	11

SPECIFICATIONS

Overview

"Gertrude" is a 1989 Morgan Classic with a modified fin keel. This blue water vessel, with its spacious accommodations has accomplish two trans-Atlantic voyages. It has the equipment, charts and strength to do it again.

Main Features:

- Large Spacious Salon with 6'6" headroom
- Full U shape galley
- 2 Large Staterooms with individual heads
- Full set of Imray charts for an Atlantic crossing
- Engine room
- Cockpit Enclosures

Boat Name Gertrude Specs Builder: Catalina Yachts Designer: Morgan Flag of Registry: United States Keel: Full Dimensions LOA: 41 ft 0 in Beam: 13 ft 10 in Maximum Draft: 4 ft 10 in Ballast: 8500 lbs Headroom: 6 ft 6 in Dry Weight: 23000 lbs Engines Engine 1: Engine Brand: Yanmar Year Built: 2004 Engine Model: 4JHBE Engine Type: Inboard Engine/Fuel Type: Diesel Engine Hours: 3469 Propeller: 3 blade propeller Drive Type: Direct Drive Engine Power: 40 HP Tanks Fresh Water Tanks: 2 (100 Gallons) Fuel Tanks: 1 Aluminum (85 Gallons) Holding Tanks: 1 (45 Gallons) Accommodations Number of double berths: 2 Number of cabins: 2 Number of heads: 2 Electronics Depthsounder -Raytheon ST-60 Compass - Ritchie Powerdamp Compass GPS Radar - Furuno VHF - 2; Standard Horizon Intrepid, Standard Horizon Eclipse Plotter - Garmin 182C Chartplotter Autopilot - Autohelm ST7000 - needs service Sails Furling genoa - 130% Genoa Fully battened mainsail Rigging Steering wheel Spinnaker pole Inside Equipment Electric bilge pump - 2 Rule Submersible 1500 GPH Hot water - Seaward 6 gallon tank Oven -Hillerange 2 burner stove/oven Manual bilge pump - Whale, emergency pump Air conditioning - 2 units reverse cycle - 19,000 BTU need service Marine head - 2 Jabsco heads Refrigerator - Adler Barbour 12v Refrigerator Battery charger - Freedom 75 Amps Electrical Equipment Inverter - Freedom 1500 watts Shore power inlet - 2 - 30 AMPS Outside Equipment/Extras Cockpit cushions Outboard engine brackets Wind generator Swimming ladder Total Liferaft Capacity: 6 Electric windlass Covers Mainsail cover Spray hood Lazyjacks Bimini Top Cockpit cover

Accommodations

"Gertrude" Classic design provides a spacious comfortable interior. With a beam that is close to 14' and headroom of 6'6" this boat provides room that is usually found on larger boats.

Once you've descended from the cockpit and enter the salon you'll notice the large U shape fully equipped galley to starboard. The galley shape allows plenty of room for food preparations and storage, while providing an area that makes it safe to prepare food underway.

Forward of the galley is a large settee with a table for six that can be secured away when not needed - also the table and settee can be converted into a large double berth. The color scheme of off white cloth cushions and wood trimmed walls and fixtures makes it a very pleasant place to be.

Across from the settee is a full lounge- which can double as a single berth, adds to the entertainment value. heading forward is a small bar area which occupies space above one of the two 12k recyclable air conditioner/heater.

You are now at the junction where you can either enter the V-Berth stateroom or pass through a separate door that leads to the forward head. This head is also accessible from the v-berth through another door.

Turning and making your way back through the salon you encounter the Chart table with the navigational equipment where you plot your coarse to faraway places.

Leading down the passageway behind the chat table is a large work and storage area. It is directly across from the two door access to the engine room. Which is large and uncluttered.

Continuing to the Aft stateroom you view an airy bright cabin with a small built-in vanity table, drawer space and the entrance to the master suite head that contains a full separate stand-up shower.

Galley

Galley:

- Hillerange 2 burner propane stove w/oven
- 2 #10 propane tanks
- Adler Barbour 12 Volt Refrigeration
- GE microwave
- Double stainless steel sink
- Seaward 6 gallon water heater
- Laminated Counter tops
- 7 Cabinets 3 Drawers

Electronics

- Garmin 182C charplotter
- Imray charts for Alantic crossing

- Furuno radar
- Autohelm ST7000 Autopilot needs service
- Standard Horizon Intrepid VHF
- Standard Horizon Eclipse VHF
- VHF, GPS Antennas

Electrical

- 2 -4D wet cell batteries, 1 Type 27 wet cell new Sept 2015
- Link 1000 Batterery monitor
- 80 Amps alternator Spare low output alternator
- 12V outlets
- 2 30 Amps shore power cords w/splitter

Mechanical

- Yanmar 4JHBE diesel engine w/3467 hrs
- 2 Mermaid 12K BTU reverse cycle AC units need service
- Racor Fuel Filter
- Pressure hot/cold water w/sumps
- 2 Jabsco manual heads w/macerator
- Engine Alarms

Sails

- Full Batten mail sail
- Spare main sail
- Main Sail cover
- 130% Genoa with Hood roller furling
- Whisker pole
- Mainsheet travel
- Wire standing rigging
- Topping Lift
- Lewmar winches: 2 #43, 1 #40, 3 # 16
- Lazy Jack

Ground Tackle

- 35# Danforth Plow with 200' chain
- Lewmar electric windlass
- Chain stopper

Others

- Bimini & side curtains partial enclosure
- Cockpit cushions
- Line storage box
- Fender and lines
- Swim ladder
- Flag halyard
- motor mount
- Nissan 9.8 hp outboard motor

Safety equipment

- ACR Catt || EPIRB new Sept 2015
- Revere Extreme offshore life raft needs re-certification
- Life Jackets self inflating with jack line teathers
- Horseshoe PFD
- USCG safety package
- 2 40' jack lines

Basic Information

Category: Cruising Sailboat

Model Year: 1989

Year Built: 1989

Country: United States

Dimensions

LOA: 41' 0" (12.50m)

Speed, Capacities and Weight

Displacement: 23000 Pounds

Water Capacity: 100 Gallons

Holding Tank: 45 Gallons

Fuel Capacity: 85 Gallons

Accommodations

Total Cabins: 2

Total Berths: 2

Total Heads: 2

Hull and Deck Information

Hull Material: Fiberglass

Engine Information

Engines: 1


Manufacturer: Yanmar

Model: 4JHBE


Engine Type: Inboard


Fuel Type: Diesel

PHOTOS









CONTACTS

Andrey Shestakov, leading yacht broker of the sales department of Shestakov Yacht Sales Inc. Shestakov Yacht Sales Inc., the official representative of the Miami/Fort Lauderdale FL headquarters.

Contact details

Email: andrey@shestakovyachtsales.com Web: shestakovyachtsales.com/en/

Telephones

USA: +1(954)274-4435

Office hours

Monday - Saturday: 9:00 - 21:00 EDT

Sunday: closed

Address



Harbour Towne Marina, 850 NE 3rd St, STE 213, Dania, FL 33004