


AZIMUT 55S OPN W/ SEAKEEPER — AZIMUT



Builder: <u>AZIMUT</u> **LOA**: 55' 0" (16.76m)

Year Built: 2015 **Beam**: 15' 7" (4.75m)

Model: Motor Yacht Min Draft: 3' 9" (1.14m)

Price: PRICE ON APPLICATION Cruise Speed: 30 Kts. (35 MPH)

Location: United States **Max Speed**: 35 Kts. (40 MPH)

Our experienced yacht broker, Andrey Shestakov, will help you choose and buy a yacht that best suits your needs **AZIMUT 55S OPN w/ Seakeeper — AZIMUT** from **our catalogue**. Presently, at **Shestakov Yacht Sales Inc.**, we have a wide variety of yachts available on **our sale's list**. We also work in close contact with all the big **yacht manufacturers** from all over the world.

If you would like to buy a yacht AZIMUT 55S OPN w/ Seakeeper — AZIMUT or would like help answering any questions concerning purchasing, selling or chartering a yacht, please call +1(954)274-4435

TABLE OF CONTENTS

TABLE OF CONTENTS	2
SPECIFICATIONS	3
Overview	3
Basic Information	3
Dimensions	3
Speed, Capacities and Weight	3
Accommodations	4
Hull and Deck Information	4
Engine Information	4
DETAILED INFORMATION	5
Options	5
Exterior	6
Internal Layout	7
Crew Cabin	10
Exclusions	11
Disclaimer	11
PHOTOS	12
CONTACTS	14
Contact details	14
Telephones	14
Office hours	14
Address	14

SPECIFICATIONS

Overview

This brand new 55S model is loaded with valuable upgrades and options including: Seakeeper Glendinning Cablemaster Raymarine Platinum Package Electronics Thermal video camera Teak decking throughout Telescopic gangway Electric awning for aft cockpit Electric shade for salon sunroof

Basic Information

Category: Motor Yacht Sub Category: Sport Cruiser

Model Year: 2015 Year Built: 2015

Country: United States

Dimensions

LOA: 55' 0" (16.76m) **Beam**: 15' 7" (4.75m)

Min Draft: 3' 9" (1.14m)

Speed, Capacities and Weight

Cruise Speed: 30 Kts. (35 MPH) Max Speed: 35 Kts. (40 MPH)

Displacement: 50706.32026 Pounds **Water Capacity**: 156 Gallons

Fuel Capacity: 423 Gallons

Accommodations

Total Cabins: 3 **Total Berths**: 6

Sleeps: 6 Total Heads: 2

Captain Cabin: True Crew Cabin: 1

Crew Berths: 1 Crew Sleeps: 1

Crew Heads: 1

Hull and Deck Information

Hull Material: Fiberglass Hull Color: MIAMI SILVER

Exterior Designer: Stefano Righini Interior Designer: Carlo Galeazzi

Engine Information

Engines: 3 Manufacturer: Volvo

Model: IPS 600 Engine Type: Inboard

Fuel Type: Diesel

DETAILED INFORMATION

Options

- Seakeeper Stabilizer
- Bow thruster
- Cockpit cabinet with BBQ, refirgerator and trash compartment
- Cockpit docking-manouvering station
- Cockpit table (with hi-low system and sunbathing cushions)
- Co-pilot seat at main helm
- Crew Cabin with Air Conditioning
- Dynamic positioning system skyhook
- Electric awning for aft cockpit
- Flagpole
- Floodlights installed on aft flybridge
- Glendenning cable master
- Hi-lo system for TV (TV not included)
- LED lighting for exterior and interior with dimmers in salon and cockpit
- Mosquito nets for portholes
- Painted Hull
- Raymarine Platinum Package
- Raymarine T270 thermal video camera
- Safe in master cabin
- Salon Dinette conversion: Includes adjustable
- Set of linen Crew cabin
- Set of linen (crew cabin excluded)
- Sunbathing cushions on bow
- Sunroof with glass panels
- Teak deck on swim platform
- Teak on garage door/second swim platform
- Teak on side decks
- Telescopic gangway
- Venetian blinds in salon
- Washer-dryer combo unit
- Wooden floor in salon and dinette

ADVANCED PACK:

- Chaincounter control at main helm
- Double Racor filters for main engines
- Electric mooring winches in cockpit
- External covers package + closure curtain for garage
- Miele appliances (microwave combo and cooktop
- Racor filter for generator

- Shore water plug
- Spare conduits connecting engine room/wheelhouse/radar arch
- Two side boarding gates in cockpit
- Organized addt'l storage in forward port sidehelm area ILO skylight
- Electric Shade for Salon Sunroof

Inclusions 2016 Yachtique Williams 285 Turbo Jet Tender

Exterior

Bow and Side Walks

- Teak Decking
- Anchor chain housing
- Chain wash pump system with direct water jet on the chain
- DELTA 25kg anchor
- 75-meter high-resistance gaged chain, diameter 10mm
- Stainless steel anchor holder
- 1500W winch
- 2 bitts (one per bulwark)
- Sunbed with two handrails and forwardfacing sofa in GRP Walkways
- Filling with diesel 1 refill per side
- Fresh water filling, 1 "Water" refill cap D.85mm without cover, starboard side
- Black water tank discharge, 1 "Waste" water cap D.75mm without cover, port side
- Intermediate bitts

Cockpit

- Aft access via two passages one from land (starboard side, where there is the gangway), and the other for platform access (port side)
- Saloon door in stainless steel with 4 panels (3 sliding)
- Cockpit bench in GRP, built into the deck
- Engine room access via cockpit bench, port side
- Engine unloading door
- Teak floor
- Warping stations
- Watertight spotlights inserted in the cockpit ceiling
- Fire extinguisher control with protective Plexiglas door
- Flexible fender holder in the cockpit bench
- Lockers for lines below the warping sta- tions (1 per side)
- Storage locker fore of the cockpit bench (starboard side)

- Bottle-holder/ glass-holderlockeronthe left side of the cockpit bench
- Cockpit cabinet (OPT)
- Built-in barbecue
- Washbasin with retractable hose tap
- Rubbish bin
- C47 VITRIFRIGO 12/24V fridge
- VITIFRIGO Ice maker with external tank

Platform and Garage

- GRP non-slip floor (diamond pattern)
- Tip-up platform acting as door for garage/sundeck platform/ramp for tender haulage
- Platform dimensions: "closed: 845 x 2483mm "open: 1820 x 2483mm
- Shore power socket on the left side of the top step, protected by a cover
- 2 handrails on sides of boat entrance
- External shower on port side
- Walkway lights on the steps of the cock- pit access ladder
- Non-slip floor
- Manual telescopic 4-rung swimming ladder in stainless steel, with removable handles located in the garage
- Aft fender holder with rhomboid section, in stainless steel
- Courtesy light inside the garage

Internal Layout

Salon/Dining

- A single room, with the galley on the starboard side
- Tip-up flap in galley, to hide the appliances when they are not being used
- 3-hob range
- Miele Microwave oven
- 1 stainless steel sink
- 130-liter fridge
- 90-liter freezer
- "C"-shaped sofa with 4 seats on port side
- Openable hard top (controls in wheelhouse).
- Carpeted floor
- Saloon door blind
- Halogen lighting
- Fixed table (can be opened, with storage area in the base)
- Suitable for installation of TV system with aerial
- Stainless steel handrail at top of stairs leading down to the cabins
- Ceiling and walls covered in fabric

- OPT saloon version
- Electric helm seat + co-pilot's seat
- Helm seat footrest
- Chaise lounge on port side

Helm

- Fixed helm seat + fixed bench
- Compartment for crockery under the seat
- Manually operated window
- Steering wheel
- The wheelhouse includes: Engine controls Miscellaneous switches (horn, navigation lights, windscreen wipers, etc) 12V cigarette lighter socket Raymarine easy cruising system Digital indicators of diesel level 7"" Volvo display 3 rpm indicators 3 engine start/stop keys

Master Cabin

- Located midship
- Diagonal double bed with headboard on starboard side
- Tip-up structure for accessing the large locker below
- Shelf behind the bed
- Vanity table with armchairs on the left side
- LED spotlights and lighting strips on ceiling and at base of bed
- 2 openable portholes, one per side (rectangular porthole inserted in the window)
- Rectangular hull windows
- Direct access to head
- 1 mirror on the vanity table
- 1 mirror in the wardrobe
- Aluminium Venetian blinds on the windows
- Fabric bulwark upholstery
- Fabric ceiling panels
- Carpeted floor
- 2 wall lights on headboard
- 2-panel wardrobe with shelves behind the headboard
- Walkway lights on the cabin access steps
- Electric sockets (next to the bed and under the vanity table)
- Suitable for installation of TV system with aerial

Master Head

- Located forward of the owner's cabin, on the port side
- Access from owner's cabin
- Top and oval washbasin in black Vetro Freddo
- TECMA toilet

- Chromed mixer tap
- Separate shower enclosure; flat shower door
- Shower column and seat in metallic black ABS
- Wall unit with 2 sliding panels above washbasin
- Lighting: ceiling light on wall unit, and spotlights in the shower
- 1 openable porthole with aluminum
- Venetian blind
- Flooring and grating in Zebrano wood
- Head extractor: forced intake (from the shower ceiling panel)
- 1 Toilet brush holder
- 2 Clothes hooks
- 1 Soap dispenser
- 1 Toilet roll holder
- 1 Towel rail
- 1 Plexiglas soap dish in shower

VIP Cabin

- Located in the bow
- Fixed double bed
- 2 wall units above the side windows
- 1 wardrobe with hanger bar on port side
- 1 wardrobe with shelves on starboard side
- Shelf on the sides of the bed, against the bulwark
- 2 under-bed lockers
- 2 wall lights on headboard
- Carpeted floor
- Fixed panoramic windows
- Rectangular hatchway leading onto forward sundeck
- Aluminium Venetian blinds on the windows
- Spotlight lighting
- Fabric bulwark upholstery
- Ceiling with fabric panels
- Direct access to VIP head
- Electric sockets next to headboard

Guest Cabin

- Located on starboard side
- 2 single beds, fixed
- 1 central nightstand between the beds
- 1 wardrobe with hanger bar and shelves
- Under-bed lockers
- Ceiling in GRP with fabric panels
- Fabric bulwark upholstery

- 1 openable round porthole
- Aluminium Venetian blind
- Carpeted floor
- Halogen spotlights lighting
- Wall lights on headboard

VIP/Guest Head

- Positioned abaft of the VIP cabin on the port side
- Direct access from the VIP cabin or from the corridor
- TECMA toilet
- Top in Zebrano wood and oval washbasin in black Vetro Freddo
- Chromed mixer tap
- 3-door round shower, not separated
- Shower column in metallic black ABS
- Wall unit with 2 sliding panels above washbasin
- Lighting: ceiling light on wall unit, and spotlights in the shower
- 1 round openable porthole with aluminium Venetian blind
- Flooring and grating in Zebrano wood
- Natural air extraction
- 1 toilet brush holder
- 2 clothes hooks
- 1 soap dispenser
- 1 toilet roll holder
- 1 towel rail
- 1 Plexiglas soap dish in shower

Crew Cabin

- Access via rectangular hatchway with lock closure
- Located in the fore part of the boat
- 1 single tip-up bed
- 1 openable round porthole on the star- board side
- 2 wardrobes (1 on each bulwark)
- 2 flexible removable bags
- Spotlights lighting
- 1 electric socket
- Suitable for installation of TV system with aerial
- Crew head
- Tecma toilet
- Shower with anti-spray curtain
- Shower grating
- Washbasin with flexible hose tap for shower


Exclusions


Owner's personal belongings.

Disclaimer

The Company offers the details of this vessel or yacht in good faith but cannot guarantee or warrant the accuracy of this information nor warrant the condition of the vessel. A buyer should instruct his representatives, agents, or his surveyors, to investigate such details as the buyer desires validated. This vessel or yacht is offered subject to prior sale, price change, or withdrawal without notice.

PHOTOS





CONTACTS

Andrey Shestakov, leading yacht broker of the sales department of Shestakov Yacht Sales Inc. Shestakov Yacht Sales Inc., the official representative of the Miami/Fort Lauderdale FL headquarters.

Contact details

Email:

Web: shestakovyachtsales.com/en/

andrey@shestakovyachtsales.com

Telephones

USA: **+1(954)274-4435**

Office hours

Monday - Saturday: **9:00 - 21:00** EDT Sunday: **closed**

Address



Harbour Towne Marina, 850 NE 3rd St, STE 213, Dania, FL 33004