

# **37FT 2010 SEA RAY SUNDANCER** — SEA RAY



Builder: <u>SEA RAY</u>

Year Built: 2010

Model: Cruiser

Price: PRICE ON APPLICATION

Location: United States

LOA: 37' 0" (11.28m) Beam: 12' 0" (3.66m) Min Draft: 2' 3" (0.69m) Max Draft: 3' 1" (0.94m)

Our experienced yacht broker, Andrey Shestakov, will help you choose and buy a yacht that best suits your needs **37ft 2010 Sea Ray Sundancer — SEA RAY** from **our catalogue**. Presently, at **Shestakov Yacht Sales Inc.**, we have a wide variety of yachts available on **our sale's list**. We also work in close contact with all the big **yacht manufacturers** from all over the world.

If you would like to buy a yacht **37ft 2010 Sea Ray Sundancer** — **SEA RAY** or would like help answering any questions concerning purchasing, selling or chartering a yacht, please call **+1(954)274-4435** 

# **TABLE OF CONTENTS**

TABLE OF CONTENTS	2
SPECIFICATIONS	3
Overview	3
Basic Information	3
Dimensions	4
Speed, Capacities and Weight	4
Accommodations	4
Hull and Deck Information	4
Engine Information	4
DETAILED INFORMATION	5
Specs	5
Exclusions	10
Disclaimer	10
PHOTOS	11
CONTACTS	13
Contact details	13
Telephones	13
Office hours	13
Address	13

# **SPECIFICATIONS**

## **Overview**

Original owner 2010 37 Sea Ray Sundancer with only 200 hours on her Twin MerCruiser 8.2 ECT MPI. All of her scheduled maintenance work has been completed and she is ready for her new owners.

- \*\*PASSPORT WARRANTY UNTIL 8/20/2018\*\*
- Filter and oil change on MAINS & GEN 200 HOUR SERVICE 3/23/2016
- Bottom paint & Zincs- 2015
- New Risers & manifolds 2014
- New tide seals dripless shaft logs- 2016
- New alternator 2015
- New Catalyst Convertor 2015
- Replaced starboard engine exhaust manifold, catalyst and O2 sensor 5/2/16
- Replaced Port engine O2 sensor 12/22/2015
- Replaced port and starboard alternators 3/23/2016.
- Replaced port and starboard O2 sensors, Catalysts, exhaust collectors and exhaust manifolds – 4/29/2014
- Kohler Generator 5.0 ECD- 25 hours
- Cockpit TV & Mid cabin Flatscreen
- Underwater lights- White
- Sirius Radio
- Optional Hard wood floors in saloon.
- Washed regularly and waxed every 5 months
- DYSID:2988803

# **Basic Information**

Category: Cruiser

Sub Category: Express

Model Year: 2010

Year Built: 2010

**Country**: United States

<b>.</b> .	-
Dimer	isions

<b>LOA</b> : 37' 0" (11.28m)	<b>Beam</b> : 12' 0" (3.66m)
<b>Min Draft</b> : 2' 3" (0.69m)	<b>Max Draft</b> : 3' 1" (0.94m)

# Speed, Capacities and Weight

Displacement: 18064 Pounds

Holding Tank: 28 Gallons

Water Capacity: 50 Gallons

Fuel Capacity: 225 Gallons

Accommodations

Total Berths: 4

Total Heads: 1

# Hull and Deck Information

Hull Material: Fiberglass

Hull Configuration: Deep Vee

# **Engine Information**

Engines: 2

Model: 496 MAG

Fuel Type: Gas/Petrol

Manufacturer: Magnum

Engine Type: I/O

# **DETAILED INFORMATION**

# Specs

Specs Hull Shape: Deep Vee Dimensions Beam: 12 ft 0 in Minimum Draft: 2 ft 3 in Maximum Draft: 3 ft 1 in Deadrise: 21 ° at Transom Dry Weight: 18064 lbs Engines Engine 1: Engine Brand: Mercruiser Year Built: 2010 Engine Model: 8.2 ECT MPI Engine Type: Inboard (V-DRIVE) Engine/Fuel Type: Gas/Petrol Location: Starboard

Engine Hours: 200

Engine Power: 375 HP

Engine 2: Engine Brand: Mercruiser Year Built: 2010 Engine Model: 8.2 ECT MPI Engine Type: Inboard (V-DRIVE) Engine/Fuel Type: Gas/Petrol Location: Port Engine Hours: 200 Engine Power: 375 HP

Tanks Fresh Water Tanks: (50 Gallons) Fuel Tanks: (225 Gallons) Holding Tanks: (28 Gallons) Accommodations Number of single berths: 4 Number of heads: 1

**Descriptions Accommodations** 

The 2010 Sea Ray 370 Sundancer. The generous dimensions of this express-style boat make it exceptionally qualified for cruising and entertaining. A roomy interior with forward V-berth, big mid-stateroom and convertible salon sofa can sleep six in comfort. Plus there's a full galley and head, and a 26-inch flatscreen TV with remote DVD player located in the salon. The mid-statroom & cockpit are also equipped with a flatscreen TV's with remote DVD players.

As you enter through the companion way, down four steps to the salon the first thing you will notice is well laid out and spacious interior dressed with medium cherry interior wood finish accented by the Mokala/Prairie Tan-Aurora upholstery throughout. At the bottom of the stairs on the port midship is the head featuring a full vanity with Sink, mirror and vaccu-flush head and full shower stall with collapsible doors. Next is the Galley featuring all of the amenities of home with ample storage that runs along the port beam. Straight ahead is raised V-berth with additional storage underneath.

Directly across from the galley, down the starboard midship is convertible couch and stow away wood table with large Flatscreen TV and excellent gunwale storage. Next to the convertible couch is a built in hardtop end table with built in upper cabinet that conceals the AC/DC control panel and above is the entertainment center with CD/DVD controls. Immediately aft you will find the mid-stateroom with generous room, storage, privacy curtain and equipped with flatscreen TV.

#### **Cabin Features**

Carbon Monoxide Monitor Medium Cherry Interior Wood Finish w/ Interior 1A-Mokala/Prairie Tan-Aurora Lighting, 12V Lighting, Direct & Indirect Lighting, LED Accents Outlets, 120V GFI Protected Pillows, Accent Shades, Pleated: Hull Windows Stereo, Sony®: 12V AM/FM Single CD, iPod Connector (Cabin & Helm), 6-Disc CD Changer, Amplifier, Speakers (2-Cabin, 4-Cockpit, 2-Transom) & Digital Cockpit Remote Control & Speaker Selector Switches Storage, In-Floor V-Berth

Berth, Double (Island Style): w/Electrically Actuated Extension & Posturepedic® Backrest w/Visco Elastic Foam Mattress & Storage Below Curtain, Privacy (Hideaway) Mirrored Rope Locker, Bulkhead Sheet Set, Fitted: (Neutral Color) Storage Cabinet: w/Shelves - Port Storage, Gunwale Cabinets Storage, Hanging Locker: Starboard Mid-Stateroom

Curtain, Privacy (Hideaway) Mirrored Bulkhead Seating, Conversation Area: Converts to Double Berth w/Slide-Out Base & Dedicated Filler Cushion Storage Storage, Upper & Lower: (Port & Starboard) Window: Fixed w/Curtain TV, 15" Flatscreen: w/Remote DVD Player, Gaming System Port, DVD Storage, Coax Outlet & Gain Control Salon

Lighting, 12V Seating, Sofa: Coverts to Bed Storage, Gunwale Cabinets Toshiba TV, 26" Flatscreen: w/Remote DVD Player, Gaming System Port, DVD Storage, Coax Outlet & Gain Control Table: Sofa End - Solid Surface Table: Solid Wood w/Dedicated Storage Cockpit Features

Wet Bar: w/Solid-Surface Countertop, Stainless Steel Sink, Faucet, Stainless Steel Handrail & Storage Below Built in Electric Grill Flat Screen TV Mermaid Cockpit AC M16.500 Beverage Holders (12) Carpet Liner, Snap-In Door, Cabin Entry (Sliding & Lockable): Fiberglass w/Integral Steps Transom Door: Acrylic w/Stainless Steel Frame Floor Liner, Fiberglass: Self-Bailing Hardtop, Molded Fiberglass (Seamless): w/Overhead Lighting Hatch, Engine Room: Electrically Actuated w/Emergency Pull Handle & Prop Rod Lighting, Indirect Outlet, 120V GFI Protected Outlet, 12V Accessory Refrigerator, Dual-Voltage: 120V/12V Seating, Pivoting Helm Bench: w/Dual Flip-Up Thigh-Rise Bolsters, Adjustable Captain's Seat & Fiberglass Storage Base Seating, Pivoting Port Companion Bucket: w/Fiberglass Seat Shell & Fiberglass Steps, Boarding: (Molded-In) Storage: Starboard Coaming Storage Base Storage, Side Panel: Helm Table, Cockpit: Solid Teak w/Dedicated Storage & Sun Pad Filler Cushions Head

Flooring, Simulated Teak Handrail, Stainless Steel Head (VacuFlush®) Head, Enclosed: Full Fiberglass w/Separate Shower Stall & Shower Door Mirror, Head Door: Full Length Mirror, Vanity Power Vent, 12V Shower Wand: w/Vertical Adjustment Storage, Medicine Cabinet Storage, Upper Shelves: w/Stainless Steel Rails - Shower Area Vanity: w/Sink, Solid-Surface Countertop, Single-Lever Faucet & Storage Below

#### Galley

The Sundancer 370 boasts a spacious galley with all of the comforts of home. European styling with a Domestic refrigerator/freezer, separate refrigerator drawer for additional refrigeration options, LG Microwave and 2 burner electric stove. The large countertop with ample storage, stainless steel sink and faucet with pullout sprayer provides plenty of room for preparing meals for entertaining or family dinners.

Countertop, Solid-Surface: w/Stainless Steel Sink & Single-Lever Faucet w/Pullout Sprayer Handrail, Stainless Steel Lighting, 12V LG Microwave oven Outlet, 12V Accessory Power Vent, 12V Dometic Refrigerator, Drawer 12V Dometic Refrigerator, Dual-Voltage: 120V/12V w/Black Face Storage, Drawers: w/Cutlery Insert Storage, Upper & Lower Kenyon stove, Two Burner (Recessed): 120V w/Solid-Surface Cover w/Dedicated Storage Trash Receptacle

Engines & Mechanical Systems

This 2010 Sea Ray 370 Sundancer is powered by the preferred MerCruiser 8.2 ECT with only 200 hours.

Engine 1:

Engine Brand: MerCruiser

Engine Model: 8.2 ECT MPI

Engine Type: Inboard

Engine/Fuel Type: Gas/Petrol

Engine Hours: 200

Engine 2:

Engine Brand: MerCruiser

Engine Model: 8.2 ECT MPI

Engine Type: Inboard

Engine/Fuel Type: Gas/Petrol

Engine Hours: 200

Air Conditioning / Heating

Custom Integral Vent System Reverse Cycle System: (16,000 BTU) Cockpit AC Mermaid M16.500

Bonding System: w/Zinc Hull Plate (V-Drives Only) Propeller Shafts, 1 1/2": Stainless Steel (2) - Aquamet 19 (V-Drives Only) Propellers, Nibral 3-Blade: (V-Drives Only) Rudders, Manganese-Bronze: (V-Drives Only) Seacocks: Engines (V-Drives Only) Shaft Logs, Dripless: w/Extra Seal Carrier Kit (V-Drives Only) Struts, Manganese-Bronze: (V-Drives Only) Trim Tabs, Hydraulic Engine Room

Bilge Pump, 12V Automatic Bilge Pumps, 12V: Automatic High-Water (1 Bilge, 1 Cabin) Blowers, 24V Bilge (2) Fire Suppression System: Automatic w/Manual Pull Insulation, Engine Room - 2": w/Vinyl Barrier Lighting, 12V Oil Filters - Remote Underwater Exhaust System: Patented (V-Drives Only) Fuel System

Fuel Lines (USCG - Type A-1) Fuel Tanks, Aluminum: w/Electric Shutoff Valves & Ultrasonic Sending Units Waste Systems

Head System, VacuFlush® Holding Tank (28-Gallon): w/Dockside Pump-Out Holding Tank Level Indicator: MDP Sump Box: w/Pump - Automatic Water System

Freshwater Washdown Spigot Pressure Water System: w/High Volume 12V Pump Shower, Cockpit: Hot & Cold, Stainless Steel Water Heater, (6 Gallon): 120V w/Exchanger Water Inlet, Dockside Water Manifold System Water Tank (50-Gallon) Windlass System

Quick High Performance stainless steel anchor windlass Anchor Chute: Stainless Steel Anchor Rope/Chain Storage: w/Gas-Assisted Hatch Delta 30 Lbs stainless steel anchor Windlass, Rope/Chain: w/Foot Switches

Deck & Hull

Bow & Stern Eyes, Stainless Steel Cleats, Custom Sea Ray 10" (8): Thru-Bolted -Stainless Steel Deck Fill Plates: Stainless Steel Drain Plugs, Brass-Threaded: Garboard (2) Gel Coat, Arctic White: Hull color BLACK painted by Marine Max Graphics, Striping Handrails, Stainless Steel: Hardtop (3) Handrails, Stainless Steel: Transom (2) Handrails, Stainless Steel: Windshield (2) Hatch, Deck Vent: Translucent w/Locks & Sky Screen Cover Hull Portlight Hull Windows: Extra-Large Fixed (2), Opening w/Screen (1) Light, Stern Lights, Navigation: Stainless Steel Resin, High-Performance Vinylester Rub Rail, PVC: w/Stainless Steel Insert Seating, Foldaway: Aft-Facing, Transom Skylights (2) Storage, Transom Wall: (For Fenders & Gear) Swim Platform, Integral/Extended: w/Concealed Stainless Steel Four-Step Swim Ladder Thru-Hull Fittings: Stainless Steel Toe Rail: Molded Fiberglass - Deck Vent System, Engine Room: Integral w/Stainless Steel Accents Windshield Wipers: Self-Parking Windshield, Tempered/Tinted Curved Glass: w/Walk-Thru, Sliding Vent & Stainless Steel Supports

#### Navigation & Electronics

Raymarine E 120/GPS/Chartplotter Stereo, Sony: 12V AM/FM Single CD, iPod Connector (Cabin & Helm), 6-Disc CD Changer, Amplifier, Speakers (2-Cabin, 4-Cockpit, 2-Transom) & Digital Cockpit Remote Control & Speaker Selector Switches 5.0 kW Kohler ® 5ECD Low Emission - Gas: 120V/60 Cycle Electronics Circuit, 30 Amp: w/Fuse Panel VHF Radio

#### Electrical System

#### **Control Station**

Alarms, High Water: Bilge & Cabin Compass Horn Instrument Panels: High-Gloss Burl Steering Wheel, Wood-Accent Steering, Power Assisted: w/Tilt Wheel Switch Pads: Illuminated Weatherproof Electronic w/ISO Symbols & Dimmer Control 2 Optima 12V Group 31 1150 MCA Blue Top house batteries ProNautic 12-40P 40 Amps automatic Battery Charger/Converter 120V/60 Cycle Digital Switching Systems, LLC Power Core 210, Pi series Battery Solenoid Switches, 12V (3) Battery Trays: w/Mounts Breaker Panels, Waterproof: Power Module Enclosures & Dash Dimmer (Helm & Engine Room) Galvanic Isolators (2) Panel, DC Main Breaker Panel, Main Distribution: AC/DC w/Voltage & Current Meters Shore Power, Dual 30 Amp/120V/60 Cycle: w/50' Cords & Adapters TV Inlet: w/TV Antenna & TV Shore Cord Wiring, Color-Coded: w/Chafe Protection

#### Additional Equipment

full black cockpit cover that goes over the front glass and snaps in on the port and starboard side. Aft Curtain: w/Bungee Cords Dash Cover Front Curtains Side Curtains Additional options onboard Anchor Washdown System Grill, Cockpit: Built-In (120V/60 Cycle) Stainless Steel Macerator: w/Seacock Interlock System iPad & iPod connections (2) at cabin lockers Toshiba (2) TV, 15" Flatscreen: w/DVD Player & Gaming System Port- cockpit & midstateroom Toshiba TV, 26" Flatscreen: w/DVD Player & Gaming System Port- salon Vacuum System, Central: 120V/60 Cycle (Beam®) Digital Switching Systems, LLC Power Core 210, Pi series Cockpit Fridge and Freezer (Dual Voltage)

#### Ket Features

Twin MerCruiser 8.2 MPI 375hp Weatherproof switch pads and breaker panels with Electronic Interface Modules (EIM) Cockpit wet bar with solid-surface counter-top and refrigerator Extra-large hull windows give interior an open, airy feeling Pivoting double helm and port companion seats Standard hardtop Electrically actuated engine access hatch Foldaway Transom Seat creates aft-facing seating on spacious integrated swim platform Standard flatscreen TV with remote DVD player Wide open, spacious cabin with abundant storage throughout Large solid-surface galley countertop and abundant storage above and below Water manifold system

Kohler 5.0 ECD generator.


## **Exclusions**

Owner's personal belongings.


### Disclaimer


The Company offers the details of this vessel or yacht in good faith but cannot guarantee or warrant the accuracy of this information nor warrant the condition of the vessel. A buyer should instruct his representatives, agents, or his surveyors, to investigate such details as the buyer desires validated. This vessel or yacht is offered subject to prior sale, price change, or withdrawal without notice.

# PHOTOS









# CONTACTS

Andrey Shestakov, leading yacht broker of the sales department of Shestakov Yacht Sales Inc. Shestakov Yacht Sales Inc., the official representative of the Miami/Fort Lauderdale FL headquarters.

# **Contact details**

Email: andrey@shestakovyachtsales.com

Web: shestakovyachtsales.com/en/

# Telephones

USA: +1(954)274-4435

# **Office hours**

Monday - Saturday: 9:00 - 21:00 EDT

Sunday: closed

# Address



Harbour Towne Marina, 850 NE 3rd St, STE 213, Dania, FL 33004