

PANDA II — CRUISERS



Builder: CRUISERS LOA: 39' 0" (11.89m)

Year Built: 2006 **Beam**: 13' 8" (4.17m)

Model: Motor Yacht

Price: PRICE ON APPLICATION

Location: United States

Our experienced yacht broker, Andrey Shestakov, will help you choose and buy a yacht that best suits your needs **Panda II — CRUISERS** from **our catalogue**. Presently, at **Shestakov Yacht Sales Inc.**, we have a wide variety of yachts available on **our sale's list**. We also work in close contact with all the big **yacht manufacturers** from all over the world.

If you would like to buy a yacht **Panda II — CRUISERS** or would like help answering any questions concerning purchasing, selling or chartering a yacht, please call +1(954)274-4435

Panda II — CRUISERS

TABLE OF CONTENTS

TABLE OF CONTENTS	2
SPECIFICATIONS	3
Overview	3
Basic Information	6
Dimensions	6
Speed, Capacities and Weight	6
Accommodations	6
Hull and Deck Information	6
Engine Information	7
PHOTOS	8
CONTACTS	12
Contact details	12
Telephones	12
Office hours	12
Address	12

Panda II — CRUISERS Page 3 of 12

SPECIFICATIONS

Overview

OWNER WILL CONSIDER ALL REASONABLE OFFERS!!

At one time, buying a Motoryacht meant choosing a design that stressed volume over style, and home-like accommodations and comfort systems over speed. With the Cruisers 385 Motoryacht, the gap between livability and sparkling performance narrows to nothing.

The 385 is the smallest of three aft-cabin Motoryachts offered by Wisconsin-based Cruisers Yachts, but like its larger siblings the 385 brings the benefits of the builder's 52 years of experience designing good-looking, great-performing express cruisers. The 385 Motoryacht displays a blend of American and Euro-styling that is distinctly Cruisers and a turn of speed that will make other Motoryacht owners envious.

From the top down, there's plenty to like about the 385 Motoryacht's design. The flying bridge has a fore-and-aft, adjustable, double-width captain's seat with independent flip-up bolsters for an occasional elevated view forward, and a companion lounge to port for those who want to enjoy the view and keep the helmsman company. Sight lines are excellent, even aft, because the hardtop's leading edge is set back to allow a good view of the corners when backing in.

PANDA II is loaded with equipment and features a designer interior. She is mechanically squared away and in turnkey condition Boat Name PANDA II Dimensions LOA: 39 ft 0 in Beam: 13 ft 8 in Maximum Draft: 3 ft 3 in Displacement: 23500 lbs Bridge Clearance: 15 ft 8 in Engines Engine 1: Engine Brand: Volvo Year Built: 2006 Engine Model: 8.1 Gxi Engine Type: Inboard Engine/Fuel Type: Gas/Petrol Location: Port Engine Hours: 385 Drive Type: Direct Drive Engine Power: 420 HP Engine 2: Engine Brand: Volvo Year Built: 2006 Engine Model: 8.1 Gxi Engine Type: Inboard Engine/Fuel Type: Gas/Petrol Location: Starboard Engine Hours: 385 Drive Type: Direct Drive Engine Power: 420 HP Tanks Fresh Water Tanks: (68 Gallons) Fuel Tanks: (300 Gallons) Holding Tanks: (51 Gallons)

Panda II full specifications

Accomodations Sleeps 11 in two staterooms, convertible dinette and settee in salon & convertible settee at helm area.

Panda II — CRUISERS Page 4 of 12

Interior is redecorated in African motif.

Vessel Walkthrough Forward stateroom sleeps 3 w/elevated bunk to starboard. Overhead hatch & portholes equipped with bug screens. Vinyl padded sidewalls and ceiling with recessed ceiling lights. Electrical outlets and A/C vent plus thermostat and CO2 detector. Privacy doors for salon and forward head. All cabinet doors and drawers have high gloss cherry-wood finish. Flat screen Sharp TV w/ Magnavox Blue RayDVDplayer. Carpet has protective traffic runners.

Forward head has privacy doors and separate shower with folding smoked glass doors, entire head has fiberglass interior. Solid surface Corian countertop w/ integral basin with chrome faucet, mirrored vanity above and cabinet storage below with under cabinet lighting. Cabinets have high gloss cherry finish. Recessed light in ceiling, exhaust fan, GFI outlet and A/C vent. Elevated toilet bowl with macerator & Tankwatch tank monitor. Separate controls for flush & bowl fill.

Galley has teak & holly floors with traffic runners. Comes equipped with Princess 2 burner flattop stove, side-by-side Navakool refrigerator freezer, microwave-convection oven and coffee maker. Convenient under-cabinet lighting. Smooth surface Corian countertop with covers for double sinks as well. All cabinets, trim and drawers have high gloss cherry-wood finish.

Dinette has convertible settee with leatherette cushions and seat backs, custom solid wood tabletop with tasteful African motif design. Nice storage area below seats.

Salon features comfortable leatherette wrap-around settee which converts to sleeper. Fully carpeted with traffic runners and high gloss cherry finish shelves, cabinets & trim. Vinyl padded sidewalls & ceiling, recessed ceiling lights. Accordion style blinds on upper windows and horizontal pull blinds for lower windows. Central Vacuum system and 2 way light switches. 22" Sole flat-screen HDTV, Sony 5 disc CD/DVD player. Ample A/C vents.

Aft stateroom has privacy door and is also fully carpeted w/ traffic runners and threshold lighting. Center Islandqueen berth w/custom mattress, mirrored headboard and African motif carried out on comforter and pillows. Horizontal pull drapes over windows and matching for aft hatch. Cedar lined hanging locker w/shelves & light. 2 portholes to starboard, and fully functional aft hatch allowing egress. Recessed ceiling lights, CO2 detector and A/C thermostat.

Acquos 13"HDTV flat-screen TV and Vizio Blue Ray DVD player. Splendide 2000 single unit washer & dryer.

Ensuite head features separate shower with integral seat and smoked glass door. Electric flush toilet, macerator, Tankwatch monitor and separate controls for flush & bowl fill. Solid surface Corian countertop with integral sink. Recessed ceiling lights in head and shower. High gloss cherry finish cabinets with under cabinet lighting. Privacy

Panda II — CRUISERS Page 5 of 12

door with full length mirror, AC vent, exhaust fan and 2 functioning portholes.

Galley Teak & holly floors with traffic runners Princess 2 burner flat-top stove Side-byside Navakool refrigerator freezer Microwave/Convection oven Coffee maker Under cabinet lighting Smooth surface Corian countertop with covers for double sinks

Electronics Raymarine VHF Raymarine E120- Chart plotter, GPS, Radar 3 Flat screen TV's w/DVDplayers 1 Clarion 6CD/AM/FM/MP3 player 10 stereo speakers, 1 subwoofer

Electrical 4 batteries Kohler 7.3 kw generator w/sound shield - 681 hrs 2- Intel power marine inverter/battery chargers 120v - 30 amp AC 12v DC/30 amp shore cords Battery parallel tie system Battery isolation

Deck & Hull Full enclosure with 2104 Isinglass & U-zips Fully carpeted flooring within confines of enclosed area Wet bar Icemaker U-Line refrigerator 7 speakers, 1 subwoofer Clarion 6CD/AM/FM/MP3 player Hardtop for aft deck, bimini for helm area Recessed lights in hardtop Courtesy floor lighting Aft deck seating with storage below Wrap around settee in helm area w/removable table (converts to sleeper) Leather wrapped helm wheel Separate throttle & transmission controls Sliding adjustable captain & mate's seat, folding bolster for captain Sun-pads for bow with covers Sunbrella for fwd windshield Easy access from port & starboard sides of boat to bow SS rails Wing doors on aft deck Snap davits Hot & cold transom shower Integral swim platform Stowable telescopic swim ladder SS handrail for steps leading to aft deck Fender storage rack

Mechanical Twin Volvo 8.1 GXi - 385 hrs, fresh water cooled

New manifolds on both engines installed 2014

Fireboy fire suppression system Lighted enginecompartment Fuel crossover system 2 spare props Misc. spare parts Side Power bow thruster w/ dedicated battery 3 bilge pumps High water alarm Jabsco spotlight w/remote at helm Maxwell windlass w remote at helm & foot controls Docking lights, boarding lights Spreader lights Trim tabs Faria gauges with brushed SS rings Rudder angle indicator Fuel crossover system Engine alarms Bilge blowers Bilge blower for generator Bronze sea cocks & thru hulls for all underwater fittings 2-Cruisair 16,000 BTU reverse cycle air conditioners Tecma heads Tankwatch holding tank monitor Splendide 2000 washer/dryer unit Central vacuum system Macerators 11 Gal. hot water heater

Broker Comments Ideal family cruiser with an abundance of sleeping arrangements plus plenty of room inside and out. Owners have adorned interior with a 'pleasing to the eye' African motif. Great sound system for the exterior as well. Original owner takes great care of this boat, all maintenance is up to date. Purchased new by current owner in 2008.

Panda II — CRUISERS Page 6 of 12

Basic Information

Category: Motor Yacht Sub Category: Cruiser

Model Year: 2006 Year Built: 2006

Country: United States

Dimensions

LOA: 39' 0" (11.89m) **Beam**: 13' 8" (4.17m)

Clearance: 15' 8" (4.78m)

Speed, Capacities and Weight

Displacement: 23500 Pounds Water Capacity: 68 Gallons

Holding Tank: 51 Gallons Fuel Capacity: 68 Gallons

Accommodations

Total Cabins: 2

Hull and Deck Information

Hull Material: Fiberglass

Panda II — CRUISERS Page 7 of 12

Engine Information


Engines: 2 Manufacturer: Volvo

Model: 8.1 Gxi Engine Type: Inboard


Fuel Type: Gas


Panda II — CRUISERS Page 8 of 12

PHOTOS



Panda II — CRUISERS Page 9 of 12







Panda II — CRUISERS Page 12 of 12

CONTACTS

Andrey Shestakov, leading yacht broker of the sales department of Shestakov Yacht Sales Inc. Shestakov Yacht Sales Inc., the official representative of the Miami/Fort Lauderdale FL headquarters.

Contact details

Email:

Web: shestakovyachtsales.com/en/

andrey@shestakovyachtsales.com

Telephones

USA: +1(954)274-4435

Office hours

Monday - Saturday: **9:00 - 21:00** EDT Sunday: **closed**

Address



Harbour Towne Marina, 850 NE 3rd St, STE 213, Dania, FL 33004