


2013 EVERGLADES 325C —

EVERGLADES



Builder: EVERGLADES LOA: 32' 0" (9.75m)

Year Built: 2013 **Beam**: 10' 8" (3.25m)

Model: Sport Fisherman **Min Draft**: 3' 1" (0.94m)

Price: PRICE ON APPLICATION

Location: United States

Our experienced yacht broker, Andrey Shestakov, will help you choose and buy a yacht that best suits your needs **2013 Everglades 325C** — **EVERGLADES** from **our catalogue**. Presently, at **Shestakov Yacht Sales Inc.**, we have a wide variety of yachts available on **our sale's list**. We also work in close contact with all the big **yacht manufacturers** from all over the world.

If you would like to buy a yacht **2013 Everglades 325C** — **EVERGLADES** or would like help answering any questions concerning purchasing, selling or chartering a yacht, please call **+1(954)274-4435**

TABLE OF CONTENTS

| TABLE OF CONTENTS | 2 |
|------------------------------|----|
| SPECIFICATIONS | 3 |
| Overview | 3 |
| Basic Information | 3 |
| Dimensions | 3 |
| Speed, Capacities and Weight | 3 |
| Accommodations | 4 |
| Hull and Deck Information | 4 |
| Engine Information | 4 |
| DETAILED INFORMATION | 5 |
| Overview | 5 |
| Exclusions | 7 |
| Disclaimer | 7 |
| PHOTOS | 8 |
| CONTACTS | 12 |
| Contact details | 12 |
| Telephones | 12 |
| Office hours | 12 |
| Address | 12 |

SPECIFICATIONS

Overview

This 2013 Everglades 325 is well maintained, lightly used and has always been kept in dry stack. The boat was ordered with all the right options by this original owner. Options include 350 HP Yamahas, Simrad electronics, Lumitec underwater lights, big transom live well, light bar over the helm, Yamaha stereo, Cannon downriggers, Lewmar electric windlass. The Everglades is a proven offshore ride, with ample storage, fishing accessories and lots of extra seating. Sellers have bought a bigger boat and are ready for offers.

Basic Information

Category: Sport Fisherman Sub Category: Center Console

Model Year: 2013 Year Built: 2013

Country: United States Vessel Top: Hardtop

Cockpit: Yes

Dimensions

LOA: 32' 0" (9.75m) **LWL**: 32' 8" (9.96m)

LOD: 34' 8" (10.57m) **Beam**: 10' 8" (3.25m)

Min Draft: 3' 1" (0.94m) **Clearance**: 8' 9" (2.67m)

MFG Length: 32' 5" (9.88m)

Speed, Capacities and Weight

Displacement: 9500 Pounds **Gross Tonnage**: 1 Pounds

Water Capacity: 35 Gallons Holding Tank: 9 Gallons

Fuel Capacity: 306 Gallons

Accommodations

Total Heads: 1

Hull and Deck Information

Hull Material: Fiberglass

Engine Information

Engines: 2 Manufacturer: Yamaha

Model: LF350 Engine Type: Outboard

Fuel Type: Gas

DETAILED INFORMATION

Overview

Twin Yamaha 350 model LF350 Four stroke Motors

Retractable swim ladder off starboard transom

2 Lumitec underwater lights out the transom

6 Rod holders mounted at transom

Retractable Aft seating facing foward

Transom Live well with clear lid

Transom fish box in transom

Recessed cockpit drains

Bilge storage

Pull-up cleats

Coaming bolsters in cockpit

Dive door on port side

Fresh and saltwater washdown in the cockpit with freshwater shower

Large tackle station aft of helm seating

Sink with fresh and saltwater

Ample tackle drawers with 4 on each side of tackle station

Large Storage area under tackle sink

Large storage area under helm seating

7 Rod holders mounted to aft hard top

Single cockpit spreader light at center of aft hard top

Canvas life jacket storage under hard top

Dive ladder storage under gunnel

Large cushioned helm seats with back and arm rests

Everglades molded center console with hard glass front and sides

Large command console with steering and Yamaha controls and displays

Electronics console with switch panel, Yamaha and auto pilot displays

Electronics panel over console with VHF radio, stereo and switch panel

Lighting under hard top

LED Navigation lights

Hand rails to each side of center console

Windsheild wiper for forward window

Head and storage area under console

Seating forward of Console with back and arm rests

Light bar over hard top forward facing

Side facing spreader lights each side of hard top

Large U shaped bench seating area forward with electronic table.

Cushion inserts for forward seating when table is in down position

Powder coated aluminum hand rails along bow

Large storage areas under forward seating

LED courtesy lighting

Under gunnel storage

Large bilge storage area forward seating

Anchor locker with Lewmar windlass, rode and chain

Electric Head under console

Bilge pumps (3)

Battery charger

Shore power

12V Electrical circuits

Simrad Electronics with Chart Plotter, Sounder and radar

Richie compass

Auto Pilot

Yamaha Stereo System, Icom VHF radio

Fishing equipment: Live well, rod holders, Outriggers, 2 Cannon down riggers with storage brackets, Live well in transom, teaser reels


Exclusions


Owner's personal belongings.


Disclaimer


The Company offers the details of this vessel or yacht in good faith but cannot guarantee or warrant the accuracy of this information nor warrant the condition of the vessel. A buyer should instruct his representatives, agents, or his surveyors, to investigate such details as the buyer desires validated. This vessel or yacht is offered subject to prior sale, price change, or withdrawal without notice.

PHOTOS









CONTACTS

Andrey Shestakov, leading yacht broker of the sales department of Shestakov Yacht Sales Inc. Shestakov Yacht Sales Inc., the official representative of the Miami/Fort Lauderdale FL headquarters.

Contact details

Email:

Web: shestakovyachtsales.com/en/

andrey@shestakovyachtsales.com

Telephones

USA: **+1(954)274-4435**

Office hours

Monday - Saturday: **9:00 - 21:00** EDT Sunday: **closed**

Address



Harbour Towne Marina, 850 NE 3rd St, STE 213, Dania, FL 33004