


# SABRE 42 SALON EXPRESS — SABRE YACHTS



Builder: SABRE YACHTS LOA: 42' 0" (12.80m)

**Year Built**: 2017 **Beam**: 14' 0" (4.27m)

Model: Cruiser

**Price:** PRICE ON APPLICATION

**Location**: United States

Our experienced yacht broker, Andrey Shestakov, will help you choose and buy a yacht that best suits your needs Sabre 42 Salon Express — SABRE YACHTS from our catalogue. Presently, at Shestakov Yacht Sales Inc., we have a wide variety of yachts available on our sale's list. We also work in close contact with all the big yacht manufacturers from all over the world.

If you would like to buy a yacht **Sabre 42 Salon Express** — **SABRE YACHTS** or would like help answering any questions concerning purchasing, selling or chartering a yacht, please call **+1(954)274-4435** 

# **TABLE OF CONTENTS**

TABLE OF CONTENTS	2
SPECIFICATIONS	4
Overview	4
Basic Information	4
Dimensions	4
Speed, Capacities and Weight	4
Accommodations	4
Hull and Deck Information	5
Engine Information	5
DETAILED INFORMATION	6
Hull	6
Deck	6
Mechanical	6
Electrical	6
Plumbing	7
Salon/Helm Deck	7
Mid-Level Galley	7
Cabins	8
Factory Options	8
Additional Equipment	9
Exclusions	9
Disclaimer	9
PHOTOS	10
CONTACTS	13
Contact details	13
Telephones	13
Office hours	13
Address	13

## **SPECIFICATIONS**

#### **Overview**

The Sabre 42 Salon Express is built to have less noise, better fuel efficiency and increased maneuverability.

The vessel is built with a modern planning V-Hull and a foam/plywood stringer system. It also comes equipped with many popular standard items such as a swim platform with under-mounted ladder, low profile opening hatches with shades and screens, L-shaped cockpit seating hinged for pod access as well as Stidd helm chairs in the salon/helm deck and countless others.

This vessel is also equipped with several factory options including a fiberglass cabinet in the starboard side of the cockpit which includes an electric grille and icemaker, a dinette in the second cabin that converts to a double berth and many more.

#### **Basic Information**

Category: Cruiser Model Year: 2017

Year Built: 2017 Country: United States

## **Dimensions**

**LOA**: 42' 0" (12.80m) **Beam**: 14' 0" (4.27m)

## Speed, Capacities and Weight

**Displacement**: 26000 Pounds Water Capacity: 140 Gallons

Fuel Capacity: 380 Gallons

## **Accommodations**

**Total Cabins**: 2

## **Hull and Deck Information**

**Hull Material**: Fiberglass

## **Engine Information**

**Engines**: 2 **Manufacturer**: Cummins

Model: QSB 6.7 Engine Type: Inboard

Fuel Type: Diesel

## **DETAILED INFORMATION**

#### Hull

- Modern Planning V-Hull
- VIP Resin Infused Laminate
- SAN Corecell Foam Coring
- Knitted Bi-Axial Structural Reinforcements
- Foam/Plywood Stringer System
- Swim Platform with Under-Mounted Ladder
- PVC Rub Rail with Stainless Steel Cap
- LP Painted Boot Strip
- Gold Cove Stripe

#### Deck

- VIP Resin Infused Laminate
- Molded in Anti-Skid Surfaces
- Anodized Aluminum Framed Windows
- Large Diameter Stainless Steel Perimeter Rails
- Herreshoff Bow, Stern and Spring Cleats
- Hawse Pipes Aft for Mooring Lines
- Low Profile Opening Hatches with Shades and Screens
- Low Profile Pilot Hatches in Hard Top
- Stainless Steel Anchor Roller
- L-Shaped Cockpit Seating Hinged for Pod Access

#### Mechanical

- Cummins QSB Engines @425HP with Zeus Pod Drives
- Cummins Zeus Controls and Smartcraft Display
- Joy Stick for Low Speed Maneuvers
- Triple Windshield Wipers with Washers
- 9Kw Gen Set in Sound Shield
- Reverse Cycle Heat and Air Conditioning
- Zeus Auto Trim Tab System
- Anchor Windlass with Rope/Chain Gipsy

#### **Electrical**

50 Amp 50 Foot Shore Power Cord with Cord Reel

SO MILE SO LOSE SHOLE LOTTER COLO THEIR COLO INC.

- Galvanic Isolator
- Illuminated Circuit Breaker Panel Opposite Galley
- 120V Outlets Throughout Interior and in Engine Room
- Galley and Head Receptacles are GFI Protected
- (2) Dedicated AGM 31 Engine Start Batteries
- (2) AGM Group 4D House Batteries
- LED Overhead and Reading Lights
- 50 Amp 3-Bank Battery Charger
- Tinned Wire Used Throughout

## **Plumbing**

- Single Polyethylene 140 US Gallon Water Tank
- 11 US Gallon Stainless Steel Hot Water Tank
- Stainless Sink in Galley
- Fresh Water Flush MSD w/Holding Tank and Macerator
- Shower Stall in Head with Curved Acrylic Enclosure
- Solid Surface Material on Galley and Head Countertops
- Marelon Sea Valves on All Below Waterline Fittings
- (3) Bilge Pumps with High Water Alarms

## Salon/Helm Deck

- (2) Stidd 500N Series Helm Seats
- Stazo Wooden Steering Wheel
- Ultraleather Wrap on Helm/Navigation Pod
- L-Settee to Port with Inlaid, Folding Salon Table
- Two Person Settee to Starboard with Storage Under
- LED Television on Electric Lift
- Stainless Steel Aft Bulkhead with Bi-Fold Door
- Drop Down Windows Port and Starboard
- Elegant Inlaid Main Salon Table

## Mid-Level Galley

- Solid Surface Countertop
- Stainless Steel Sink and Faucet
- Convection Microwave Oven
- Ceramic Two Burner Coop Top
- Two Drawer Stainless Steel Fridge AC/DC
- Separate Freezer Compartment

- Slide Out Spice Locker
- Storage in Galley Lockers and Below Galley Sole
- Opening Stainless Steel Portlight Over Galley

#### **Cabins**

- Master Stateroom Forward with Queen Size Island Berth
- LED Televisions in Both Cabins
- Storage Below Berth and In Shelf Lockers
- Dovetailed Drawers Throughout
- Hanging Lockers with Cedar Lining
- Overhead Hatches and Opening Portlights
- Guest Cabin to Starboard with Pocket Door Enclosure
- Optional Dinette Layout Converts to Double Berth
- Reverse Cycle Heat and Air Conditioning
- Private Access to Head Compartment from Master Cabin

## **Factory Options**

- Hull Color Flag Blue
- Deck Color Sabre White with Beige Anti-Skid
- Interior Wood Cherry
- FRP Molded Mast, Separate Radar Platform & Satellite Pad(s) for Sedan Hardtop
- Fiberglass Cabinet in Starboard Side of Cockpit Includes Electric Grille with Hinged Top and Icemaker
- Kahlenberg Triple Chrome Horns
- Hot/Cold Transom Shower
- Cockpit Cushions TBD
- Fusion Marine Stereo iPod Dock with (4) Speakers and Remote Control Standard
- Inverter/Charger 2800 Watt True Sine Wave with Remote Control
- Searchlight Mounted on Optional Hardtop Mast (Single Beam Light)
- Kahlenberg Horn Controller M-485A
- Optional Dinette in Second Cabin Converts to Double Berth
- Stidd Chairs, Main Salon Promessa Tusk
- Accord Shades on All Opening Ports
- Ultraleather Upholstery Main Salon
- Reverso Oil Change System
- Fresh Water Wash Down Forward
- Shore Water Inlet
- Upgrade Dash to Fit 15" Screens

## **Additional Equipment**

- Décor Miscellaneous
- Safety Kit (6) Type II Life Jackets; (1) Type IV Throw Cushion; (6) Docklines 2 5/8" x 30' and 4 5/8" x 25'; (2) TaylorMade 10 x 26 Fenders w/Lines; (1) Orion 544 Flare Kit; (1) First Aid Kit


#### **Exclusions**


Owner's personal belongings.

#### **Disclaimer**

The Company offers the details of this vessel or yacht in good faith but cannot guarantee or warrant the accuracy of this information nor warrant the condition of the vessel. A buyer should instruct his representatives, agents, or his surveyors, to investigate such details as the buyer desires validated. This vessel or yacht is offered subject to prior sale, price change, or withdrawal without notice.

# **PHOTOS**







## **CONTACTS**

Andrey Shestakov, leading yacht broker of the sales department of Shestakov Yacht Sales Inc. Shestakov Yacht Sales Inc., the official representative of the Miami/Fort Lauderdale FL headquarters.

#### **Contact details**

Email:

Web: shestakovyachtsales.com/en/

andrey@shestakovyachtsales.com

## **Telephones**

USA: +1(954)274-4435

#### Office hours

Monday - Saturday: **9:00 - 21:00** EDT Sunday: **closed** 

#### **Address**



Harbour Towne Marina, 850 NE 3rd St, STE 213, Dania, FL 33004