

IZUMI — PALMER JOHNSON



Builder: PALMER JOHNSON LOA: 119' 10" (36.50m)

Year Built: 2008 **Beam**: 24' 5" (7.44m)

Model: Motor Yacht Max Draft: 6' 6" (1.98m)

Price: PRICE ON APPLICATION Cruise Speed: 24 Kts. (28 MPH)

Location: France **Max Speed**: 29 Kts. (33 MPH)

Our experienced yacht broker, Andrey Shestakov, will help you choose and buy a yacht that best suits your needs IZUMI — PALMER JOHNSON from our catalogue. Presently, at Shestakov Yacht Sales Inc., we have a wide variety of yachts available on our sale's list. We also work in close contact with all the big yacht manufacturers from all over the world.

If you would like to buy a yacht **IZUMI — PALMER JOHNSON** or would like help answering any questions concerning purchasing, selling or chartering a yacht, please call **+1(954)274-4435**

TABLE OF CONTENTS

TABLE OF CONTENTS	2
SPECIFICATIONS	3
Basic Information	3
Dimensions	3
Speed, Capacities and Weight	3
Accommodations	3
Hull and Deck Information	3
Engine Information	4
DETAILED INFORMATION	5
DETAILED SPECIFICATIONS	5
Exclusions	13
Disclaimer	13
PHOTOS	14
CONTACTS	17
Contact details	17
Telephones	17
Office hours	17
Address	17

SPECIFICATIONS

Basic Information

Category: Motor Yacht Model Year: 2008

Year Built: 2008 Country: France

Dimensions

LOA: 119' 10" (36.50m) **Beam**: 24' 5" (7.44m)

Max Draft: 6' 6" (1.98m)

Speed, Capacities and Weight

Cruise Speed: 24 Kts. (28 MPH) Max Speed: 29 Kts. (33 MPH)

Displacement: 319.6702799 Pounds **Water Capacity**: 944.679257952

Gallons

Fuel Capacity: 7680.009895744

Gallons

Accommodations

Total Cabins: 3 Sleeps: 7

Crew Cabin: 3 Crew Sleeps: 5

Hull and Deck Information

Hull Material: Aluminum **Hull Designer**: Palmer Johnson

Exterior Designer: Palmer Johnson **Interior Designer**: Palmer Johnson

Engine Information

Engines: 2 Manufacturer: DDC/MTU

Model: 12V4000 M90 **Fuel Type**: Diesel

DETAILED INFORMATION

DETAILED SPECIFICATIONS

MAIN CHARACTERISTICS

TYPE Semi Displacement Motor Yacht

HULL PJ250-6

BUILDER Palmer Johnson

NAVAL ARCHITECT Palmer Johnson

EXTERIOR DESIGN Palmer Johnson

INTERIOR DESIGN Nuvolari & Lenard

YEAR 2008

CLASSIFICATION Lloyds Register 100A1 SSC Yacht Mono G6 MCH;

MCA, Marine and Coastguard Administration, per

Caymen Islands Registry. MCA short range.

CONTRUCTION Aluminium hull; composite 'S'structure

FLAG London

ENGINES 2 x 2,750 Hp MTU 12V4000 M90

DISPLACEMENT 145 tons

DIMENSIONS

LOA 36.50m / 119'8"

DRAFT 7.44m / 24'

SPEED & RANGE UNDER POWER

MAXIMUM SPEED 29 knots
CRUISING SPEED 24 knots

FUEL CONSUMPTION 800 litres approx @ 24 knots / 211 US gallons

RANGE 900 nm approx

CAPACITIES

ACCOMMODATION 7 x Guests in 3 Cabins + 1 Convertible Single berth

CREW 5 x Crew members in 3 cabins (incl. Captain)

FUEL 29,072 litres / 7,681 US gallons

FRESH WATER 3,576 litres / 945 US gallons

ACCOMMODATION

GENERAL OWNER & GUEST INTERIOR

· The interior features a selected veneer with accents of a contrasting wood

(Lacewood/Ebony/Wenge)

- · Overheads are finished in distinctive, textured upholstery
- · Flooring includes Wenge wood, carpet, and other high quality treatment
- · Showers enclosure walls include marble accents
- · Faucets and bathroom accessories are from the innovative Dornbracht MEM series
- · Hardware is high quality, Fusital and similar
- · Lighting is controlled by conveniently located switches
- · Light fixtures are Cantalupi or similar, and include rope light, recessed down lights, art lights, accent lights, and reading lights.
- · Decorative table lamps and wall sconces in special interest locations
- · Window treatments are Roman shades of fine fabric

The Master Cabin is located forward and 2 VIP cabins are located aft. A day room can also be converted to an additional berth. The layout is versatile.

MASTER STATEROOM

- Located Forward
- · Walk around bed with storage below
- King-size coil spring mattress
- · Upholstered headboard of fine Rubelli fabric or leather
- · Nightstands have Bronzed Glass, premium marble or mirror
- · Desk / vanity has flip-up mirror
- · Entertainment cabinet features a flat screen TV and media storage
- · High-gloss cross-grained wood accents on bunk, desk, and cabinet tops
- · Built-in sofa with cushions and throw pillows upholstered in fine fabrics
- · Walk-in dressing room

Owner's En Suite Head (His & Hers)

- · Vanity countertops are premium marble, and feature showpiece sinks of glass or marble
- · Soles are premium marble, accentuated with marble inlays
- · The large-sized shower enclosure walls compliment the vanities, with marble accents
- · and seats
- · Shower doors are frameless with clear glass
- · Accessories include mirror, towel bars, robe hooks, soap dishes, toilet paper holder
- · 2 x Upper vanity cabinets
- · Bidet with Zuchetti fixture

GUEST STATEROOMS

- · 2 x VIP cabins
- · 1 x Convertible cabin which acts as a day room (1 x Single Bed)

- · Built-in berths with drawers, and additional storage below
- · Mattresses are coil spring type
- · Nightstands have wood cabinet top inset with marble, glass, or mirror
- · Fine leather or Rubelli fabric upholstered headboards
- · Entertainment cabinet
- · Cedar lined hanging lockers
- · Shelving, storages per plans
- · Distinctive upholstered panel overhead

EN SUITES

- · Vanity countertops are premium marble or glass, and feature glass or marble sink
- · Showers have marble accents and frameless glass shower doors
- · Bath accessories include mirror, towel bars, robe hooks, soap dishes, toilet paper holder
- · Upper vanity cabinets

PILOTHOUSE

- · Helm with hooded dash for instrumentation, controls and electronics
- \cdot 2 x Stidd Deluxe Admiral helm chairs with polished stainless steel bases, and upholstered with two colours of leather in racing style
- · Steering wheel is custom fabricated of stainless steel and aluminium, with wood or leather trim
- · Raised settee with cushions upholstered in two colours of leather of to match the pilot chairs
- · Privacy doors and electro-sensitive privacy glass partition between the pilothouse and saloon
- Navigation station
- · Powered pantograph doors to the side decks

The access to the Sundeck is made through the hydraulic stairs.

MECHANICAL EQUIPMENT

ENGINES 2 x MTU 12V4000 DDEC M90 marine diesels,

2,750 bhp @ 2,100 rpm

MTU/DDEC engine controls and monitoring

Diesel fuel fill and transfer manifold

FLOW METER Fuel flowmeter and totalizer

ENGINE HOURS 2,000 hours (Jan 2016)

STEERING Steering, electro-hydraulic with dual engine driven

pumps. Fly by wire at helm and docking/wing stations

Emergency steering system

PROPELLER Propellers NiBrAl, 5 blade, fixed pitch

Shaft type driveline w/seals, bearings

STABILISERS TRAC Stabilizer system, dual fin type

BOWTHRUSTER Bow thruster, tunnel type, proportional control

Bow thruster grill/guard with sacrificial zinc

GENERATOR 2 x Kilo Pack 62 KW generators with instrument panels

GENERATOR HOURS 4,000 hours (Jan 2016)

ELECTRICITY 50Hz system with three phase and single phase

voltages

SHORE POWER Shore power converter, 60 KVA

1 x Glendenning CM-8 cable reel, with 75 ft of 100 amp

shore power cable

ALTERNATORS 2 x Main engine driven alternators

2 x Generator driven alternators

BATTERIES Batteries are maintenance free type

MAIN ENGINE

GENERATORS 2 x 24V starting battery banks

SERVICE 1 x 24V service battery bank

CHARGERS Mastervolt constant voltage battery chargers

EMERGNECY 1 x 24V emergency battery bank in foredeck locker

1 x 24V emergency communications battery bank in

Foredeck Locker

ELECTRICAL SYSTEM Main switchboard, Power Management System,

seamless transfer, circuit breakers, metering, ground

fault indication

Electrical distribution panels, GFCI protection at outlets

Coded wiring system

Vimar wall switches for guest, crew areas

HYDRAULICS Integrated hydraulic system

AIR COONDITIONING Reverse Cycle air conditioning system, 16 tons

(192,000 BTU), digital room controls

WATE MAKER 1 x Watermaker, with ultraviolet sterilizer

WATER SYSTEM 1 x G & R GRUPPO 2 JET 518 fresh water pressure set

2 x 30 gallons water heaters, electric elements Ring type hot water system w/circulation pump

Seawater piping of copper nickel [CuNi]

1 x Dockside fresh water connection with pressure

reducing valve

Sea chests with sea strainers on engine and generator

seawater supplies

FILTERS Water filter, with sediment, taste/odour cartridges

TOILET SYSTEM TECMA

SEWAGE SYSTEM Hamann Marine Sanitation Device

FUEL SEPARATOR Alfa-Laval oil/water separator

Separ fuel filters w/ gauge, water sensor, priming pump

FUEL TRANSFER PUMP Oberdorfer 1100

AIR COMPRESSOR Ships air compressor, reservoir

Compressed air fitting in the engine room, garages,

foredeck and boat deck

Delta 'T' engine room ventilation system

Fresh make-up air system

LIGHTING SYSTEM Emergency lighting system

Exterior lighting system

BILGE Bilge and fire system manifold

PUMPS 1 x Bilge pump, One fire pump, self priming

Lube oil pumps, one new, one used

TANKS Integral tanks – fuel, potable water, holding, new lube

oil, used lube oil

New lube oil tank, waste lube oil tank

EXHAUST SYSTEM Main engine exhaust system

Generator exhaust system

GEARSET Remote mounted gear sets, with trailing pumps and

trolling valves

NAVIGATION EQUIPMENT

MAGNETIC COMPASS 1 x 4.5" magnetic compass

AUTOMATIC PILOT 1 x Autopilot w/gyro **RADAR** 1 x Furuno Radar

SONAR 1 x Furuno Sonar

CHARTS 1 x Chart plotter System

WIND INSTRUMENTS 1 x Instrument package

SEARCHLIGHTS Navigation lights w/ control panel, 24V, includes

N.U.C. lights, Aqua Signal Fixtures

DISPLAYS Features a helm console w/ flat screen displays,

operator selected Daylight monitors

CAMERAS 4 x CCTV cameras, monitoring

WINDSHIELD Windshield mullions wrapped with technical upholstery

Windshield wipers with fresh water sprayer, windshield

defrosters

COMMUNICATION

EQUIPMENT

SATCOM Satellite communication and WiFi capability

Satellite television

VHF 1 x VHF receiver

GMDSS 2 x Icom portable GMDSS radios **UHF** 5 x Kenwood handheld UHF radio

OTHER 1 x EPIRB

1 x SART

DECK EQUIPMENT

FOREDECK

- · 2 x Maxwell VWC 6000 vertical windlasses, hydraulic, with capstan,
- · band brake, tethered pendant controller
- · 2 x Maxwell chain stoppers
- · 2 x Ray, polished stainless steel anchors, stem mounted
- · Anchor chain, chain wash
- · 4 x Deck mounted bollards
- · 2 x Stainless steel fairleads
- · Freeing ports
- · Forward tender garage with hydraulic operated cover, 1,000 kg capacity davit
- · Ships bell
- · Watertight hatch to chain locker
- · Port / Starboard weather tight storage lockers
- · Jack staff and socket
- · Life rail, welded 316L stainless steel

AFT MAIN DECK

- Teak decking and stair treads
- · Seating arrangement with sofas, upholstered cushions, and table
- · Sun pad with cushion
- · Ladder to fly bridge concealed in overhead, automatically deploys and retracts for privacy on sundeck
- · Passerelle, 5.5m
- · Custom covering door for passerelle

- · Tender garage, hydraulically powered
- · Tender davit, 500 kg capacity, installed inside garage
- · Custom swim platform with self deploying swim ladder, port and starboard stowage lockers
- · Capstans Maxwell 4000, deck mounted mooring bollards port and starboard
- · 2 x Stainless steel corner chocks
- · Polished 316L stainless-steel liferails
- · Lazarette access hatch, engine room escape hatch
- · Service connections for fuel, water
- · Shore power cable reel
- · Polished Stainless Steel nameplate with backlighting
- · 2 x Eight-man life raft in white canister, hydrostatic release
- · Flag staff

FLYBRIDGE

- Teak decking
- \cdot T3 x built-in seating arrangements, sunpad and coffee table
- · Cabinets with icemaker and refrigerator
- · Arch with electronics equipment
- · Navigation mast on the housetop with radar, searchlight, and air horn
- · 1 x Six-man life raft in white canister, hydrostatic release

OTHER

- · 12 x Fenders,
- · Fender hooks
- · 6 x Mooring lines
- · 2 x Boat hooks

ENTERTAINMENT EQUIPMENT

- · 2 x Satellite receivers, distributed signal
- · Theater systems with flat screen monitors for the salon and owner's stateroom.
- · Entertainment systems with flat screen monitors for the guest and crew areas
- · Exterior decks with music source selections and marine speakers
- · Lantic System throughout the vessel
- · Bang & Olufssen Audio system

MASTER STATEROOM

- · 1 x Samsung Flatscreen TV
- · Bang & Olufssen Audio System

VIP STATEROOM

· 1 x LG Flatscreen TV in each room

GALLEY & LAUNDRY EQUIPMENT

GALLEY

COOKTOP 4 x Miele Burner induction type, stainless steel trim

CONVECTION OVEN Stainless steel trim

MICROWAVE 1 x Gaggenau Microwave oven stainless steel trim

REFRIGERATORStainless steel front panelFREEZERStainless steel front panelDISHWASHER1 x Miele stainless steel trim

TRASH COMPACTOR Black

SINK FIXTURE Grohe Europlus with sprayer

WINE COOLER Subzero
MICROWAVE Gaggenau
MISCELLANEOUS Heat lamps

Range hood: stainless steel trim

Sink disposal

Custom cabinetry, stainless steel countertop

LAUNDRY

WASHING MASHINE1 x Miele Washing Machine **DRYING MASHINE**1 x Miele Drying Machine

SAFETY & SECURITY EQUIPMENT

- · Alarm system with monitors in pilothouse, crew lounge and engine room (monitors bilge, fire and tank capacities)
- · 4 x CCTV cameras, monitoring
- Deluge fire system for the garages
- · Engine room fire system, NOVEC type
- · Fire dampers on engine room intake, exhaust vents
- · Safety Plan
- · 4 x Life rings
- · Flare kit with 6 rocket flares
- · Adult and Child life jackets
- · Portable fire extinguishers
- · Line throwing device

TENDER & WATERSPORT EQUIPEMENT

TENDER

- · 1 x 3.30m Avon 320 jet 104 Hp
- · 1 x 4.45m Castoldi Jet 110 Hp

WATER SPORT• 2 x Yamaha Stand up Jet Ski

Air service hose/Water service hose

COMMENTS

Delivered in 2008, IZUMI is the 6th PJ120 SportYacht by renowned American builder Palmer Johnson. From her stunning Crystal Silver metallic paint to her recognizable sweeping lines IZUMI is a fantastic example of the now popular PJ 120 model that started the whole PJ SportYacht Series. IZUMI's striking interior has been designed by Nuvolari Lenard and is a combination of lacewood highlighted with high-gloss ebony, wenge flooring and Crema Marfil marble accents. Classed both Lloyds and MCA this yacht is built to handle rough seas and take you where you want to go in the utmost comfort. Her aluminium hull and twin MTU engines deliver a max speed of 30 knots while her 30,000 litres fuel tank allow for a very impressive range. The super-structure conceals 2 garages for tenders and Jet Ski's as well as a hidden sundeck on top with a hydraulic fold away stairway for complete privacy. Having just come out of a 10 weeks shipyard period, she is in immaculate condition and waiting for her next owner.


Exclusions


Owner's personal belongings.


Disclaimer

The Company offers the details of this vessel or yacht in good faith but cannot guarantee or warrant the accuracy of this information nor warrant the condition of the vessel. A buyer should instruct his representatives, agents, or his surveyors, to investigate such details as the buyer desires validated. This vessel or yacht is offered subject to prior sale, price change, or withdrawal without notice.

PHOTOS







CONTACTS

Andrey Shestakov, leading yacht broker of the sales department of Shestakov Yacht Sales Inc. Shestakov Yacht Sales Inc., the official representative of the Miami/Fort Lauderdale FL headquarters.

Contact details

Email:

Web: shestakovyachtsales.com/en/

andrey@shestakovyachtsales.com

Telephones

USA: +1(954)274-4435

Office hours

Monday - Saturday: 9:00 - 21:00 EDT Sunday: closed

Address



Harbour Towne Marina, 850 NE 3rd St, STE 213, Dania, FL 33004