

# **COOL ENOUGH** — SEA RAY



**Builder**: <u>SEA RAY</u> **LOA**: 51' 0" (15.54m)

**Year Built**: 2014 **Beam**: 14' 8" (4.47m)

Model: Cruiser Max Draft: 3' 11" (1.19m)

**Price**: PRICE ON APPLICATION

**Location**: United States

Our experienced yacht broker, Andrey Shestakov, will help you choose and buy a yacht that best suits your needs **Cool Enough** — **SEA RAY** from **our catalogue**. Presently, at **Shestakov Yacht Sales Inc.**, we have a wide variety of yachts available on **our sale's list**. We also work in close contact with all the big **yacht manufacturers** from all over the world.

If you would like to buy a yacht **Cool Enough** — **SEA RAY** or would like help answering any questions concerning purchasing, selling or chartering a yacht, please call **+1(954)274-4435** 

# **TABLE OF CONTENTS**

TABLE OF CONTENTS	2
SPECIFICATIONS	4
Overview	4
Basic Information	4
Dimensions	4
Speed, Capacities and Weight	4
Accommodations	5
Hull and Deck Information	5
Engine Information	5
DETAILED INFORMATION	6
Options	6
Hull and Deck Features	7
Cockpit and Sunroom Features	8
Cabin Features	8
Salon	9
Galley	9
Forward Stateroom	10
Forward Stateroom Head/Shower	10
Mid Master Stateroom	10
Technical Systems	11
Electrical System	12
Electronics	12
Engine Room	12
Exclusions	13
Disclaimer	13
PHOTOS	15
CONTACTS	18
Contact details	18

Telephones	18
Office hours	18
Address	18

## **SPECIFICATIONS**

#### **Overview**

Cool Enough is equipped with twin Cummins 550 CSC diesels with Zeus Pod Drives and Joystick.

Dual Raymarine GPS plotters, radar, and VHF along with the integrated Joystick keypad with Autopilot and "Skyhook" function, make this boat a joy to operate as you have complete control of her while docking or maneuvering in tight marina basins.

The Skyview atrium to lower salon sun room and galley really open up the lower staterooms areas to natural light and spaciousness.

The offset entrances to the forward VIP Stateroom and Mid-ship Master give plenty of privacy when overnighting with guests, which this boat is well-equipped to do.

### **Basic Information**

Category: Cruiser Model Year: 2014

Year Built: 2014 Country: United States

## **Dimensions**

**LOA**: 51' 0" (15.54m) **Beam**: 14' 8" (4.47m)

**Max Draft**: 3' 11" (1.19m)

## Speed, Capacities and Weight

**Displacement**: 41423 Pounds Water Capacity: 110 Gallons

Holding Tank: 60 Gallons Fuel Capacity: 400 Gallons

Cool Enough — SEA RAY Page **5** of **18** 

### **Accommodations**

**Total Cabins**: 2 **Total Berths**: 2

Sleeps: 4 Total Heads: 2

## **Hull and Deck Information**

**Hull Material**: Fiberglass

## **Engine Information**

Engines: 2 Manufacturer: Cummins

Model: Zeus 550 Engine Type: Inboard

Fuel Type: Diesel

## **DETAILED INFORMATION**

## **Options**

- CUMMINS ZEUS 550 CUM QSC
- CUMMINS ZEUS 550 CUM QSC
- Black Hull Gelcoat
- Colored Hull
- Black Canvas
- PKG. Taupe /Choc/ Tangerine
- INT. PKG B Walnut Matte
- INT. PKG B Light Carpet
- PKG B Wood Flooring Sunroom
- PKG B Wood Flooring Salon & Galley
- SS Finish For Sunroom Entry Way Door
- Salon Ottoman
- Cabin Entertainment System Upgrade
- DSS Satellite TV System
- TV w/DVD & Gaming Port Fwd Stateroom
- TV w/ DVD Sunroom
- Tablet Tunes 2 room
- Sunroof Shades Sunroom (Manual)
- Vacuum System, Central
- Washer/Dryer Combo
- Macerator w/Seacock Interlock System
- Transformer Shore PWR ISO Boost
- Sundae Forward Deck w/backrest
- Windshield, Opening side windows
- Manual Hardtop Vent
- Cockpit Electric Retractable Sunshade
- Dash Canvas Cover
- Mesh Windshield Shade
- Spotlight with Dual Halogen Bulbs (ACR)
- Grill, Built In Cockpit
- Table, Teak High Gloss Cockpit
- Teak Flooring Cockpit w/Entry Steps
- Hydraulic Marine Lift Swim Platform System
- Lighting, underwater Transom
- Raymarine E125W Chart Plotter/ GPS/Radar
- Raymarine E125W Chart Plotter/ GPS AUX Disp
- Stainless Steel Anchor

#### **Hull and Deck Features**

- NEW Bottom Paint
- Bow Rail, 316 Stainless Steel w/Welded Stanchions,
- Intermediate Rails & Life Lines
- Cleats, Custom Sea Ray® Thru- Bolted Stainless Steel (8) Deck Fill Plates,
  Stainless Steel
- Deck Rails, 316 Stainless Steel
- Gel Coat:
- Hull Arctic White
- Deck Two Tone, Arctic / Antique White
- Graphics, Striping
- Handrails, 316 Stainless Steel
- Hatch, Deck Vent Translucent w/Locks & Sky Screen Cover
- (Trapezoid)
- Hull Windows, Fixed, Smoked Acrylic
- Lights, Navigation
- Portlights, (6)
- Rub Rail, PVC w/Stainless-Steel Insert
- Storage, Transom Wall (For Fenders & Gear)
- Stringer System, Fiberglass
- Swim Platform, Bolt-On w/Concealed Stainless-Steel Four-
- Step Swim Ladder w/Integral Grab Handle
- Thru-Hull Fittings, Stainless Steel
- Vent System, Engine Room Integral w/Stainless-Steel
- Vents
- Windshield, Tempered/Tinted Curved Glass w/Aluminum
- Frame
- Windshield Washer System
- Windshield Wipers w/Delay & Speed Control
- canvas (sunbrella®)
- Canvas Colors Blue, Black or Taupe Canvas, Aft Curtain w/Bungee Cords Canvas, Windshield Cover
- Certifications:
- Meets Applicable USCG & ABYC Standards NMMA Certi cation
- Mooring system:

- Anchor, Galvanized
- Anchor Chute, Stainless Steel
- Anchor Rope/Chain Storage w/Gas-Assisted Hatches (2) Anchor Washdown Spigot w/Hose
- Windlass, Rope/Chain w/Foot Switches

## **Cockpit and Sunroom Features**

- Beverage Holders
- Carpet Liner, Snap-In
- Door, Transom Stainless Steel
- Handrails, 316 Stainless Steel
- Hatch, Engine Service Gas Assisted Lighting, Indirect LED
- Outlet, 120V GFI Protected
- Seating, U-Shaped Bench w/Storage Below Ship's Bell
- Steps, Boarding (Molded-In)
- Table, Cockpit Fiberglass Top

#### Sunroom features

- Beverage Holders
- Door, Sunroom Entry w/Aluminum Powder Coated Frame &
- Tempered/Tinted Glass (Sliding & Lockable)
- Hardtop, Fiberglass w/Pneumatic Retractable Sunroof &
- Overhead Lighting
- Lighting, Indirect LED
- Outlet, 12V Accessory
- Outlet, 120V GFI Protected
- Refrigerator, 120V, Stainless-Steel Drawer Style
- Seating, Pivoting Helm (2) w/Armrest, Reclining Backrests,
- Teak Footrests, Heavy-Duty Adjustable Pedestals Table, Wood
- Wet Bar w/ Sink, Faucet, Solid-Surface Countertop,
- Stainless Steel Handrail, Trash Receptacle, & Storage Cabinet

### **Cabin Features**

- Carbon Monoxide Monitors
- Carpet, 55-Ounce 100% Stainmaster® BCF Nylon w/Dupont®
- Advanced Te on Repel System
- Carpet Runners, Interior (Sunbrella)
- Curtains & Drape Trim
- Handrails, Stainless Steel

Page **8** of **18** 

Cool Enough — SEA RAY Page 9 of 18

- Lighting, 12V Indirect
- Lighting, 12V Main Overhead
- Outlet & Switch Plates Polished Nickel Finish
- Outlets, 120V GFI Protected
- Outlets, 12V Accessory
- Pillows, Accent
- Shades, Fabric Day/Night w/Drape Trim
- Wall Treatment
- interior finishes & treatments:
- Wood Cabinetry: Walnut or Rift Cut White Oak
- Window Treatment: Silver Alloy Blinds (Std), Wood Blinds or
- Roman Shades Carpet: Dark or Light

#### Salon

- Entertainment Center
- Gaming System Port
- Pod® Interface w/Docking Station
- MP3 Port w/USB
- 12V Outlet
- Stereo, 12V AM/FM, Wireless BluetoothTM, SiriusXM® Satellite Receiver w/Antenna, Ampli er, Subwoofer, Speakers (4), Digital Cockpit Remote Control & Speaker Selector Switches
- Storage Cabinet CD/DVD
- TV, 32" Flatscreen LED TV (120V) w/Remote DVD Player
- Mirror, Wall Accent
- Seating, L-Shaped Sofa w/Pull-Out Bed Starboard, w/
- Storage Below
- Steps, Entryway Alum w/ Wood Treads Storage, Gunwale Cabinets
- Storage, In-Floor

## **Galley**

- Coffeemaker, 120V
- Countertop, Solid-Surface w/Stainless-Steel Sink, Single-
- Lever Faucet & Sink Cover
- Flooring, Wood
- Handrail, Stainless Steel
- Microwave/Convection Oven w/Stainless-Steel Front 120V Power Vent, 12V
  w/Stainless-Steel Grille Refrigerator/Freezer, Upright w/Stainless-Steel Front Dual
- Voltage 120V/12V
- Storage, Drawers w/Cutlery Insert

- Storage, Upper & Lower
- Stove, Two Burner (Recessed to ush PUPS®) 120V
- Trash Receptacle

#### **Forward Stateroom**

- Bed, Full-Size Island Style w/Electrically Actuated Extension & Posturepedic Backrest; Elastic Foam Mattress & Drawer Storage Below
- Door, Privacy
- Flooring, Wood
- Hanging Lockers, Mirrored (2), Cedar Lined w/Lights &
- Shelves
- Headboard, Lattice Style Storage
- Gunwale Cabinets Storage
- Side Shelves

### Forward Stateroom Head/Shower

- Bathroom Tissue Holder Curtain, Shower
- Door, Privacy
- Flooring, Tile
- Handrails, Stainless Steel Head, VacuFlush® Portlight, Opening
- Power Vent. 12V
- Robe Hook
- Shower w/ Seat & Adjustable Shower Wand
- Storage, Medicine Cabinet Mirrored
- Towel Bar
- Towel Cabinet
- Towels Sea Ray
- Vanity w/Solid-Surface Countertop, Vessel Sink, Faucet &
- Storage Below

### **Mid Master Stateroom**

- Bed, Queen Size w/ Innerspring Mattress, Pillows, Sheets & Coordinated Spread, & Storage Below
- Door, Privacy w/Full Length Mirror Flooring, Carpet
- Hanging Locker, Cedar Lined w/Light Mirror, Wall Accent
- Nightstands, Built-In w/Countertops Hull Windows Port & Stbd
- TV, 32" Flatscreen w/ DVD Player

## **Technical Systems**

- Air conditioning/heating:
- Custom Integral Vent System
- Zone-Controlled Reverse-Cycle System (32,000 BTU) Lower
- Cabin
- Zone-Controlled Reverse-Cycle System (27,000 BTU) Upper
- Sunroom
- Control station:
- Alarms, High-Water Bilge, Cabin & Sump Battery Parallel Switch Engines Compass
- Dash, Gel Coated
- Horn, Air (Concealed) Dual Trumpet Instrument Panel
- Shift & Throttle Controls SmartCraft® DTS SmartCraft Diagnostics:
  - Instrumentation, Custom Sea Ray SmartCraft w/Low- Glare Blue Night Lighting & Chrome Bezels
  - 4-in-1 Multigauges (2) (Includes: Fuel Level, Oil Pressure, Voltmeter & Water Temperature)
  - Tachometers (2) SmartCraft VesselView Display:
  - Propulsion: Engine Hour Meters, Engine Status, Performance & Fuel, Peak Performance, Boost Pressure (Optional), Troll Control & Cruise Control
  - Vessel: Vessel Status, Tank Status, Steering Position & Generator Data
  - Environment & Navigation: GPS Interface, Depth & Water Temperature, Depth Alerts, Trip Log Information, Fuel to Waypoint Data & Navigation Data
  - Active Alarms/Details Alarm History/Details
- Steering, Power w/Tilt Wheel
- Switch Panel (Backlit)
- Switches, Illuminated Weatherproof Rockers & Electronic
- Dimmer Control Windshield Defrosters

## **Electrical System**

- Batteries, 8-D w/Boxes (2)
- Battery Charger/Converter 120V/50 Amp/12V
- Battery Switches, 2-Way Solenoid Activated (MDP & Engine
- Room)
- Cable TV System w/Inlet, TV Shore Cord, Coax Outlets, Gain
- · Control & Omni Directional Antenna
- Enclosure, Weatherproof Main Solenoid Disconnect w/
- Composite Enclosure
- Panel, DC Circuit Breaker Remote
- Panel, DC Main Breaker
- Panel, Main Distribution AC
- Shore Power, CablemasterTM (Glendinning) 240V/50 Amp
- w/75' Cord & Wireless Remote (Cablemaster N/A
- w/220V/50 Cycle Shore Power)
- Transformer, Shore Power Isolation 240V/50 Amp electronics:

### **Electronics**

- Electronics Circuit, 50 Amp/12V
- VHF Radio w/Remote Speaker, 8' Fiberglass Antenna & GPS

## **Engine Room**

- ENGINE SERVICE COMPLETED 213 HRS
- Bilge Pumps, 12V Automatic (3)
- Bilge Pumps, 12V Automatic High- Water (1 Engine Room, 1
- Cabin)
- Blowers, 12V Bilge (2)
- Exhaust, Wet w/ Dual Stage Lift Mu ers
- Fire Suppression System Automatic w/Manual Pull Gel-Coated Engine Room
- Insulation, Engine Room 2" w/Loaded Vinyl Barrier Ladder, Stainless Steel -Removable
- Lighting, 12V
- Oil Changer System Engines & Generator
- fuel system:
- Diesel Fuel System Electric w/Transfer Pump
- Fuel Filters Remote (Racor®)
- Fuel Lines, USCG Type A-1
- Fuel Tanks, Aluminum w/Manual Shuto Valves & Ultrasonic
- Sending Units

- generator:
- 11.5 kW Onan® Diesel (120/240V/60 Cycle) w/Sound Shield, Remote Start, Mu er, Freshwater Cooling, Fuel Filter w/ Crossover Fuel, Seacock & Seawater Strainer
- underwater gear:
- V-Drives:
- Bonding System w/Zinc Hull Plate
- Propellers, Nibral 4-Blade
- Propeller Shafts, 2.25" Stainless Steel (2) Aquamet 22 Rudders, Manganese Bronze
- Seacocks Engines
- Seawater Strainers Engines
- Shaft Logs, Dripless w/Extra Seal Carrier Kit
- Struts, Manganese-Bronze
  - Trim Tabs, Hydraulic Zeus Drives (Optional):
- Propellers, Stainless Steel
- Trim Tabs, Hydraulic (Integrated w/Zeus Pod Drives)
  - Common Drain System
  - Head System (VacuFlush®)
  - Holding Tank Level Indicators MDP & Heads Holding Tank w/Dockside Pump-Out
  - Sump Box w/Pump Automatic
  - water system:
  - Freshwater Washdown Spigots w/Hoses Transom, Engine Room & Anchor Locker
  - Manifold System w/Shuto Valves
  - PressureWater System w/12V Pump & Charcoal Filtration System
  - Shower, Cockpit Single-Lever Hot & Cold w/Stainless-Steel
  - Door, Braided Hose & Ergonomic Shower Wand Water Heater, 240V (11 Gallon)
  - Water Inlet, Dockside


### **Exclusions**


Owner's personal belongings.


### **Disclaimer**

The Company offers the details of this vessel or yacht in good faith but cannot guarantee or warrant the accuracy of this information nor warrant the condition of the vessel. A buyer should instruct his representatives, agents, or his surveyors, to investigate such details as the buyer desires validated. This vessel or yacht is offered subject to prior sale, price change, or withdrawal without notice.

# **PHOTOS**







## **CONTACTS**

Andrey Shestakov, leading yacht broker of the sales department of Shestakov Yacht Sales Inc. Shestakov Yacht Sales Inc., the official representative of the Miami/Fort Lauderdale FL headquarters.

### **Contact details**

Email:

Web: shestakovyachtsales.com/en/

andrey@shestakovyachtsales.com

## **Telephones**

USA: +1(954)274-4435

### Office hours

Monday - Saturday: **9:00 - 21:00** EDT Sunday: **closed** 

### **Address**



Harbour Towne Marina, 850 NE 3rd St, STE 213, Dania, FL 33004