

PERSEAVERE II — SEA RAY

Builder: <u>SEA RAY</u>	LOA : 45' 0" (13.72m)	
Year Built: 2001	Beam : 14' 8" (4.47m)	
Model: Cruiser	Max Draft: 3' 5" (1.04m)	
Price: PRICE ON APPLICATION	Cruise Speed: 18 Kts. (21 MPH)	
Location: United States	Max Speed: 23 Kts. (26 MPH)	

Our experienced yacht broker, Andrey Shestakov, will help you choose and buy a yacht that best suits your needs **Perseavere II — SEA RAY** from **our catalogue**. Presently, at **Shestakov Yacht Sales Inc.**, we have a wide variety of yachts available on **our sale's list**. We also work in close contact with all the big **yacht manufacturers** from all over the world.

If you would like to buy a yacht **Perseavere II** — **SEA RAY** or would like help answering any questions concerning purchasing, selling or chartering a yacht, please call **+1(954)274-4435**

TABLE OF CONTENTS

TABLE OF CONTENTS	2
SPECIFICATIONS	4
Overview	4
Basic Information	4
Dimensions	4
Speed, Capacities and Weight	4
Accommodations	4
Hull and Deck Information	5
Engine Information	5
DETAILED INFORMATION	6
Noteworthy	6
Notable Upgrades	6
Bridge Electronics	6
Manufacturer Description	6
Key Features	7
Aft Stateroom (3RD ROOM)	7
Guest Stateroom (2ND ROOM)	7
Master stateroom and Head	7
Guest Head	8
Master Head/Shower	8
Galley Systems	8
Salon and Dinette	8
Engine Compartment	9
Generator	9
Waste System	9
Water System	9
Windlass	10
Cockpit Features	10

Bridge Features	10
Exclusions	11
Disclaimer	11
PHOTOS	12
CONTACTS	25
Contact details	25
Telephones	25
Office hours	25
Address	25

SPECIFICATIONS

Overview

This Extremely Clean user friendly boat went through Full Service on Engines 6-2016 and all New Electronics 2015. What a fantastic floor plan that can sleep 7. A Great bridge layout with awesome entertaining abilities. Isenglass looks like it was just added yesterday. Owner moved out of State, otherwise Loves this boat and would be keeping it. Boat is kept on St. Johns River in Brackish water and under a Covered Slip.

Basic Information

Category: Cruiser	Sub Category: Sedan Cruiser	
Model Year: 2001	Year Built: 2001	
Country: United States	Vessel Top: Arch	

Dimensions

LOA: 45' 0" (13.72m)

Beam: 14' 8" (4.47m)

Max Draft: 3' 5" (1.04m)

Speed, Capacities and Weight

Cruise Speed: 18 Kts. (21 MPH)	Max Speed: 23 Kts. (26 MPH)
Water Capacity: 100 Gallons	Holding Tank: 60 Gallons

Fuel Capacity: 400 Gallons

Accommodations

Total Cabins: 3

Sleeps: 7

Total Heads: 2

Hull and Deck Information

Hull Material: Fiberglass

Hull Color: White

Hull Designer: Sea Ray

Engine Information

Manufacturer: Cummins

Engine Type: Inboard

Fuel Type: Diesel

Model: 6 CTA 8.3 M-3

DETAILED INFORMATION

Noteworthy

Cummins Full Service performed 6-16

New Forward Stateroom A/C installed 1-16

Replaced both freshwater pumps 1-16

Replaced Underwater LED lights

New Main Batteries (2) installed 6-16

Both Vacuflush heads rebuilt 2016

New shower sump pump installed 2016

New flat screen tv's installed in salon and Master statreoom

Notable Upgrades

- Boat has underwater lighting
- Boat has Bow and Stern Thrusters

Bridge Electronics

- Raymarine E127 with US Coastal Chart
- Raymarine E 95 Hybrdtouch Plotter
- Raymarine Radar RD 418 HD with 4KE 18" Digital Radome
- Raymarine Autopilot witrh wireless remote EV-200
- Raymarine Raystar 130 GPS Receiver with Seatalk
- VHF Digital Antanna
- Raymarine Transducer B60
- VHF Icom M-424
- Smart Controler wireless
- Raymarine I-70 Multifunction
- All above items were installed March 2015
- Bow and Stern Thrusters

Manufacturer Description

The Sea Ray 450 Express Bridge provides ample seating and sleeping accommodations. With three staterooms and two full heads, space abounds in this superbly designed 45-foot sport yacht. Standard power includes twin Cummins engines. There are also three entertainment centers that ensure a comfortable passage for everyone on board.

Key Features

- Cockpit Molded Fiberglass Access Steps.
- Foam-Filled Fiberglass Stringer System.
- Molded Fiberglass U-Shaped Sofa/Dinette.
- Walk-Thru Bridge with Door and Molded Fiberglass Steps to Foredeck.

Aft Stateroom (3RD ROOM)

- Bed, Full Size
- Storage Cabinet Upper
- Storage Lower
- This stateroom will also house a washer and dryer as it already has the hookups.

Guest Stateroom (2ND ROOM)

- Full Size Bed with innerspring Mattress
- Storage Below with gas assisted Hatch
- Privacy Door
- Hanging Locker: Cedar lined with light and mirrored door
- Skylight Circular
- Storage cabinet and drawers
- TV

Master stateroom and Head

- Bed Full Size with innerspring Mattress
- Privacy Door
- Hanging Locker with shelves with light and mirrored door port
- Hanging Locker with shelves with light and mirrored door starboard
- Mirrored Rope Locker Bulkhead
- Storage, Gunwale Cabinets
- Storage with side shelves
- TV

Guest Head

- Clothes Hook
- Privacy Door with access from the salon
- Handrails Elliptical Stainless Steel
- Vacuflush Head
- Power Vent 12V
- Shower with seat adjustable shower wand and circular acrylic door
- Storage: Medicine Cabinet with mirror
- Vanity with Corian Countertop, Sink, Grohe Faucet and storage below

Master Head/Shower

- Clothes Hook
- Privacy door with access from forward stateroom
- Handrails: Elliptical Stainless Steel
- Vacuflush Head
- Power Vent 12V
- Shower with Seat Adjustable shower wand and circular acrylic door
- Storage Cabinet Uppewr
- Storage Medicine Cabinet with mirrow
- Vanity with Corian Countertop, Sink and storage below

Galley Systems

- Breakfast Bar with swivel bar stools
- Countertop: Molded Fiberglass with granite-colored Gel-Coat, Sink, Faucet, and corian sink Cover
- Lighting: Dual Voltage 120V and 12V
- Storage Cabinet for Dishes
- Storage drawers with Cutlery inserts
- Storage upper and lower with designated plate, glass and bottle storage
- Stove 240V Flush mounted with three burners and stainless steel safety rail.
- Trash Receptacle
- Fridge and Freezer
- Microwave

Salon and Dinette

- Desk with swivel bar stool
- Entertainment System

- Stereo, TV
- Filler Cushions
- Seating that is U-Shaped sofa that converts to bed
- Storage cabinets
- Dinette folding leaf with corian surface and dedicated storage

Engine Compartment

- Bilge pumps (2) 12V
- Bilge Pumps (1) bilge and (1) Cabin 12V automatic high water
- Blowers 12V Bilge (2)
- Engine drip sumps
- Exhaust Underwater Patented
- Fire Suppression System Automatic
- Freshwater Cooling
- Gel Coated Engine Room Gray
- Insulation 2" loaded vinyl barrier
- Ladder: Stainless Steel removable
- Lighting 12V
- Oil changer system, Engines, Transmissions and Generator
- Synchronizer: engines

Generator

- 8.0 kw Westerbeke Diesel
- Remote start with muffler, freshwater cooling, fuel filter, seacosk and seawater strainer 240V

Waste System

- Central drain system
- Head system Vacuflush
- Holding Tank Level indicator MDP and Heads
- Holding Tank with dockside pump out (60) gallons
- Sump Box with pump automatic

Water System

- Freshwater washdown hose spigot in engine room
- Freshwater washdown spigot on transom

- Pressure water system with dual 12V pumps
- Shower in Cockpit hot and cold
- Water Heater 8.5 gallons
- Water inlet Dockside
- Water Tank 120 gallons

Windlass

- Anchor chute stainless steel
- Anchor rope and chain storage with hatch
- Anchor washdown with spigot and hose
- Galvanized anchor
- Windlass rope and chain with foot switches

Cockpit Features

- Door cabin entry with sliding and lockable screen
- Two transom doors for easy entry one port and one starboard
- Self bailing floor liner made of fiberglass
- Engine room access with gas assisted hatch
- Indirect Lighting
- Rod holders
- Fold out aft bench
- Great Molded steps for Deck access
- Storage
- Molded fiberglass stairs to bridge access

Bridge Features

- Beverage Holders
- Control station with windscreen located in center of bridge
- Handrails
- indirect lighting
- 120V Outlets
- 12V Outlets
- Aft Bench Seating
- Forward/aft Bench with storage below
- Seating Helm-Custom Euro-Style with flip up thigh rise bolsters, armrest and heavy duty pedestal with slide and swivel
- Sport spoiler: Molded fiberglass (Seamless) with overhead lighting
- Steps: Molded bridge access and storage below

- Stereo System
- Table
- Walk Thru Bridge access with hinged door
- Wet Bar with sink, faucet, trash receptacle and storage cabinet.


Exclusions


Owner's personal belongings.


Disclaimer

The Company offers the details of this vessel or yacht in good faith but cannot guarantee or warrant the accuracy of this information nor warrant the condition of the vessel. A buyer should instruct his representatives, agents, or his surveyors, to investigate such details as the buyer desires validated. This vessel or yacht is offered subject to prior sale, price change, or withdrawal without notice.


PHOTOS































Page **25** of **25**

CONTACTS

Andrey Shestakov, leading yacht broker of the sales department of Shestakov Yacht Sales Inc. Shestakov Yacht Sales Inc., the official representative of the Miami/Fort Lauderdale FL headquarters.

Contact details

Email: andrey@shestakovyachtsales.com

Web: shestakovyachtsales.com/en/

Telephones

USA: +1(954)274-4435

Office hours

Monday - Saturday: 9:00 - 21:00 EDT

Sunday: closed

Address



Harbour Towne Marina, 850 NE 3rd St, STE 213, Dania, FL 33004