

GREAT BLUE — KANTER

Builder: <u>KANTER</u>

Year Built: 2003

Model: Motor Yacht

Price: PRICE ON APPLICATION

Location: Canada

LOA: 59' 0" (17.98m) Beam: 16' 6" (5.03m) Max Draft: 4' 2" (1.27m) Cruise Speed: 18 Kts. (21 MPH) Max Speed: 22 Kts. (25 MPH)

Our experienced yacht broker, Andrey Shestakov, will help you choose and buy a yacht that best suits your needs **Great Blue** — **KANTER** from **our catalogue**. Presently, at **Shestakov Yacht Sales Inc.**, we have a wide variety of yachts available on **our sale's list**. We also work in close contact with all the big **yacht manufacturers** from all over the world.

If you would like to buy a yacht **Great Blue** — **KANTER** or would like help answering any questions concerning purchasing, selling or chartering a yacht, please call **+1(954)274-4435**

TABLE OF CONTENTS

TABLE OF CONTENTS	2
SPECIFICATIONS	4
Overview	4
Basic Information	4
Dimensions	4
Speed, Capacities and Weight	4
Accommodations	5
Hull and Deck Information	5
Engine Information	5
DETAILED INFORMATION	6
Introduction	6
Main Salon	6
Pilothouse Electronics	6
Galley	7
Master Stateroom	7
Guest Cabins	7
Engines	8
Mechanical	8
Electrical System	8
Fly Bridge	9
Deck	9
Hull	9
Additional Comments	10
Exclusions	10
Disclaimer	10
РНОТОЅ	11
CONTACTS	15
Contact details	15

Telephones	15
Office hours	15
Address	15

SPECIFICATIONS

Overview

Unique opportunity to own a lightly cruised pedigreed sedan flybridge. Designed by Dieter Empacher (Ted Hood's lead designer for years), built by world-class Kanter yachts, this lovely down-east style yacht is timeless. Only 55 hours on the engines (the Volvo IPS new 2016)! Recent sea trials have proven the boat to be fast, stable and comfortable. She will be at home plying the waters of the Bahamas or cruising New England to Nova Scotia. The ideal boat for maximum comfort, which can be easily operated short handed or by a couple.

Sub Category: Sedan Cruiser
Year Built: 2003
Vessel Top: Bimini Top
Cockpit: Yes

Dimensions

LOA: 59' 0" (17.98m)

Beam: 16' 6" (5.03m)

LWL: 53' 6" (16.31m)

Max Draft: 4' 2" (1.27m)

Speed, Capacities and Weight

Cruise Speed: 18 Kts. (21 MPH)	Max Speed: 22 Kts. (25 MPH)
Displacement: 52000 Pounds	Water Capacity: 345 Gallons
Holding Tank: 80 Gallons	Fuel Capacity: 750 Gallons

Accommodations

Total Cabins: 3

Total Berths: 5

Sleeps: 6

Hull and Deck Information

Hull Material: Aluminum

Hull Configuration: Semi-Displacement

Hull Color: Blue

Hull Designer: Dieter Empacher

Manufacturer: Volvo Penta

Engine Type: Inboard

Engine Information

Engines: 1

Model: D11 650

Fuel Type: Diesel

DETAILED INFORMATION

Introduction

This yacht offers luxury and speed wrapped in the safety and security of aluminum. The finest custom yachts are a result of a collaboration of a knowledgeable owner, a professional designer with a history of creating proven designs, and a builder with generations of experience. Designed by Dieter Empacher, long time head designer for Ted Hood and built by Kanter Yachts, known for their boats that circumnavigate the world, Great Blue is special in many ways. Strength, performance, quality of workmanship, and special features for cruising long distances with only one couple are the mandates here. Guests can be comfortably accommodated in a separate area from the owners. Her deck layout is straight forward, with easy walkability and inordinate deck space to store dinghies and other gear like bikes and kayaks. Good visibility from both the pilothouse and flybridge along with a bow thruster and the Volvo pods docking as well as the DPS parking feature make for stress-less piloting. Her high and substantial lifelines make for safe deck work in any sea. All of this and looks to turn heads in the most prestigious harbors the world over.

This ocean capable yacht offers shallow draft of 4'2" making her ideal for cruising the Bahamas; with mast/boom lowered, her air draught is 13'6" making her also ideal for the Great Loop. Of course she is a great choice if Caribbean bound. An all-purpose luxury yacht ready to go - anywhere!

Main Salon

The main salon features both a port and starboard door for easy access to the side decks. Steering station is located to starboard. Unobstructed visibility is assured with large windows. Hand selected cherry with a satin finish is found throughout the interior. Overhead is finished in ultra leather, new 2016, with varnished battens. Pilothouse features an extendable burled maple pedestal table which seats six. A wrap-round settee, flanked by two cabinets is aft of the table. Two leather club chairs face the ultra leather, new 2016, settee.

Pilothouse Electronics

Port and starboard Diamond Seaglaze doors. Full navigation station new in 2016. Volvo glass cockpit new 2016. Engine instrumentation new 2016. Joystick and wheel driving new 2016.

- (2) 15" Multifunction display touch screens (2016)
- Garmin GMR 604 x HD radar (2016)

- AIS Garmin transceiver 600 (2016)
- Garmin 300 VHF (2016)
- Dynamic Positioning System (2016)
- Navico 110 WX Ultrasonic wind sensor (2016)
- Garmin chartplotter (2016)
- Garmin depthsounder (2016)
- KVH Trac Phone FB150 (2012)
- KVH Trac Vision M5 (2012)
- Kahlenberg air horn triple chrome (2012)
- Wema tank level gauges

Galley

Located to port, forward of the main salon, the u-shaped galley features a clean, well-lit, modern look. Countertops are light corian, appliances are electric. Cherry cabinetry with good stowage.

- Full size Fisher-Paykel 13.5 cu. ft. refrigerator/freezer (2016)
- Princess electric 3 burner stove w/oven
- Sharp built-in microwave
- Double stainless steel sink
- Generous stowage

Master Stateroom

Located aft, the master stateroom is bright and airy. The queen sized bed, new 2016, is flanked by lovely cabinetry with generous room on either side of the bed. Across from the bed, is the ensuite head with separate walk-in shower. There are no openings from the stateroom to the engine room, allowing for maximum noise reduction.

- Hatches for ventilation
- Teak & holly high varnished floors
- Paneling and cabinetry is cherry hand rubbed varnish satin finish
- Splendide washer/dryer (2016)

Guest Cabins

The guest cabins are located forward and starboard with a separate head.

- Large hatches and portlights
- Cherry cabinetry
- Cedar lined hanging lockers

- To port is the head and shower with electric head
- Vanity top is white Corian

Engines

The engine room is aft of the accommodations with the generators located in a utility room beneath the salon.

New Volvo Penta D11 IPS 650 engines with twin IPS pods were installed in 2016. Each engine is 510hp commercial rated. This marine commercial application not only meets the Tier 3 requirements, but its high torque at low rpms allows for getting on plane faster and provides for a quieter and safer ride along with better fuel consumption. Maximum insulation was used to reduce running noise and vibration.

Fuel consumption at 10 knots is 1 gallon per mile. Cruising at 18 knots sips 2 gallons per mile.

Cruising Speed: 18 Max Speed: 22

- Engine controls by Volvo (2016)
- Engine temperature sensor alarm (2016)
- Racor 500 and 1000 fuel filters
- (2) Reverso oil change systems

Mechanical

- Lewmar bow thruster 15hp
- (3) CruiseAir AC reverse cycle 120/240V
- Groco seawater system
- Raritan 20gl hot water tank
- (5) Rule Bilge Pump
- Halon fire extinguishing system
- (2) Holding tanks
- Head Hunter fresh water pump
- Central vacuum, Dirt Devil CV1500 (2016)

Electrical System

- Westerbeke generator 15kW w/sound shield
- Westerbeke generator 5kW w/sound shield
- (2) Alternators 80amp 24v
- Battery Bank 8 8D gel batteries

- Trace 4000 Battery charge
- Trace 4000 inverter
- 12v/24v Electrical System
- Bass Control Panel
- Galvanic isolator
- 60amp equalizer

Fly Bridge

The flybridge features two settees upholstered with white ultra leather for lounging. A white Sunbrella bimini is collapsible. The flybridge is accessed via a staircase located forward of the upper aft deck. Dinghy storage is located on the upper aft deck with the mast and boom to serve as dinghy & motor lift.

- Volvo engine controls (2016)
- Volvo wheel and joystick steering (2016)
- Volvo glass cockpit (2016)
- (2) 15" Volvo/Garmin display touch screens (2016)
- 12" Garmin screen
- Garmin 300 VHF remote (2016)
- Compass
- Upholstered settee and seats (2016)
- Lewmar bow thruster 15hp electric control

Deck

The mast/boom is on a tabernacle and can be lowered. The air draught is approximately 27 feet; with the mast lowered and stowed, air draught is an amazing 13' 6".

- Windlass Maxwell 2200 with Capstan
- Delta Anchor
- Swim Platform with teak deck
- Deck wash down fore and aft
- Cabin deck stepped mast with loading boom for easy dinghy deployment
- Varnished teak caprail w/ SS bulwark railing & 2 gates
- Transom door
- Bench seating w/storage locker aft
- Hatch forward for fender storage
- Teak decks

Hull

A V-bottom design with a deadrise of 19 degrees guarantees a comfortable ride at speeds up to 22 knots. Four oversized longitudinal girders, which support the engine, run the full length of the underbody of the hull to absorb engine vibration and noise. Greg Marshall designed the refit for the installation of the pods. The result is a hull bottom ten times the normal structure.

Additional Comments

After being commissioned by the owner of a 120' yacht, the construction of this Down East style yacht was postponed due to unforeseen family events. Kanter Marine completed the yacht finishing her out to their world-class standards. Great Blue has been lightly cruised by the Kanter family and of course upgraded and maintained to the highest standards including replacement of the original diesel engines with new twin Volvo Penta IPS.


Exclusions


Owner's personal belongings.


Disclaimer

The Company offers the details of this vessel or yacht in good faith but cannot guarantee or warrant the accuracy of this information nor warrant the condition of the vessel. A buyer should instruct his representatives, agents, or his surveyors, to investigate such details as the buyer desires validated. This vessel or yacht is offered subject to prior sale, price change, or withdrawal without notice.

PHOTOS







Page **15** of **15**

CONTACTS

Andrey Shestakov, leading yacht broker of the sales department of Shestakov Yacht Sales Inc. Shestakov Yacht Sales Inc., the official representative of the Miami/Fort Lauderdale FL headquarters.

Contact details

Email: andrey@shestakovyachtsales.com

Web: shestakovyachtsales.com/en/

Telephones

USA: +1(954)274-4435

Office hours

Monday - Saturday: 9:00 - 21:00 EDT

Sunday: closed

Address



Harbour Towne Marina, 850 NE 3rd St, STE 213, Dania, FL 33004