

TO JE TO — BENETTI



Builder: BENETTI

Year Built: 1980

Model: Motor Yacht

Price: PRICE ON APPLICATION

Location: Croatia

LOA: 109' 0" (33.20m)

Beam: 23' 0" (7.01m)

Max Draft: 9' 6" (2.87m)

Cruise Speed: 10 Kts. (12 MPH)

Max Speed: 12 Kts. (14 MPH)

Our experienced yacht broker, Andrey Shestakov, will help you choose and buy a yacht that best suits your needs **TO JE TO — BENETTI** from **our catalogue**. Presently, at **Shestakov Yacht Sales Inc.**, we have a wide variety of yachts available on **our sale's list**. We also work in close contact with all the big **yacht manufacturers** from all over the world.

If you would like to buy a yacht **TO JE TO — BENETTI** or would like help answering any questions concerning purchasing, selling or chartering a yacht, please call **+1(954)274-4435**

TABLE OF CONTENTS

TABLE OF CONTENTS	2
SPECIFICATIONS	3
Overview	3
Basic Information	3
Dimensions	3
Speed, Capacities and Weight	3
Accommodations	4
Hull and Deck Information	4
Engine Information	4
DETAILED INFORMATION	5
Description	5
Accommodations	5
Mechanical	6
Equipment	7
Exclusions	8
Disclaimer	8
PHOTOS	9
CONTACTS	13
Contact details	13
Telephones	13
Office hours	13
Address	13

SPECIFICATIONS

Overview

This semi custom Benetti Classic 35 displacement yacht is equipped with a stabilisation system which reduces roll motion effect and results in a smoother more enjoyable cruising experience. She is built to comply to MCA standards.

Her exterior is styled by the Benetti team who are also responsible for the entire engineering package. New Bose central music system.

In 2019 New Paint Job was done, engines rebuilt, one generator was rebuilt and one brand new.

Crew area refurbished in 2012, 4 crew cabins, separat crew mess and galley area for 6-7 people.VAT is paid.

Basic Information

Category: Motor Yacht

Model Year: 1980

Year Built: 1980

Refit Year: 2019

Country: Croatia

Dimensions

LOA: 109' 0" (33.20m)

Beam: 23' 0" (7.01m)

Max Draft: 9' 6" (2.87m)

Speed, Capacities and Weight

Cruise Speed: 10 Kts. (12 MPH)

Cruise Speed Range: 5000

Max Speed: 12 Kts. (14 MPH)

Gross Tonnage: 191 Pounds

Water Capacity: 3592.7399072
Gallons

Fuel Capacity: 15004.9725536 Gallons

Accommodations

Total Cabins: 4

Sleeps: 8

Crew Sleeps: 7

Hull and Deck Information

Hull Material: Steel

Engine Information

Engines: 2

Manufacturer: CAT

Model: D3408ta

Fuel Type: Diesel

DETAILED INFORMATION

Description

This classic luxury 3 decks yacht has a steel hull with an aluminium superstructure with a beam of 6.95m and a 2.90m draft. This semi custom Benetti Classic 35 displacement yacht is equipped with a stabilisation system which reduces roll motion effect and results in a smoother more enjoyable cruising experience. She is built to comply to MCA standards.

Her exterior is styled by the Benetti team who are also responsible for the entire engineering package. New Bose central music system.

In 2019 New Paint Job was done, engines rebuilt, one generator was rebuilt and one brand new.

Crew area refurbished in 2012, 4 crew cabins, separat crew mess and galley area for 6-7 people.VAT is paid.

Accommodations

MAIN DECK/ OWNERS CABIN:

Starting forward on the main deck is the owner's cabin. This cabin features a private adjoining bathroom finished in Italian marble and trimmed with oak. A king sized bed center against the forward bulkhead with matching night-stands and vanity, all in beautifully crafted oak is complemented by three, similarly constructed, full length wardrobes. The attention to detail is continued throughout the suite with separate climate controls, gold fixtures and fittings in the bathroom and also features a small adjoining foyer with an additional bathroom/powder room for guests. This area has two privacy doors and is also finished in oak with silver fixtures and fittings.

Main Saloon/Dining area:

Upon entering the salon from the Owner Cabin, the dining area is passed through first. This is comprised of a full size dining table capable of seating eight. The whole is ideal for either buffet or formal service. The elegant, wooden table and chairs match perfectly the fine Benetti mahogany cabinet work featured here and in the salon. A twelvefoot- long credenza, storing the ships China and glassware, nicely separates the dining area from the adjoin main salon. Abutting this on the other side is a large L-shaped sofa, complete with antique side tables and oversize

coffee table. The main salon is approximately forty feet in length with fifteen large windows.

A circular stairway leads down to the aft Gold and Silver cabins while elegant teak windows, featuring beautifully beveled glass, separates the salon from the aft deck.

Guest Cabins:

Are accessed from the main salon. Both staterooms utilize the full width of the vessel and have recently been completely refurbished with new fabrics, wall-coverings and upholstery, while the beautiful hardwood crown

moldings have been stripped and returned to their natural hand rubbed elegance. Both staterooms have en-suite bathrooms featuring fine Italian marble and traditional dolphin silver faucets, king-sized beds, full-length wardrobes and small settees.

The Aft deck:

Is a popular outdoor area furnished with a varnished and polished brass wet bar which also incorporates an ice maker, refrigerator and sink. The deck is completely covered and in inclement. An elegant circular stairway leads from the Aft deck up to the upper deck

Upper Deck:

Aft of the pilothouse is the Sky cabin. This cabin offers 180 degree views and is finished in beautifully crafted hand rubbed maple. The cabin comprises of a double bed with storage underneath, full size double hanging locker, built in desk and vanity and slatted maple blinds. The cabin also has an en-suite bathroom. Beveled glass windows and door, in the same style as the salon, separate the suite from the aft upper deck. Immediately aft of the guest suite is a large teak U-shaped settee with a large adjustable dining table. This whole outside area benefits from the protection of an insulated roof, and also has roll down canvas walls. With the aft deck cleared of tenders and jet-skis, this is a wonderful area in which to host large parties in comfort and elegance.

Flybridge:

The Vessels large flybridge, sunbathing and observation area can be entered through an elegant rounded stairway from upper deck. The Flybridge have integrated settees with tables , soft drink cooler and shower.

Mechanical

Engines

2 x 3408 380 hk CAT

Engine Model: D3408ta

Engine/Fuel Type: Diesel

Engine hours as per April 2020 since rebuilt:

Port main engine 35Stb main engine 35

Generators:

1 x Onan 100Kw (new 2019) - Zero Hours

1 x John Deere 65kw

Gens hours as per April 2020 since rebuilt: 200

Equipment

Inside Equipment

Bow thruster

Heating

Manual bilge pump

Fresh water maker

Deep freezer

Refrigerator

Dishwasher

Battery charger

Air compressor

Air conditioning

Sea water pump

Microwave oven

Washing machine

Hot water

Electric head

Oven

Electric bilge pump

Electrical Equipment

Inverter

Generator

Shore power inlet

Outside Equipment/Extras

Cockpit cushions

Liferaft

Teak sidedecks

Gangway

Teak cockpit

Hydraulic gangway









Exclusions









Owner's personal belongings.









Disclaimer







The Company offers the details of this vessel or yacht in good faith but cannot guarantee or warrant the accuracy of this information nor warrant the condition of the vessel. A buyer should instruct his representatives, agents, or his surveyors, to investigate such details as the buyer desires validated. This vessel or yacht is offered subject to prior sale, price change, or withdrawal without notice.

PHOTOS









CONTACTS

Andrey Shestakov, leading yacht broker of the sales department of Shestakov Yacht Sales Inc. Shestakov Yacht Sales Inc., the official representative of the Miami/Fort Lauderdale FL headquarters.

Contact details

Email: **andrey@shestakovyachtsales.com**

Web: shestakovyachtsales.com/en/

Telephones

USA: **+1(954)274-4435**

Office hours

Monday – Saturday: **9:00 - 21:00** EDT

Sunday: **closed**

Address



Harbour Towne Marina, 850 NE 3rd
St, STE 213, Dania, FL 33004