

SPLO 2000 CHOWA — CUSTOM



Builder: <u>CUSTOM</u> **LOA**: 74' 0" (22.55m)

Year Built: 2016 **Beam**: 20' 7" (6.25m)

Model: Motor Yacht Min Draft: 4' 8" (1.40m)

Price: PRICE ON APPLICATION Max Draft: 4'8" (1.40m)

Location: Thailand **Cruise Speed**: 16 Kts. (18 MPH)

Max Speed: 28 Kts. (32 MPH)

Our experienced yacht broker, Andrey Shestakov, will help you choose and buy a yacht that best suits your needs SPLO 2000 CHOWA — CUSTOM from our catalogue. Presently, at Shestakov Yacht Sales Inc., we have a wide variety of yachts available on our sale's list. We also work in close contact with all the big yacht manufacturers from all over the world.

If you would like to buy a yacht **SPLO 2000 CHOWA** — **CUSTOM** or would like help answering any questions concerning purchasing, selling or chartering a yacht, please call **+1(954)274-4435**

TABLE OF CONTENTS

TABLE OF CONTENTS	2
SPECIFICATIONS	4
Overview	4
Basic Information	4
Dimensions	4
Speed, Capacities and Weight	4
Accommodations	5
Hull and Deck Information	5
Engine Information	5
DETAILED INFORMATION	6
Propulsion and steering	6
General (INTERIOR)	6
General (EXTERIOR)	6
Deck Equipment	6
Fly Bridge Equipment	6
Airco System	6
Heating System	
Fuel System	
Fresh water System	
Waste Water System	7
Bilge pumps	7
Generator	7
Battery Sets	7
Main Switch Board	7
Pilothouse	8
Navigation Equipment	8
Navigation Lighting	8
Galley Equipment	8

Master Stateroom	8
Master Head	8
Entertainment System	8
Alarm System	9
Dinghy	9
Safety Equipment	9
Fire protection	9
Miscellaneous	9
Exclusions	9
Disclaimer	9
PHOTOS	11
CONTACTS	14
Contact details	14
Telephones	14
Office hours	14
Address	14

SPECIFICATIONS

Overview

SPLO 2000 CHOWA This Luxury, classy and innovative power cruising yacht is perfect designed for D trip cruising, meeting and wedding party trips. The interior is finished with Mahoney wood and equipped with a spacious seating areas and tables. The large windows around provide you more than a magnificent view and are equipped with modern style curtains. The special party and community area with bar makes any event a success. This seaworthy cruising luxury yacht, brings you safe and fast to your chosen destination.

Basic Information

Category: Motor Yacht Sub Category: Cruiser

Model Year: 2017 Year Built: 2016

Country: Thailand Fly Bridge: Yes

Dimensions

LOA: 74' 0" (22.55m) **Beam**: 20' 7" (6.25m)

Min Draft: 4' 8" (1.40m) **Max Draft**: 4' 8" (1.40m)

Speed, Capacities and Weight

Cruise Speed: 16 Kts. (18 MPH) Max Speed: 28 Kts. (32 MPH)

Displacement: 33069.3393 Pounds Water Capacity: 317.0064624 Gallons

Fuel Capacity: 1056.688208 Gallons

Accommodations

Total Cabins: 1 **Total Berths:** 1

Sleeps: 2 **Total Heads**: 2

Hull and Deck Information

Hull Material: Aluminum **Deck Material**: Teak over Aluminum

Hull Configuration: Modified V-Hull Hull Color: Champagne

Hull Finish: Aluminum Hull Designer: SPLO YACHTS DESIGN

Exterior Designer: SPLO YACHTS Interior Designer: SPLO YACHTS

DESIGN DESIGN

Engine Information

Manufacturer: Volvo Penta Engines: 2

Model: D13B-G MP R5 900 HP (IPS **Engine Type**: Inboard

1200) Fuel Type: Diesel

DETAILED INFORMATION

Propulsion and steering

Volvo IPS - Forward - facing twin counter- rotating propellers and individually steerable pods.

General (INTERIOR)

Everything is in perfect condition. The lounge and party-meeting room with Large and small windows are modernly furnished with plenty of seating. The walls are finished with wood and vinyl. Throughout the boat you will find ambience lighting. The floor in the saloon, party- meeting area and bedroom is covered with high quality carpets. The party - meeting area is provided with a bar and a coffee corner with a wine cellar and Nespresso coffee machine.

General (EXTERIOR)

Everything is in perfect condition. The deck is covered with a 8mm teak all around. On the fore deck a spacious sun lounge area with 1table which can be covered with a Bimini. On the aft deck a seating area with a beautifully finished wooden table. A level lower a spacious swimming platform for an easy access. From the aft deck there is a comfortable staircase to the flybridge.

Deck Equipment

- Windlass (Maxwell RC 12) - RC 12 Vertical Rope / Chain Windlass. - Max. pulling force 1590 Kg - Rope size 20MM - Chain Size 12/13MM - Capstan (TM1100) (2) - Quick High Quality Nautical Equipment - TOTEM TM 1100 - Motor output 800W

Fly Bridge Equipment

- Raymarine: - HD / SHD Digital Open Array Rader - Raymarine: - AIS 650 - Raymarine: - Ray 55E Marine VHF Radio Compass - Plastimo Search Light - Golight A spacious fly bridge with many comfortable seating areas with 3 Mahoney tables and sink. Most of the fly bridge is covered.

Airco System

- CLIMMA CWS Aqua Control - CLIMMA Digital Penal VEGA MK II - CLIMMA C836 Kit

water valve for EVA Fancoils - Each area separately controllable - CALPEDA Sea water pump

Heating System

- Water Heater (WH55C) - VETUS CALDERAS WH55 - Tap water tank - Capacity 55L - Max. pressure 4b - Material: AISI 304 Thickness 1.5mm - Outer tank (Engine Coolant) - Capacity 8L - Max. pressure 3b - Material: AISI 304 Thickness 1.5mm - Electrical Heating Element - 1000W

Fuel System

4 Aluminium Fuel tanks. (diesel)

Fresh water System

Flowjet 2840 series R/V Marine water boost system - Pump for cool water is operated at 12V Vdc and Max. 2.8 bar **Jabsco** wash down pump Model 52700 - wash down pump is operated at 12V and Max. 5.5 bar.

Waste Water System

- JABSCO Waste Evacuation Pump Model 50890-1000 - Grey water discharge pump is operated at 12Vdc and 19L/Minute - Level sensor is operated at 12Vdc

Bilge pumps

- SAHARA (S1100) Automatic bilge pumps

Generator

- KOHLER Power Systems Model 32EOZD 60Hz 133 Amps 1-Phase Diesel

Battery Sets

DELKOR HI-CA / 200 ROCKET FS200 Total (10) Capacity 12V 200AMP Year 2016

Main Switch Board

DC 12V Switch Board AC 220V Switch Board - Generator Main breaker - Shore power Main breaker - Charger Main Breaker - A/C Voltage Indicator - D/C Voltage Indicator - A/C Ampere Indicator - D/C Ampere Indicator - Port Batteries Indicator - STBD Batteries Indicator - Emergency Batteries Charger breaker - Windlass Batteries Charger breaker - Services Batteries Charger breaker

Pilothouse

Pilot house on STBD side as a part of the saloon. Equipped with; - Speedlog - GPS - Plotter - Rader - AIS - Auto pilot - VHF - Compass - Zipwake trim tabs control - Generator control display - Dometic black water tank indicator - Bilge pump panel switches - Horn switch - Wiper switch - 3wipers - Trim Tab switch - Water tank indicators (2) - Volvo Penta joy stick - Volvo Penta throttle unit - Volvo Penta wheel

Navigation Equipment

Raymarine: - HD / SHD Digital Open Array Rader - Raymarine: - AIS 650 Raymarine: - Ray 55E Marine VHF Radio - Raymarine: - GA 150 Antenna Compass Plastimo

Navigation Lighting

MAST L/T PORT L/T STBD L/T STERN L/T ACHR L/T

Galley Equipment

Cooker Type 1- Haatz (Electric) **Extractor Hood** 1- Haatz **Microwave** 1- Samsung 800W **Fridge - freezer Combo** 1- LG **Ice Maker** 1- Magic

Master Stateroom

Beautifully finished master cabin with a king size bed with a high quality mattress. The six windows give enough daylight. There is a closet with plenty of storage space.

Master Head

-Automatic Toilet -Sink with faucet -Douche Cabin

Entertainment System

Owner Cabin: Samsung TV 29 Inch. Karaoke Area - Meeting Area. - Samsung TV 75 Inch. - 2x100 W BMB speakers added. - Disco colour ceiling Light - Jaruar amplifier with MDT microfoon system. - USB station. Saloon - Samsung TV 42 Inch. - Bluetooth sound system - Doan Pavis CD-100TB / FM Tuner - JDM MA-1410 PRO Amplifier - JDM AD-1125 Audio Distributor - JDM TA-1120N Mixing Amplifier - SM-4240 Multi Channel Power Amplifier (2) - MPD-8S Sequence Power Supply - A total of 15 speakers are installed over the entire boat

Alarm System

- FIRE Detection Alarm

Dinghy

Lodestar (2) - 2.8M Model RIB 300 UL Category C MAX 460 KG - 3.2M Yamaha Enduro Engine outboard 8HP Cover made by Cholamark Boat Co. Colour Marine Blue

Safety Equipment

Life raft (2) Type HNF-A25 (MAX 25 Pers). Last serviced Nov 2016 Life Jackets (55) Life Buoys (2)

Fire protection

Fire detection System - HONDA Fire Engine Pump - HONDA Portable Pump FIRE Extinguisher 1-9L 15kg 4-5L 3Kg

Miscellaneous

Boarding Ladder Fenders (6) Ice Box (2) 2 Floating Donuts L/S Sup Board Snorkeling gear Davits

Exclusions


Owner's personal belongings.


Disclaimer


The Company offers the details of this vessel or yacht in good faith but cannot

guarantee or warrant the accuracy of this information nor warrant the condition of the vessel. A buyer should instruct his representatives, agents, or his surveyors, to investigate such details as the buyer desires validated. This vessel or yacht is offered subject to prior sale, price change, or withdrawal without notice.

PHOTOS







CONTACTS

Andrey Shestakov, leading yacht broker of the sales department of Shestakov Yacht Sales Inc. Shestakov Yacht Sales Inc., the official representative of the Miami/Fort Lauderdale FL headquarters.

Contact details

Email:

Web: shestakovyachtsales.com/en/

andrey@shestakovyachtsales.com

Telephones

USA: +1(954)274-4435

Office hours

Monday - Saturday: 9:00 - 21:00 EDT Sunday: closed

Address



Harbour Towne Marina, 850 NE 3rd St, STE 213, Dania, FL 33004