


R - QUEST — DEFEVER



Builder: DEFEVER

LOA: 48' 0" (14.63m)

Year Built: 1983

Beam: 15' 0" (4.57m)

Model: Trawler

Price: PRICE ON APPLICATION

Location: Panama

Our experienced yacht broker, Andrey Shestakov, will help you choose and buy a yacht that best suits your needs **R - Quest — DEFEVER** from **our catalogue**. Presently, at **Shestakov Yacht Sales Inc.**, we have a wide variety of yachts available on **our sale's list**. We also work in close contact with all the big **yacht manufacturers** from all over the world.

If you would like to buy a yacht **R - Quest — DEFEVER** or would like help answering any questions concerning purchasing, selling or chartering a yacht, please call **+1(954)274-4435**

TABLE OF CONTENTS

TABLE OF CONTENTS	2
SPECIFICATIONS	3
Overview	3
Basic Information	6
Dimensions	6
Speed, Capacities and Weight	6
Accommodations	7
Hull and Deck Information	7
Engine Information	7
PHOTOS	8
CONTACTS	10
Contact details	10
Telephones	10
Office hours	10
Address	10

SPECIFICATIONS

Overview

PRESENTLY LYING AT RED FROG MARINA BOCAS DEL TORO, PANAMA

NEW ISEGLASS ENCLOSURE ON FLYBRIDGE (windshield and both sides - open back) Repowered in 2011 with 2 New Yanmars (240 hp each) Naiad Stabilizers w/new hydraulic lines (2014) New Westerbeake 12.5kw Genset (2011) Secondary Westerbeake Genset Fuel Polishing System Garmin 12 inch Chartplotter (2012) 400 Watts Solar Panels on Hardtop Outback Flexmax 100A Solar Regulator Fiberglass Swim Platform w/Live Well Yamaha 25 hp outboard (2014) 11 foot Boston Whaler (unregistered) Samsung Inverter refrigerator (2014) Ice Maker and Freezer (2014) Samsung Washer/Dryer Combo (2014) GE Dryer (2012) Water Maker Serviced w/New Pump and Membrane (2015) Hull Sanded and Painted in Flamingo, Panama (2016) This boat is turnkey and ready to go on it's next voyage. Engines Engine 1: Engine Brand: Yanmar Year Built: 2010 Engine Type: Inboard Engine/Fuel Type: Diesel Location: Port Engine Hours: 650 Drive Type: Direct Drive Engine Power: 240 HP Engine 2: Engine Brand: Yanmar Year Built: 2010 Engine Type: Inboard Engine/Fuel Type: Diesel Location: Starboard Engine Hours: 650 Drive Type: Direct Drive Engine Power: 240 HP

Dimensions

LOA: 48 feet Beam: 15 feet Displacement: 50000 pound

Tankage

Fuel: 450 gallon Water: 500 gallon Holding: 45 gallon

Vessel Walk Through

Two sliding doors are on the starboard side, one entering the galley and the other up at the helm station. The port side door entrance way leads you into the main salon. All the way aft in the yacht is the cavernous full beam aft cabin with a large centerline queen size berth with storage underneath and a large enclosed head and shower. There is a beautiful teak vanity to port side and plenty of storage drawers and hanging lockers. On the starboard side there is a large closet that house's a brand new washer/dryer combo and a extra dryer unit. Moving forward and below the salon is the large engine compartment with the roomy U-Shaped galley and salon over top of the

engine room compartment. Down the companionway towards the forepeak is the forward guest stateroom with upper and lower portside berths. Tons of storage with hanging locker and drawers. Across from the second guest stateroom is the large enclosed head and separate shower stall. The second portside stateroom has upper and lower berths and also plenty of storage for your guest. Also in this stateroom is the access door to the roomy engine room with plenty of space to work on the machinery.

Engines

Twin Yanmar 240hp. Motors New in 2011 with only 650 Hours since New Yanmar Gauge Panels Upper and Lower Stations Nibral Props with a Set of Spare Props Dripless Stuffing Boxes 1 3/4 Inch Stainless Steel Shafts Racor Fuel Filters for Engines and Gensets Fuel Polishing System Oil Changing System Morse Engine Controls Groco Sea Strainers Sea Chest for Thru Hulls

Electrical

Westerbeke 12.5KW Generator- New in 2014 with 450 Hours Westerbeke 12.5KW Generator- Rebuilt Back End in 2014 with 1600 Hours Two Xantrex Trace 3000W Inverter-Chargers Outback Flexmax Power System 100 Amp Regulator 400 Watt Solar Panels System on Flybridge Hardtop with 12 Batteries Xantrex Link 10 Display Two Starting Batteries Two Genset Batteries Two 50 Amp Shorepower Cords

Electronics

Simrad AP-28 Autopilot with Control Heads on Upper and Lower Stations JRC 48 Mile Radar with AIS Identification System Garmin 4012 12" Chartplotter/Sounder Upper Station-New in 2012 Garmin 3006 Chartplotter/Sounder Lower Station SEA 222 SSB Radio Furuno Navtex Furuno WX Fax System Standard Horizon VHF Radio Icom VHF Radio Datamarine Knot Meter Datamarine Depth Finder Rudder Indicator

Mechanical Equipment

Watermaker Incs. 300 GPD Watermaker with New Pump and Membrane in 2014 Naiad Stabilizers with all New Hydraulic Hoses New in 2014 Three CruiseAir 16K BTU A/C Units with all New Digital Display Controls in 2013 One of Three AC units presently non-operable GE Hot Water Heater Fuel Polisher Four Bilge Pumps with Flow Counters Two Electric Heads Samsung Washer/Dryer Combo Unit New in 2014 GE Dryer New in 2012

Deck Equipment

Brand New Fortress FX 125 49 pound Anchor-Largest One Made by Fortress 63 pound Bruce Anchor Fortress Spare Anchor 350ft. of Anchor Chain Maxwell Windlass Magma Stainless Grill Rayline Search Lite

New Fiberglass Swim Platform with Livewell- New in 2014

1996 11ft. Boston Whaler Tender (no-registration) 2014 Yamaha 25hp. Fourstroke with Only 35 Hours Tender Davit with Brand New Motor new in 2014 Spreader Lights Canvas Upper Helm Cover Aft Cockpit Sunshade Canvas Window Coverings Canvas Cover for Tender Canvas Cover for Davit Motor and Windlass Transom Door Stainless Dive Ladder Numerous Dock Lines and Fenders

Galley

Samsung Refrigerator with Digital Inverter (2014) Large Genaire Deep Freeze Freezer (2012) Genaire Ice Maker (2012) Galley Maid 3 Burner Stove Oster Convection Oven Sanyo Microwave Black-Decker Under Counter Coffee Maker Black Decker Toaster Frigidaire Refrigerator on Flybridge

Audio/Visual Equipment

Nisato 32" Flatscreen LED TV Nisato DVD Player Pioneer AM/FM CD Sound System

Fishing Gear

Assorted Rod Holders Fishing Chair in Cockpit Livewell Rod Racks

Safety and Fire Protection

ACR EPIRB Kidde Smoke Detectors Carbon Monoxide Detectors Engine Room Halon Fire Extinguisher System Multiple Fire Extinguishers Throwable Life Ring 11ft. Boston Whaler Tender (not registered)

Basic Information

Category: Trawler

Model Year: 1983

Year Built: 1983

Country: Panama

Dimensions

LOA: 48' 0" (14.63m)

Beam: 15' 0" (4.57m)

Speed, Capacities and Weight

Displacement: 50000 Pounds

Accommodations

Total Cabins: 2

Total Heads: 1

Hull and Deck Information

Hull Material: Fiberglass

Engine Information









Engines: 2





Manufacturer: Yanmar

Engine Type: Inboard

Fuel Type: Diesel

PHOTOS





CONTACTS

Andrey Shestakov, leading yacht broker of the sales department of Shestakov Yacht Sales Inc. Shestakov Yacht Sales Inc., the official representative of the Miami/Fort Lauderdale FL headquarters.

Contact details

Email: **andrey@shestakovyachtsales.com**

Web: shestakovyachtsales.com/en/

Telephones

USA: **+1(954)274-4435**

Office hours

Monday – Saturday: **9:00 - 21:00** EDT

Sunday: **closed**

Address



Harbour Towne Marina, 850 NE 3rd
St, STE 213, Dania, FL 33004