

WHITE PELICAN — ALBIN



Builder: <u>ALBIN</u> **LOA**: 27' 0" (8.23m)

Year Built: 1985 **Beam**: 9' 8" (2.95m)

Model: Cruiser Min Draft: 2' 6" (0.76m)

Price: PRICE ON APPLICATION Max Draft: 2' 6" (0.76m)

Location: United States

Our experienced yacht broker, Andrey Shestakov, will help you choose and buy a yacht that best suits your needs White Pelican — ALBIN from our catalogue. Presently, at Shestakov Yacht Sales Inc., we have a wide variety of yachts available on our sale's list. We also work in close contact with all the big yacht manufacturers from all over the world.

If you would like to buy a yacht **White Pelican** — **ALBIN** or would like help answering any questions concerning purchasing, selling or chartering a yacht, please call **+1(954)274-4435**

White Pelican — ALBIN Page 2 of 13

TABLE OF CONTENTS

TABLE OF CONTENTS	2
SPECIFICATIONS	3
Overview	3
Basic Information	7
Dimensions	7
Speed, Capacities and Weight	7
Accommodations	7
Hull and Deck Information	7
Engine Information	8
PHOTOS	9
CONTACTS	13
Contact details	13
Telephones	13
Office hours	13
Address	13

White Pelican — ALBIN Page 3 of 13

SPECIFICATIONS

Overview

This Albin 27 Family Cruiser is the legendary favorite pocket trawler. Made in America, Albin aft cabin models remain well respected for seaworthiness, room for a family, comfortable for long range cruising and liveaboard simple lifestyle. White Pelican is in good condition, ready to cruise to your destination with the highly desirable 100 hp Westerbeke diesel. There is no more affordable, comfortable trawler that provides sleeping quarters for 4, full galley, roomy private sleeping stateroom, and the opportunity to meet all the other Albin cruising couples and families along the waterway who will flag you down to say hello.

WALK THROUGH TOUR

Admire from the dock this Albin 27 downeast traditional nautical lines. Note the full walkaround side decks with bow and stern rails and teak hand holds strategically located along the sides. While Albin is on lift, look below swim platform to observe 3 blade propeller protected by skeg connecting keel to rudder.

Step aboard amidship into cockpit. Note two side facing seats with storage underneath. Walk forward through isinglass drop curtains to pilothouse helm. Observe the all-around view from the helm through windshield, side windows and open back over low aft cabin roof while sitting on raised captain's double seat or mate's raised seat. Notice how navigation electronics are within sight and easy reach.

Walk forward and down 3 steps to forward cabin. Look all around to note teak paneling, 6 opening ports and overhead opening hatch. Open starboard door to observe private head with manual marine toilet, vanity with sink and wand shower faucet. Exit head and turn to port to see in-line galley with large counter workspace, sink, and refrigerator. Turn to starboard for dinette with double seats on each side. Walk further forward to double v-berth.

Return up steps to pilothouse, walk through cockpit and down 2 steps to aft cabin. Observe roomy twin berths with cushion to convert to one queen berth. Note storage under berths and 4 opening ports.

Return to cockpit and step up to deck. Walk forward to bow holding teak grabrail. Observe bow rails and bow pulpit with Danforth anchor and rode of chain and rope. Walk back to aft deck and observe stern rails. Look down to see ladder to full-width teak swim platform and folding swim ladder.

ACCOMMODATIONS

This Albin 27 Family Cruiser is the all-time favorite pocket trawler for her seaworthiness and accommodations. White Pelican has airconditioning in forward and aft cabin.

White Pelican — ALBIN Page 4 of 13

Forward cabin has full galley with refrigerator, salon with settee that seats 4 and v-berth. Private head has marine toilet, sink with wand shower faucet. Aft cabin has comfortable twin berths that convert to queen berth. Forward and aft cabins' many opening ports provide great cross ventilation.

Pilothouse seats 2 at helm double bench chair, 1 at mate chair and 4 at side facing seats aft of helm.

- 6' 2" headroom in pilothouse
- 5'10" headroom in forward cabin
- Roomy airconditioned galley, salon and v-berth
- Roomy airconditioned private aft suite with twin berths convertible to gueen berth
- Private airconditioned head with marine toilet, sink with wand shower faucet, vanity
- AC outlets in forward and aft cabins
- DC lights in forward and aft cabins
- 5 opening ports and overhead hatch in forward cabin
- 1 opening port in head
- 4 opening ports in aft cabin
- Solar fan in forward cabin hatch
- Privacy canvas covers pilothouse windshield and side windows
- Privacy canvas shields screens on bimini
- Isinglass drop down curtains separates helm area from cockpit

GALLEY

This fully equipped airconditioned galley is perfect for preparing family meals and casual snacks. Everyone aboard appreciates the ample nonperishable and perishable food storage space. Folding counter extension provides plenty of workspace for preparation, serving and cleaning up.

- Ample workspace with folding counter extension
- Lots of cabinet and shelf storage for nonperishable foods
- Norcold AC/DC refrigerator

White Pelican — ALBIN Page 5 of 13

Airconditioning keeps galley and salon comfortable

- Stainless steel galley sink and faucet
- AC outlets

ELECTRONICS

Pilothouse helm equipped with standard navigation instruments.

- Garmin 546 GPS color chartplotter
- •Raymarine ST 5000+ wheel mounted autopilot
- ICOM VHF radio
- Raymarine R10X 16 mile radar with dome array
- Uniden depth finder
- Jensen AM/FM cassette radio

ELECTRICAL

- Two Group 27 batteries
- Promariner ProSport 12 battery charger
- AC outlets in forward and aft cabin
- 30 amp shorepower with shorepower cord

ENGINE AND MECHANICAL

Diesel powered with highly desirable 100 hp Westerbeke fresh water cooled engine.

- Westerbeke 100 hp fresh water cooled diesel engine
- Engine room accessed easily from pilothouse sole
- 3 blade propeller protected by skeg
- Digital RPM gauge at helm
- Two Mermaid 5200 BTU airconditioning units one in each cabin
- Pressurized fresh water system
- Manual marine toilet pumps to holding tank

White Pelican — ALBIN Page 6 of 13

Windshield wipers

DECK AND HULL

Captain and mate will appreciate full walk-around deck with hand rails in easy reach and bow and stern rails makes for efficient docking and anchoring. This Albin 27 has fully enclosed canvas bimini with screens and interior canvas for privacy and weather protection. Great ventilation through opening pilothouse windows and aft screened canvas enclosure. Enjoy swimming off full width teak swim platform with ladder.

- Pilothouse seats 2 on captain bench chair and 1 on mate chair
- Cushioned raised double helm chair
- Cushioned raised single mate chair with folding chart table
- Windshield wipers
- Pilothouse middle forward and side windows open
- Cockpit and aft canvas bimini with screen enclosure
- · Canvas covers bimini screens for privacy at dock or anchor
- Privacy canvas privacy covers over pilothouse windshield and side windows
- Teak bow pulpit with Danforth anchor and chain+rope rode
- Full length teak swim platform
- Folding swim ladder
- Teak grab rails along bow doghouse, pilothouse roof and aft cabin
- Protective canvas covers teak bow pulpit, grabrails, and swim platform
- Bow and stern stainless steel rails

BROKER'S COMMENTS

This Albin 27 Family Cruiser is the all-time favorite pocket trawler. Families and couples have lived aboard, cruised long distances and used as summer cottages by the sea. Everywhere you cruise in your Albin 27, you will meet others cruising in theirs or who had the enjoyable experience of owning one. Enjoy all the reasons why this is the favorite: affordable, roomy, seaworthy, easy to single hand, nautical downeast style, fully equipped galley and sleeps 4 comfortably in 2 private staterooms and made with American craftsmanship. If you're looking for your first trawler or downsizing from larger trawlers or sailboats, give this Albin 27 serious consideration. She won't

White Pelican — ALBIN Page 7 of 13

disappoint.

Note: Personal items excluded.

Basic Information

Category: Cruiser Model Year: 1985

Year Built: 1985 Country: United States

Dimensions

LOA: 27' 0" (8.23m) **LWL**: 24' 4" (7.42m)

Beam: 9' 8" (2.95m) **Min Draft**: 2' 6" (0.76m)

Max Draft: 2' 6" (0.76m)

Speed, Capacities and Weight

Displacement: 6500 Pounds Water Capacity: 40 Gallons

Holding Tank: 25 Gallons Fuel Capacity: 72 Gallons

Accommodations

Total Heads: 1

Hull and Deck Information

Hull Material: Fiberglass


White Pelican — ALBIN Page 8 of 13

Engine Information


Engines: 1 **Manufacturer**: Westerbeke

White Pelican — ALBIN Page **9** of **13**


PHOTOS




White Pelican — ALBIN Page 10 of 13



White Pelican — ALBIN Page 11 of 13



White Pelican — ALBIN Page 12 of 13



White Pelican — ALBIN Page 13 of 13

CONTACTS

Andrey Shestakov, leading yacht broker of the sales department of Shestakov Yacht Sales Inc. Shestakov Yacht Sales Inc., the official representative of the Miami/Fort Lauderdale FL headquarters.

Contact details

Email:

Web: shestakovyachtsales.com/en/

andrey@shestakovyachtsales.com

Telephones

USA: +1(954)274-4435

Office hours

Monday - Saturday: **9:00 - 21:00** EDT Sunday: **closed**

Address



Harbour Towne Marina, 850 NE 3rd St, STE 213, Dania, FL 33004