

# **OUR TRADE** — EDGEWATER

Builder: EDGEWATER

Year Built: 2015

Model: Center Console

Price: PRICE ON APPLICATION

Location: United States

LOA: 24' 0" (7.32m) Beam: 8' 6" (2.59m) Min Draft: 1' 9" (0.53m) Max Draft: 1' 9" (0.53m)

Our experienced yacht broker, Andrey Shestakov, will help you choose and buy a yacht that best suits your needs Our Trade — EDGEWATER from our catalogue. Presently, at Shestakov Yacht Sales Inc., we have a wide variety of yachts available on our sale's list. We also work in close contact with all the big yacht manufacturers from all over the world.

If you would like to buy a yacht **Our Trade** — **EDGEWATER** or would like help answering any questions concerning purchasing, selling or chartering a yacht, please call **+1(954)274-4435** 

# TABLE OF CONTENTS

TABLE OF CONTENTS	2
SPECIFICATIONS	4
Overview	4
Basic Information	4
Dimensions	4
Speed, Capacities and Weight	4
Hull and Deck Information	4
Engine Information	5
DETAILED INFORMATION	6
Manufacturer Description	6
Original and Optional Equipment	6
Exclusions	8
Disclaimer	8
PHOTOS	10
On Lift	10
Bow	10
Running	10
Helm Cover	10
Helm Cover	10
Helm	11
Helm	11
Tabs	11
Switches	11
Overhead Box	11
Hardtop	11

Anchor	11
Bow Seating	11
Bow	12
Anchor	12
Hull	12
Helm Seats	12
Helm Seats	12
Rod Holders	12
Back of Helm Seat	12
Cockpit Area	12
Engines	13
Livewell	13
Engines Up	13
Underwater Lights	13
CONTACTS	14
Contact details	14
Telephones	14
Office hours	14
Address	14

# SPECIFICATIONS

# Overview

Loaded Edgewater 245CC featuring twin Yamaha 150's with under 400 hours, two tone navy hull with white bottom, white powdercoat option, Garmin touch screen MFD, great sound system, underwater lights, individual helm and seat canvas, forward cocktail and sun bed table, underwater lights, and much much more. Every option you need for fishing and family fun including a hide away aluminum ski pylon. Always kept out of the water and no bottom paint.

## **Basic Information**

Category: Center Console

Year Built: 2015

Model Year: 2015

Country: United States

### **Dimensions**

LOA: 24' 0" (7.32m)LOD: 24' 6" (7.47m)Beam: 8' 6" (2.59m)Min Draft: 1' 9" (0.53m)Max Draft: 1' 9" (0.53m)Clearance: 8' 6" (2.59m)

# Speed, Capacities and Weight

Displacement: 3500 Pounds

Fuel Capacity: 150 Gallons

## Hull and Deck Information

Hull Material: Fiberglass

Hull Configuration: Deep Vee

Hull Color: Blue/White

# **Engine Information**

Manufacturer: Yamaha

Model: F150XA

Engine Type: Outboard

Fuel Type: Gas/Petrol

# **DETAILED INFORMATION**

## **Manufacturer Description**

With its deep V hull, the 245CC is ready, willing and able. It's unsinkable, with all composite construction, roomy cockpit and a trailerable beam. Hook her up and hit the seas with this deep v hull boat. Safety-minded family boaters and avid anglers will love this boat's deep v hull, perfect for those choppy seas. Mix the comfort features of the 228CC with the looks and offshore capabilities of our 268CC and the result is a deep v hull boat of unmistakable distinction.

# **Original and Optional Equipment**

#### HULL COLORS

• Midnight Blue Hull Sides (Dark) w/ White Bottom

#### HARDWARE

- Stainless Steel Bow and Stern Eyes (3)
- Welded 316L Stainless Steel Recessed Bow Rail
- Stainless Steel Gunwale Mounted Rod Holders (4)
- 8" Stainless Steel Cleats (6)
- Removable Armstrong Transom Boarding Ladder
- Walk-thru Transom Door w/ SS Latch
- Fire Extinguishers (2)

#### **CONSOLE & TOP**

- Fiberglass Hardtop w/ Rod Holders (4), LED Spreader Lights (2) & PFD Storage Bag
- Walk-in Console w/ Fiberglass Liner
- 3/8" Clear Acrylic Windshield
- Deluxe Stainless Steel Steering Wheel w/ Power Knob
- Hydraulic Seastar® Steering w/ Tilt Helm
- Console Switch Panel, Circuit breakers & 12V Outlet
- Ritchie Compass
- Stainless Steel Drink Holders on Console (2)
- Stainless Steel Cockpit Toe Rails (2)
- Raw Water Washdown Outlet
- Fresh Water Shower w/ 19 Gallon Reservoir

#### ELECTRICAL SYSTEM

• LED Cockpit/Livewell Lighting

- LED Navigation Lights
- Underwater Blue LED Lights (2)
- 1250 GPH Auto/Manual Bilge Pump (1)
- Waterproof Electrical Connectors & Tin Plated Copper Wiring
- Battery Selector Switch & Wiring for Dual Batteries
- Lenco® Recessed Electric Trim Tabs w/ Indicators
- ProMariner 3- bank battery charger/tender and shore connection installed by EdgeWater

#### SEATING & STORAGE

- Heavy-Duty Marine Grade UV Resistant Vinyl Upholstery
- U-Shaped Bow Lounge w/ Backrest Bolster Cushions
- Bow Filler w/ Cushions and Table Leg
- Folding Aluminum Seat in Front of Console w/ Backrest
- Folding Removable Stern Seat
- 28 Gallon Transom Baitwell
- Under Gunwale Rod Racks
- Aluminum Leaning Post w/ Backrest, Rod Holders (4)
- Insulated 180QT In-Floor Fishboxes w/ Pumpout (2)

#### **ANCHOR SYSTEM**

- Bow Anchor Locker w/ Overboard Drain
- SS Anchor Roller w/ 8" SS Cleat & Anchor Retainer
- SS Lewmar V700 Electric Anchor Windlass w/ 200' Rode-15' Chain
- SS Lewmar Anchor

#### **TOPS & COVERS**

- White Powdercoating for T-Top or Hardtop
- Radar Plate for T-Top or Hardtop
- Console Cover (canvas) and Helm Seat Cover (canvas) 2 pieces total
- Custom Clear Livewell lid w/ Friction Hinges

#### ENGINES

• Yamaha Twin F150 Four Stroke w/ SS Props, Fuel/Water Separator (2) Group 29 Battery & Tray (2), Digital Tachs (2) (w/ Engine Trim, Hours, Trip & Warning Lights), Digital Speedo (w/ Fuel Level, Trip, Time, Volts & Low Fuel/Volt Alarms)

#### ACCESSORIES

- Folding Removable Stern Seat Backrest
- Additional Transom SS Flush Rod Holders (3)
- Electric Head w/ Integral Holding Tank, Overboard Discharge & Pumpout \*\*NEVER

USED\*\*

- Tackle Box w/ 2 Trays Gunwale Sides (Port or Starboard)
- 8" Stainless Steel Flush Pull-Up Cleats
- Battery Charger Package w/ 115V Power Inlet (3 Bank)
- White Powder-Coating for Leaning Post, Bow Rail & Toe Rails
- Heavy Duty White Rubrail w/ Stainless Steel Insert
- Stainless Steel 22LB Anchor w/ Swivel
- Hide away Aluminum Ski Pylon
- Custom Starboard Prep Counter and Cup holders and cutouts, professionally designed, fabricated, and installed to rear of helm seat
- Custom Starboard Bait Cutting board, professionally designed & fabricated, clips on to rocket launchers on helm chair (no pics included)
- Bilge Indicator Light added to circuit panel, added small red light that turns on when bilge is in use

#### **ELECTRONICS**

- Electronics/Instrument Box for T-Top or Hardtop (e-box) installed by EdgeWater
- Garmin 7612 xsv with transducer
- E-box Puck Lights for console/helm down firing, 3-way (blue, white, red), professionally installed
- Standard Horizon GX2200 VHF professionally installed by EdgeWater in Ebox
- Shakespeare VHF Antenna (8 ft)

#### STEREO

- All professionally wired & installed
- WetSounds WS 420 SQ (equalizer) on dash under wheel, professionally installed/wired
- Fusion Head Unit (750)
- Fusion Uni-Dock waterproof and wired
- Fusion Marine Remote MS-NRX300 installed on console, right side
- Upgraded ALL speaker wire to Wetsounds

# Exclusions

Owner's personal belongings.


# Disclaimer

The Company offers the details of this vessel or yacht in good faith but cannot guarantee or warrant the accuracy of this information nor warrant the condition of the vessel. A buyer should instruct his representatives, agents, or his surveyors, to investigate such details as the buyer desires validated. This vessel or yacht is offered subject to prior sale, price change, or withdrawal without notice.


#### Page **10** of **14**

# PHOTOS


On Lift




#### Running




#### **Helm Cover**




Helm







#### Helm Cover




#### Helm




#### Helm










#### **Overhead Box**




#### Anchor







#### Switches




### Hardtop




## **Bow Seating**











#### **Helm Seats**




## Helm Seats




#### **Back of Helm Seat**




#### **Rod Holders**



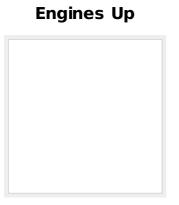
### Cockpit Area




## Engines



### **Underwater Lights**





#### Livewell

#### Page **14** of **14**

# CONTACTS

Andrey Shestakov, leading yacht broker of the sales department of Shestakov Yacht Sales Inc. Shestakov Yacht Sales Inc., the official representative of the Miami/Fort Lauderdale FL headquarters.

# **Contact details**

Email: andrey@shestakovyachtsales.com Web: shestakovyachtsales.com/en/

## Telephones

USA: +1(954)274-4435

## **Office hours**

Monday - Saturday: 9:00 - 21:00 EDT

Sunday: closed

# Address



Harbour Towne Marina, 850 NE 3rd St, STE 213, Dania, FL 33004