

LA LINDA — AZIMUT

Builder: <u>AZIMUT</u>

Year Built: 2011

Model: Motor Yacht

Price: PRICE ON APPLICATION

Location: United States

LOA: 70' 0" (21.34m) Beam: 18' 3" (5.56m) Max Draft: 5' 4" (1.63m) Cruise Speed: 28 Kts. (32 MPH) Max Speed: 33 Kts. (38 MPH)

Our experienced yacht broker, Andrey Shestakov, will help you choose and buy a yacht that best suits your needs **La Linda** — **AZIMUT** from **our catalogue**. Presently, at **Shestakov Yacht Sales Inc.**, we have a wide variety of yachts available on **our sale's list**. We also work in close contact with all the big **yacht manufacturers** from all over the world.

If you would like to buy a yacht La Linda — AZIMUT or would like help answering any questions concerning purchasing, selling or chartering a yacht, please call +1(954)274-4435

TABLE OF CONTENTS

TABLE OF CONTENTS	2
SPECIFICATIONS	6
Overview	6
Basic Information	7
Dimensions	7
Speed, Capacities and Weight	7
Accommodations	7
Hull and Deck Information	8
Engine Information	8
DETAILED INFORMATION	9
Saloon	9
Dinette	9
Galley	9
Wheelhouse/Lower Helm Station	10
Master Stateroom Suite	10
En Suite Master Head	11
VIP Guest Stateroom Forward	11
En Suite VIP Head	12
Guest Stateroom - Starboard Side	12
En Suite Guest Head	13
Guest Stateroom - Port Side	13
Guest/Day Head	13
Crew Quarters	14
Crew Cabin	14
Crew Head	14
Electronics and Navigation Equipment	15
Flybridge	15
Fybridge/Upper Helm Station	16

Deck and Cockpit Equipment and Features	16
Mechanical Equipment and Engine Details	18
Exclusions	19
Disclaimer	19
PHOTOS	20
Profile	20
Helm station	20
Helm station	20
Helm station	21
Saloon	21
Galley	22
Stateroom	22
Stateroom	22
Stateroom	22
Head	22

Head	23
Head	23
Stateroom	23
Stateroom	23
Stateroom	23
Head	23
Head	23
Stateroom	23
Stateroom	24
Head	24
Stern	24
Stern	24
Stern	24
Starboard side	24
Bow	24
Bow	24
Helm station	25
Flybridge	25
Engine room	25
Engine room	26
Engine room	26
CONTACTS	27
Contact details	27
Telephones	27

Office hours	27
Address	27

SPECIFICATIONS

Overview

70' Azimut 2011 - Full options and stabilized.

Open to trade-ins. Financing is available.

Accommodations Overview

European style and designer flare are prevalent throughout this interior with a (4) Stateroom / (4) Head layout, which comfortably sleeps (8) guests plus crew.

All staterooms are located on the lower deck. The amidship master stateroom suite has a sitting area and a private en-suite head. The forward VIP guest stateroom has its own private head, as does the starboard guest stateroom. The port guest stateroom has a private access to the guest/day head. Separate quarters for the crew are aft. The main deck includes large a large salon and dinette complimented by a gourmet galley. The wheelhouse on the main deck has a lower helm station.

Summary of Featured Equipment:

- Horizon water maker.
- (2) Seakeeper, active gyro computerized stabilizers.
- Zenta joystick controller for engines and bow and stern thrusters.
- Side boarding gates.
- (2) Kohler 20kW generators.
- Retractable sunroof.
- Electric sliding window in the wheelhouse.
- Cockpit windlasses.
- Teak side decks.
- Teak on the flybridge.
- Underwater lights.
- M7 KVH satellite TV.
- Twin Raymarine 15" G Series electronics at both helm stations.
- Twin thrusters (bow and stern).
- Rear aft cameras integrated with Raymarine G-15 screens.
- Bose Surround Sound System.
- Galley dishwasher
- Flat-screen TVs in salon and every stateroom.
- Decapé oak wood designer interior.

Basic Information

Category: Motor Yacht

Model Year: 2011

Country: United States

Dimensions

LOA: 70' 0" (21.34m)

Max Draft: 5' 4" (1.63m)

Speed, Capacities and Weight

Cruise Speed: 28 Kts. (32 MPH)	Max Speed: 33 Kts. (38 MPH)
Displacement: 99693 Pounds	Water Capacity: 317 Gallons
Holding Tank: 119 Gallons	Fuel Capacity: 1268 Gallons

Accommodations

Total Cabins: 4	Total Berths: 6
Sleeps: 8	Total Heads: 4
Captain Cabin: True	Crew Cabin: 2
Crew Berths: 2	Crew Sleeps: 2

Sub Category: Flybridge

Year Built: 2011

Beam: 18' 3" (5.56m)

Crew Heads: 1

Hull and Deck Information

Hull Material: Fiberglass

Hull Color: White

Engine Information

Engines: 2

Manufacturer: MAN

Model: 1360

Engine Type: Inboard

Fuel Type: Diesel

DETAILED INFORMATION

Saloon

Large open Salon is on Main Deck with (2) stainless steel and glass stacking entrance doors from Cockpit.

- Custom seating configuration with (2) fixed facing leather sofas with backrests and drawer storage in base.
- Starboard side electric leather backrest raises to make full large U-shaped seating area when ottomans are set side-by-side below backrest.
- Accent pillows.
- Port side Entertainment Center with full Bose Surround Sound System, speakers and large Samsung flat-screen TV housed in cabinet and raises for viewing with touch of a button.
- Decapé oak wood furniture.
- (12) Halogen ceiling spot lights with dimmers.
- A/C controls.
- Custom horizontal electric-controlled designer window coverings.
- Steps up to Dinette.
- Fusion MS-NR-X200i salon control radio
- Samsung Blu-Ray Disc
- U-Line Ice Maker
- Glass storage

Dinette

Dinette is on Main Deck to port forward of Salon.

- Large oak-trimmed dining table.
- Wrap-around leather seating plus (3) armless dining chairs.
- Pass-through to Galley.
- Ceiling spotlights.
- Custom horizontal electric-controlled designer window coverings.
- Wood floor

Galley

Galley is on the Main Deck to starboard forward of Salon.

• Waeco refrigerator with separate upper freezer with Decapé oak wood door coverings.

- Kenyon (4) burner glass ceramic stove top with stainless steel railings.
- Retractable stainless steel cooker hood with ventilators.
- Daewoo stainless steel built-in microwave oven / grill.
- Optional Candy dishwasher.
- Dark marble countertops.
- (2) Stainless steel sinks.
- Faucet.
- Decapé oak wood storage cabinetry and drawers.
- Wood flooring.
- Pass-through to Dinette.

Wheelhouse/Lower Helm Station

The Wheelhouse is located on the Main Deck forward to port.

- Dual leather electrically adjustable Captains' Helm seats with footrests.
- Adjustable steering wheel in stainless steel and cherry wood.
- Lower Helm Station.
- Peaks and handrails.
- Halogen spot lighting with dimmers.
- Port side opening window.
- Direct access door to starboard side walkway.
- Stairway to Lower Deck.
- Wood floor

Master Stateroom Suite

The Master Suite is located on the Lower Deck, full-beam amidships, with private ensuite Master Head with separate shower.

- Walk-around marine queen bed with mattress, pillows and bedspread.
- Accent pillows.
- Leather designer headboard with mirrored trim.
- Raised sitting area with leather seating and oak-trimmed table to starboard.
- Decapé oak wood furniture.
- Walk-in wardrobe with hanging space, drawers, shelves, cabinets and portal with wooden blinds.
- Chest of drawers to port.
- Chest of drawers to starboard across from door.
- Chest of drawers below TV.
- Vanity unit.
- Reading lights with shades.
- Samsung LED flat-screen TV.

- Bose sound system w/speakers.
- (12) Halogen ceiling spot lights throughout Suite with dimmers.
- (4) Portals ((2) each port and starboard).
- (8) Windows ((4) each port and starboard).
- A/C controls.
- Carpeted flooring.
- Hoover washer/dryer in companionway built into cabinet before Suite entrance.
- Privacy door.

En Suite Master Head

- TECMA fresh water marine toilet.
- Vanity with light marble countertop, (2) side-by-side sinks and storage cabinets below.
- (2) Chrome faucets.
- Integrated mixer tap with thermostatic function.
- (2) Mirrored cabinets over sink area.
- Wooden flooring.
- Designer wall lighting.
- AC Outlet.
- Spot lighting.
- (1) Portal with wooden blind.
- Air extractor.
- Separate stall shower with shower wand, built-in integrated shelves with stainless steel rails, light marble tray and black and clear glass shower door.
- Privacy door from Master Stateroom.

VIP Guest Stateroom Forward

The VIP Stateroom is on the Lower Deck forward with private en-suite VIP Guest Head with separate shower.

- Centerline raised marine queen bed with mattress, pillows and bedspread.
- Accent pillows.
- Leather designer headboard with mirrored trim.
- Built-in nightstands port and starboard.
- (1) Large drawer under the bed.
- Decapé oak wood furniture.
- (1) Wardrobe to port.
- Port and starboard upper storage cabinetry.
- Chest of drawers.

- (1) Mirror.
- Reading lights with shades.
- (8) Halogen ceiling spot lights with dimmers.
- A/C controls.
- (2) Portals ((1) each port and starboard).
- (6) Windows ((3) each port and starboard).
- Designer window shades.
- Samsung LED mounted flat-screen TV.
- Carpeted flooring.
- Built-in escape hatch over the bed with screens and shade.
- Privacy door.

En Suite VIP Head

- TECMA fresh water marine toilet.
- Vanity with light marble countertop, sink and chrome faucet.
- Integrated mixer tap with thermostatic function.
- (1) Wall storage cabinet.
- Mirrored cabinet above sink with built-in LED lights in mirror.
- Wooden flooring.
- (3) Halogen ceiling spot lights.
- Alcove with shelf and (1) opening portal with wooden blinds.
- Air extractor.
- Separate stall shower with shower wand and circular glass door.
- Privacy door from VIP Guest Stateroom.

Guest Stateroom - Starboard Side

The starboard side Guest Stateroom is on the Lower Deck with private en-suite Guest Head with separate shower.

- (2) Side-by-side single berths with mattresses, pillows and bedspreads.
- Accent pillows.
- Built-in center nightstand.
- Leather designer headboard with mirrored trim.
- Under bed lighting.
- Large closet.
- Decapé oak wood furniture.
- Wooden facing on bulwark.
- (4) Halogen ceiling spot lights.
- A/C controls.
- (2) Designer wall-mounted lights.

- Designer window shades.
- Samsung LED flat-screen TV.
- Carpeted flooring.
- Privacy door.

En Suite Guest Head

- TECMA fresh water marine toilet.
- Vanity with light marble countertop, sink and chrome faucet.
- Integrated mixer tap with thermostatic function.
- (1) Wall storage cabinet.
- Angled mirrors above sink.
- Wooden flooring.
- Halogen ceiling spot lights.
- (1) Portal with wooden blinds.
- Air extractor.
- Separate stall shower with shower wand and circular glass door.
- Privacy door from the starboard side Guest Stateroom

Guest Stateroom - Port Side

The Port side Guest Stateroom is on the Lower Deck and has private access to the port side Guest Head.

- (2) Side-by-side single berths with mattresses, pillows and bedspreads.
- Accent pillows.
- Built-in center nightstand.
- Leather designer headboard with mirrored trim.
- Closet.
- Decapé oak wood furniture.
- Wooden facing on bulwark.
- (4) Halogen ceiling spot lights.
- (2) Designer wall-mounted lights.
- (1) Portal.
- Designer window shades.
- Samsung LED flat-screen TV.
- A/C controls.
- Carpeted flooring.
- Privacy door.

Guest/Day Head

Direct access from the port side Guest Stateroom and the companionway.

- TECMA fresh water marine toilet.
- Vanity with light marble countertop, sink and chrome faucet.
- Integrated mixer tap with thermostatic function.
- (1) Wall storage cabinet.
- Angled mirrors above sink.
- Wooden flooring.
- (3) Halogen ceiling spot lights.
- (1) Portal with wooden blinds.
- Air extractor.
- Separate stall shower with shower wand and circular glass door.
- Privacy door from the port side Guest Stateroom and one from the companionway.

Crew Quarters

The Crew Quarters consists of (2) Cabins located aft on the Lower Deck, separated from the Master and Guest Staterooms by the Engine Room. Access to Crew Quarters and Engine Room from either the Cockpit Deck or transom doorway on swim platform. Cabins have access to the common/ storage room. CAPTAIN'S CABIN

- (1) Single 1m wide berth with quilt and pillows.
- (1) Fording coffee table.
- (2) Storage units.
- Decapé oak wood furniture.
- Samsung TV
- A/C controls.
- Privacy door.

Crew Cabin

- (1) Raised single berth
- (1) Storage unit.
- A/C controls.

Crew Head

- Access from the Crew Cabins.
- TECMA fresh water marine toilet.
- GRP countertop with circular stainless steel sink and chrome faucet.
- Integrated mixer tap with thermostatic function.

• Shower with thermostatic mixer.

Electronics and Navigation Equipment

WHEELHOUSE / LOWER HELM STATION

- Raymarine G Series 15" Screen/ Color Chart Plotter/ Color Radar/ Color GPS/ Color Depth and Built-in Cameras for aft.
- Raymarine ST60 Tridata Temp/ Depth/ Speed.
- Raymarine ST6002 Auto Pilot.
- Raymarine VHF
- Zenta Joystick Docking System.
- Twin MAN MMDCCLC6.3 Engine Diagnostic System.
- Azimut Motronica Control System.
- (2) Seakeeper, Active Gyro Computerized Stabilizers.
- Joystick Wiper Controls.
- Multitask Alarm LEDs for: bow bilge, engine bilge, helm compartment bilge, high grey water level, high black water level, filters, navigation lights, shore sockets, low battery voltage, engine room fans, low diesel fuel level.
- Manual depth light.
- Remote controlled light.
- Ritchie compass.
- Electric panel.
- Controls for activation of: bow anchor winch, navigation lights, bow and stern thruster, windshield wiper and washer, trim tabs, fire fighting pump.
- Engine ignition (synchronism function).
- Trim tabs control Engine electronic remote controls (levers).
- MAN Engine Diagnostics display for each engine includes: rev. counter, hour counter steering wheel/ rudder, engine pressure gauges, marine gear pressure gauges, ammeter, marine gear thermometers, engine thermometers.
- Alarm indicator.
- Fuel tank level indicator.
- Water tank level indicator.
- Grey water tank drainage.

Flybridge

Flybridge is accessed from the Cockpit via stairway with teak covered steps.

- Hinged opening with aluminum and Plexiglas deck hatch.
- Retractable hard top.

- Aft lights on Flybridge overhead arch.
- Plexiglas windshield with stainless steel frame.
- Helm Station.
- Height adjustable aluminum steering wheel.
- Captain / companion seating.
- Starboard side wrap-around seating aft.
- Teak table for (10).
- Full sun lounging cushion forward of Helm.
- Wet bar to port with sink, refrigerator, BBQ grill, ice maker.
- Teak deck sole.
- JL Audio Waterproof speakers.
- (3) Aft lounge chair
- Arimar life-raft
- Raymarine HD Digital radar
- M7 Tracvision KVH SAT TV

Fybridge/Upper Helm Station

- Raymarine G Series 15" Screen/ Color Chart Plotter/ Color Radar/ Color GPS/ Color Depth and Built-in Cameras for aft.
- Raymarine ST60 Tridata Temp/ Depth/ Speed.
- Raymarine ST6002 Auto Pilot.
- Zenta Joystick Docking System.
- Twin MAN MMDCCLC6.3 Engine Diagnostic System.
- MAN Engine control instrumentation: engine ignition, rev. counter/hour counter, engine pressure gauges, marine gear pressure gauges, ammeters / voltage meters, engine thermometers, marine gear thermometers, alarm LEDs.
- Engine electronic remote controls throttles.
- Cigarette lighter plug.
- Trim tab controls and indicators .
- Engine and marine gear instrumentation.
- Quick chain counter
- Horn and navigation light controls.
- Steering wheel control.
- Electric searchlight control.
- Raymarine VHF
- Sea-Fire shotdown system
- Fusion MS-UD750
- Fusion Ipod system

Deck and Cockpit Equipment and Features

- Extra-thick tempered glass windows, bonded into structure without metal frames.
- Electric windows on the port side (Wheelhouse /Lower Helm Station).
- Salon access from Cockpit with (2) stainless steel and glass stacking doors.
- (2) Optional Cockpit side boarding doors port and starboard built into bulwark.
- Steps leading from swim platform to Cockpit.
- Port and starboard access gates to the Cockpit from the swim platform or the passerelle/ gangway.
- OPACMARE Passerelle: Electro-hydraulic, retracting (3) meters long gangway (150 kg maximum lifting capacity.
- L-shaped Cockpit aft seating.
- Large teak Cockpit table.
- Cockpit teak decking.
- (9) Cockpit overhead lights
- Cockpit overhead JL Audio speakers
- Teak-faced hydraulic swim platform with 550kg capacity with space for tender or jetski .
- Underwater swim platform lighting.
- Rear transom entrance door to Engine Room and Crews' quarters at swim platform.
- Stainless steel pulpit and rails.
- Stainless steel rub rail.
- Fuel and water fillers on the side walkways.
- Black water tank discharge outlet on the side walkways.
- (2) Quick Optional electric warping Cockpit winches ((1) each port and starboard).
- (2) Cleats, amidships, port and starboard.
- Side peaks and compartments (under the cleats).
- Teak facing on the walkways.
- (2) Fore windshield wipers.
- (2) Fore deck handrail bars, sunbathing cushions and cup holders for sun lounging.
- Anchor peak with drainage and fender compartment.
- (2) Stainless steel fairleads ((1) each port and starboard).
- Lofrans 2500W anchor windlass.
- Anchor windlass bow controls.
- Custom stainless steel anchor.
- Anchor chain:
- Chain washdown.
- Anchor chain compartment.
- Hawse hole (anchor passage at stern).
- (2) Stainless steel cleats (one on each bulkhead).
- Deck hatch.
- Stern cleats.
- Shore water plug.
- Shower with hot and cold water mixer.

- Manual swim ladder.
- Bow JL Audio speakers

Mechanical Equipment and Engine Details

The Engine Room is accessed from the Crew Quarters and transom door.

- Twin MAN V12 1360 hp with 1061 hours.
- (2) Kohler 20kW generators
- (2) Seakeeper, Gyro Stabilizers.
- CruiseAir air conditioning system
- (2) 634 gal each with total of 1268 Gls . Connected stainless steel fuel tanks in the Engine Room.
- Double filters for main engines.
- Trim tabs.
- Genndenning Cable Master
- Water/fumes separator with side exhaust for generator.
- Cooling bilge system pump.
- (1) SEAFIRE FD-1300M canister FM-200
- Engine Room ventilation/air extraction guaranteed by (2) fans and (2) extractors.
- (1) Hydraulic pump on the starboard engine for the steering gear.
- (1) 24V Electro-hydraulic pump for the trim tabs.
- (1) 24V Electro-hydraulic pump for gangway and swim platform.
- (1) 24V Electro-hydraulic pump for davit.
- (1) 24V Pump for engine and generator oil change.

Exclusions


Owner's personal belongings.

Disclaimer


The Company offers the details of this vessel or yacht in good faith but cannot guarantee or warrant the accuracy of this information nor warrant the condition of the vessel. A buyer should instruct his representatives, agents, or his surveyors, to investigate such details as the buyer desires validated. This vessel or yacht is offered subject to prior sale, price change, or withdrawal without notice.

PHOTOS







Profile




Profile




Helm station




Profile




Profile



Profile




Helm station




Helm station






Saloon




Saloon




Saloon




Saloon



Saloon




Saloon






Galley



Galley

Galley




Stateroom




Stateroom




Stateroom




Head






Stateroom




Stateroom




Head




Stateroom



Head



Stateroom






Stern



Head


Stern




Stern




Bow




Starboard side




Bow




Helm station




Flybridge



Flybridge




Flybridge




Flybridge




Flybridge




Flybridge




Engine room



Engine room



Engine room



CONTACTS

Andrey Shestakov, leading yacht broker of the sales department of Shestakov Yacht Sales Inc. Shestakov Yacht Sales Inc., the official representative of the Miami/Fort Lauderdale FL headquarters.

Contact details

Email: andrey@shestakovyachtsales.com Web: shestakovyachtsales.com/en/

Telephones

USA: +1(954)274-4435

Office hours

Monday - Saturday: 9:00 - 21:00 EDT

Sunday: closed

Address



Harbour Towne Marina, 850 NE 3rd St, STE 213, Dania, FL 33004