

DEA — SUNSEEKER

Builder: SUNSEEKER

Year Built: 2007

Model: Motor Yacht

Price: PRICE ON APPLICATION

Location: Montenegro

LOA: 62' 0" (18.90m) Beam: 16' 5" (5.00m) Max Draft: 5' 1" (1.55m) Cruise Speed: 23 Kts. (26 MPH) Max Speed: 37 Kts. (43 MPH)

Our experienced yacht broker, Andrey Shestakov, will help you choose and buy a yacht that best suits your needs **DEA** — **SUNSEEKER** from **our catalogue**. Presently, at **Shestakov Yacht Sales Inc.**, we have a wide variety of yachts available on **our sale's list**. We also work in close contact with all the big **yacht manufacturers** from all over the world.

If you would like to buy a yacht **DEA** — **SUNSEEKER** or would like help answering any questions concerning purchasing, selling or chartering a yacht, please call **+1(954)274-4435**

TABLE OF CONTENTS

TABLE OF CONTENTS	2
SPECIFICATIONS	4
Overview	4
Basic Information	4
Dimensions	4
Speed, Capacities and Weight	5
Accommodations	5
Hull and Deck Information	5
Engine Information	5
DETAILED INFORMATION	6
Overview	6
Principal Features	8
Extras	8
Cockpit	9
Deck Salon	9
Lower Salon	10
Galley	10
Master	11
VIP	11
Guest Cabin	12
Crew	12
Electronics	12
Hull & Deck	13
Swim Platform	13
Engines	14
Speed/RPM	15
Exclusions	15
Disclaimer	15

РНОТОЅ	17
CONTACTS	20
Contact details	20
Telephones	20
Office hours	20
Address	20

SPECIFICATIONS

Overview

ALL SERIOUS OFFERS WELCOME

DEA is the most customized & upgraded Sunseeker Predator 62 on the Market

Available Now for an Excellent Price!!!

Ready to Be Delivered Anywhere

IN EXCELLENT CONDITION!! READY FOR THE SEASON!!

MAJOR REFIT IN 2016!!

BRAND NEW UPGRADED MAN ENGINES w/2112 HP AND ONLY 105 HOURS

Basic Information

Category: Motor Yacht

Sub Category: Cruiser

Model Year: 2007

Year Built: 2007

Country: Montenegro

Dimensions

LOA: 62' 0" (18.90m)

LWL: 48' 2" (14.68m)

LOD: 62' 8" (19.10m)

Beam: 16' 5" (5.00m)

Max Draft: 5' 1" (1.55m)

MFG Length: 64' 6" (19.66m)

Speed, Capacities and Weight

Cruise Speed: 23 Kts. (26 MPH)	Cruise Speed Range: 370
Max Speed: 37 Kts. (43 MPH)	Displacement: 63800 Pounds
Water Capacity: 185 Gallons	Fuel Capacity: 792 Gallons

Accommodations

Total Cabins: 3

Total Heads: 2

Hull and Deck Information

Hull Material: Fiberglass

Hull Configuration: Deep Vee

Hull Finish: Aluminum

Engine Informatio	n
Engines: 2	Manufacturer: MAN
Model : D2840 LE403	Engine Type: Inboard
Fuel Type: Diesel	

DETAILED INFORMATION

Overview

Designed to offer flexible space inside and out. Refitted with the Best Materials up to the Highest Standards, you will enjoy every minute on board in Class and Style with a Stunning Performance.

A sliding hard top over the main deck salon adds versatility while two double cabins and one twin make this a superb boat to share with family and friends. Comes with the Upgraded crew cabin.

Sleek Styling, Superb Handling, impressive Speeds and Luxurious Custom Interior.

Every Detail has been given full attention on **Dea**. Comfortable Accommodations in 3 Spacious Staterooms, Elegant Upper Salon opening onto an expansive aft deck, This yacht is a Head Turner.

Daily Maintanance since Day One, Very Low hours and loaded with factory-installed options and Upgrades, *Dea* delivers and Performs!!!

HIGHLIGHTS:

- COMPLETE REFIT !!! (2016)
- BRAND NEW UPGRADED MAN ENGINES WITH 2112 HP AND ONLY 80 HOURS (2016)
- NEW SHAFTS (2016)
- NEW TUNED PROPELLERS TO THE 1100 HP ENGINES (2016)
- NEW DRIPLESS BEARINGS (2016)
- NEW CUTLASS (2016)
- NEWER FURONO ELECTRONICS w MONITORING (2016)
- NEW OIL TRANSFER SYSTEM FOR EACH ENGINE
- NEW CAMERAS FOR AFT SECTION, EACH ENGINE
- ALL COMPLETE HELM MONITORING
- NEW WATER SYSTEM (2016)
- NEW WATER HOSES AND NEW PLUMBING (2016)

- NEW TOILETS (2016)
- NEW AIR CONDITION IN MASTER (2016)
- HELM STATION IS EQUIPPED WITH AIR CONDITION
- NEW CARPETS COMPLETELY (2016)
- NEW ALCANTARA PANELS / HEADLINERS / OVERHEADS (2016)
- COMPLETE WOOD FLOOR UNDERNEATH AS WELL
- HEADS IN WHITE MARBLE (2016)
- NEW HYDRAULIC SYSTEM ON SWIMPLATFORM (2016)

- HYDRAULIC PASSAREL BESENZONI MANUAL & AUTOMATIC REMOTE CONTROL

- BRAND NEW INTERIOR (2016)
- BRAND NEW ALCANTARA (2016)
- BRAND NEW MARBLE AND WOOD (2016)
- UPGRADED KOHLER GENERATOR 13KW (2016) ONLY 140 HOURS
- TENDER IDEAMAR WITH SUZUKI 6HP OUTBOARD MOTOR (2016)
- BRAND NEW ELECTRIC ANCHOR WINCH (2016)
- BRAND NEW AIR CONDITION SYSTEMS 33.000 BTU's (2016)
- BRAND NEW BATTERY CHARGER QUICKSILVER (2016)
- BRAND NEW TV's 4 x FLATSCREEN (2016)
- COMPLETE DIVING KIT
- HARDTOP SUNROOF (REMOTE CONTROLLED)
- UNDERWATER LIGHTS 4 X WHITE
- NEW HULL PAINT (2016)
- NEW BOTTOM PAINT AND BARRIER CODE (2016)
- NEW LIFE RAFT FOR 12 PERSONS (2016)
- NEW ANCHOR CHAIN 150 FT (2016)

- NEW CUSHIONS (2016)
- NEW WET BAR REFRIGERATOR
- NEW BOW AND STERN ELECTRIC THRUSTER (2016)

THIS BEAUTIFUL BOAT HAS BEEN MAINTAINED ON A DAILY BASIS SINCE DAY ONE WITH AN OPEN CHECK BOOK AND IT SHOWS AND YOU BE ABLE TO FEEL & ENJOY IT !!!

READY TO BE DELIVERED ANYWHERE!!!

Principal Features

- Electric winch with deck and cockpit controls
- Hot and cold swimming shower
- Swimming ladder
- Full wet bar with ice maker, griddle, cool box and sink with hot and cold water
- Foot level courtesy lighting
- Radar, autopilot, electronic speedlog depth sounder, and VHF radio
- Hydraulic power steering
- Trim tabs
- Stainless steel sliding doors to cockpit
- Flatscreen televisions in all cabins
- Hi-fi DVD/CD surround system
- CD player for cockpit
- Ceramic hob
- Electric refrigerator and freezer
- Microwave/Grill
- Vacuum toilets and holding tank
- Hot and cold water system
- Automatic Fire Suppression System
- Automatic fire extinguishers
- Automatic bilge pumps
- AC shorepower/battery charger
- Slow speed generator with silent exhaust
- Fresh-water marina connection
- Teak bathing platform and steps
- Hydraulic lifting platform
- Antifouling

Extras

- 3 x Air conditioning BRAND NEW 2016 (33.000 BTU)
- UPGRADED Generator Kohler 13KW BRAND NEW (2016)
- TEAK Cockpit
- TEAK Deck Saloon
- Bow Thruster BRAND NEW 2016
- Stern Thruster BRAND NEW 2016
- Single Berth Crew Cabin with Toilet
- Tender IdeaMar BRAND NEW (2016)
- Suzuki Outboard 6Hp BRAND NEW (2016)
- BRAND NEW BIMINI (2016)

Cockpit

- BRAND NEW Cushions
- Electric Cockpit Aft Awning by Sunsetter
- Teak deck
- Hydraulic High Gloss Table (Upgrade)
- Cockpit speakers
- Wetbar w/sink hot and cold water, cool box, ice maker, bottle locker and griddle
- Electric BBQ Grill Gaggenau lava coal
- Upholstered seating around table and convertible sunbather w/Cockpit seat covers (custom)
- Overhead cockpit lights
- LED Courtesy deck lights
- Engine room access hatch
- Boat hook

Deck Salon

- BRAND NEW INTERIOR
- Large U-settee w/folding table
- Storage below settee

- Custom Flatscreen 32" swing out and extension arm - Bose Surround 10 Speaker system

- Teak deck salon
- Stainless steel door to cokcpit
- Main control panel AC/DC
- Generator controls
- Double AC Socket
- High gloss Maple Wood finish

Lower Salon

- BRAND NEW INTERIOR (2016)
- Dining area w/table
- Flatscreen TV
- CD Stereo
- Loads of Storage beneath seats
- Overhead cupboards
- Opening portals w/screens and curtain
- Halogen overhead lighting 24v
- Double AC Socket
- Scatter cushions

Galley

- Stainless Steel Deep Washing Sink and drainer
- 3 burner Electric Stove
- Sub Zero Fridge/Freezer (Upgrade)
- Sharp Convectional Oven

- Toaster
- U-Line Wine Cooler
- TV Flat screen
- CD Stereo
- Hot and Cold Pressurized Water
- Cupboard and drawer storage
- Opening Portal w/screen
- First Aid Kit

Master

- Full beam, amidship
- King berth
- Flat Screen TV
- CD Stereo
- Cupboard & Drawer storage
- 2 x reading lights 24V
- Outboard shelving
- 2 x Nightstands
- Halogen overhead lights 24V
- 2 Large Opening & 4 x Fixed Portals w/screens and nets
- En Suite head w/shower

VIP

- Double berth w/storage below
- Drawer in base end
- 2 x Reading lights

- Outboard shelving, overhead bedside cupboards
- Hanging wardrobe and mirrored door
- Halogen overhead lights
- 2 x opening portholes w/screens and curtains
- Deck hatch w/screen
- Double AC Socket
- Private entry to head w/shower shared with guest cabin

Guest Cabin

- Over/under twin berths
- Flatscreen TV
- Alpine CD Stereo
- 2 X reading lights
- Drawer & outboard shelving
- Portal window w/screen and curtains
- Head w/shower shared w/forward cabin

Crew

- Conveniently located by entry to cockpit.
- Separate toilet.
- Overhead halogen lights & reading lights
- Fitted carpet

Electronics

- FURONO GPS/Sat Nav/ Radar/Autopilot
- FURONO NAVNET GPS/Nav/Radar

- FURONO Autopilot
- FURONO RD-30 Depth
- RAYMARINE VHF
- X2 3000 Watt Inverter / Charger with Helm Monitoring Remote Control System
- Sirius Radio & Weather Antenna
- KVH Satellite Broadband, Tracvision Sat Phone
- Transducer Sonar Depth Finder
- Wifi Rouge, AT&T, Verizon on board PC
- Remote Access Cameras int/ext
- Upgraded Bose Sound System
- Ipod in all Staterooms
- Remote Windlass Control

Hull & Deck

- Hand laid GRP (Balsa Cored Hulls)
- Gelcoat graphics
- Stainless steel fittings (8 x Stainless steel cleats)
- Lewmar windlass winch w/capstan both deck and helm controls
- Delta anchor w/45m chain (galvanized)
- Chain locker (fender storage)
- Fuel fillers Port and Starboard
- Fresh water filler
- IMCO Nav lights
- 2 x windshield wipers and washer

Swim Platform

- Hydraulic lifting platform w/tender storage
- Teak laid w/steps
- Fresh water marina connection
- Dockside AC Shore power connection
- Stainless steel swim ladder

Engines

Man's D2840 LE 403 is the new generation series of powerful and sophisticated diesel engines. The 1,056-horsepower engine boasts Electronic Diesel Control and supercharging.

MAN's target of 100 metric horsepower per cylinder across its complete marine range was fulfilled with the introduction of the D2840 LE 403 model.

It may appear that this model is the last one of the series to be uprated, whereas it is actually the first model of a new generation series. Producing 5 percent more power (104-horsepower per cylinder), than the rest of the engines in the series, it also premieres Electronic Diesel Control on a MAN marine engine.

The four-stroke marine diesel D2840 LE 403 model has a bore and stroke of 128 mm x 142 mm and two banks of five cylinders arranged in a 90-degree V, giving a total swept volume for the engine of 18.27 liters. The dry weight without transmission is 3,439 pounds (1560 kg). The twin turbochargers with Wastegate allow the boost pressure to become effective at a lower engine speed, while preventing over pressure at higher rpm. A two-stage intercooler ensures optimum intake air temperature at all times. Supply of fuel to a number of cylinders is suppressed during operation at low engine speeds or low load conditions to artificially increase loading of the working cylinders to ensure complete combustion.

The power output of the LE 403 at 1,035 horsepower is 28 percent more than its LE 401 predecessor rated at 809 horsepower, both at the same engine speed of 2,300 rpm. To achieve this substantial increase in output power, many changes were required. The more important modifications are:

New Pistons and design modifications to the combustion chamber

Enlarged Heat Exchanger Capacity, improved coolant

a two-part and enlarged intercooler

reinforced gear drive

Larger lubrication pump

Larger sea water pump

Mounting of the flywheel and vibration damper to the crankshaft received considerable attention as the subject of vibration is particularly relevant on a ten-cylinder engine.

Designated the BE1, the new MAN Electronic Diesel Control system is derived from its tried and tested automotive equipment monitoring both engine and (optional) gearbox. Should circumstances necessitate reducing engine power, it operates drectly on the mechanical Bosch RP48 injection pump unit. Sensors monitor the engine parameters of: engine rpm, oil pressure, coolant temperature and level, inlet air temperature, alternator output. Optional sensors monitor gearbox oil pressure and temperature, engine coolant flow, fuel pressure, and injection pipe leakage. Failures are announced by a horn sounding, and a flashing LED indicating which parameter is causing the problem. Simultaneously the engine rpm is reduced to a safe level.

The BE1 unit is pre-wired and consequently easy to install and does not require additional wiring between the engine room and control position. More than one control panel with indicating LED's can be fitted for example at the main steering position and flybridge. EDC will become standard equipment for all of the D 28 LE 4xx series engines.

Speed/RPM

21/22	KN	@	1800	RPM
-------	----	---	------	-----

- 23/25 KN @ 1900 RPM
- 27 KN @ 2000 RPM
- 35 KN @ 2300 RPM
- 37 KN @ 2450 RPM


Exclusions

Owner's personal belongings.


Disclaimer


The Company offers the details of this vessel or yacht in good faith but cannot guarantee or warrant the accuracy of this information nor warrant the condition of the vessel. A buyer should instruct his representatives, agents, or his surveyors, to investigate such details as the buyer desires validated. This vessel or yacht is offered subject to prior sale, price change, or withdrawal without notice.

PHOTOS









CONTACTS

Andrey Shestakov, leading yacht broker of the sales department of Shestakov Yacht Sales Inc. Shestakov Yacht Sales Inc., the official representative of the Miami/Fort Lauderdale FL headquarters.

Contact details

Email: andrey@shestakovyachtsales.com

Web: shestakovyachtsales.com/en/

Telephones

USA: +1(954)274-4435

Office hours

Monday - Saturday: 9:00 - 21:00 EDT

Sunday: closed

Address



Harbour Towne Marina, 850 NE 3rd St, STE 213, Dania, FL 33004