

CACHEE — CHRISTENSEN



Builder: CHRISTENSEN LOA: 124' 0" (37.80m)

Year Built: 1999 **Beam**: 27' 6" (8.38m)

Model: Motor Yacht Max Draft: 7' 2" (2.18m)

Price: PRICE ON APPLICATION Cruise Speed: 14 Kts. (16 MPH)

Location: United States **Max Speed**: 20 Kts. (23 MPH)

Our experienced yacht broker, Andrey Shestakov, will help you choose and buy a yacht that best suits your needs **CACHEE** — **CHRISTENSEN** from **our catalogue**. Presently, at **Shestakov Yacht Sales Inc.**, we have a wide variety of yachts available on **our sale's list**. We also work in close contact with all the big **yacht manufacturers** from all over the world.

If you would like to buy a yacht **CACHEE** — **CHRISTENSEN** or would like help answering any questions concerning purchasing, selling or chartering a yacht, please call **+1(954)274-4435**

CACHEE — CHRISTENSEN

TABLE OF CONTENTS

TABLE OF CONTENTS	2
SPECIFICATIONS	4
Overview	4
Basic Information	4
Dimensions	5
Speed, Capacities and Weight	5
Accommodations	5
Hull and Deck Information	5
Engine Information	6
DETAILED INFORMATION	7
Accommodations	7
Main Salon & Dining	8
Galley Equipment	9
Master Stateroom	9
(2) VIP Queen Staterooms, Port & Stbd	10
Queen Guest Stateroom, Starboard	10
Twin Guest Stateroom, Port	11
Crew Quarters	11
Pilothouse Equipment	11
Pilothouse Electronics	12
Flybridge Electronics	12
Flybridge Equipment	13
Deck Equipment	13
Aft Deck Equipment	14
Electrical Equipment	14
Engine Room & Mechanical Equipment	14
Exclusions	15
Disclaimer	15

CACHEE — CHRISTENSEN Page 3 of 21

PHOTOS	16
CONTACTS	21
Contact details	21
Telephones	21
Office hours	21
Address	21

CACHEE — CHRISTENSEN Page 4 of 21

SPECIFICATIONS

Overview

CACHEE represents a highly customized and classic 124' Christensen Motoryacht built and maintained to ABS classification featuring full walk-around teak decks. Accommodations include a (5) stateroom layout with on-deck master stateroom with His & Her bath along with (4) guest staterooms below, all with ensuite baths. In January 2019, she completed an extended W5 overhaul on her DDC/MTU 16V-2000's with only 50 hrs SMOH. In addition, her Northern Lights 65KW generators also received a full rebuild. In 2018/19, her interior headliner throughout and overhead lighting was replaced along with new exterior cushions. In June 2019, she received (3) new Flow Marine 7.5 ton air chillers along with all new air handler units throughout the vessel. Also installed was a new Tidal Wave MSD sewage treatment system and all new stainless steel deck rails with plexi inserts on the boat deck. The vessel received a complete Awlgrip paint job in 2016 along with numerous upgrades since then to include Pipewelders hardtop installation and new interior soft goods. She cruises comfortably at 14 knots with top end speed of 18 knots. Her 8000 gallon fuel capacity provides for extended range. Flybridge amenities include oversized 6-person Jacuzzi tub, full wet bar, sunlounges and dining areas. Additional large yacht options to include Naiad stabilizers, twin Northern Light 65KW Gens, bow thruster & (2) 1500 GPD watermakers. Bridge deck toys include (2) 2018 Yamaha waverunners serviced by a 4000lb crane.

Basic Information

Category: Motor Yacht Sub Category: Raised Pilothouse

Model Year: 1999 Year Built: 1999

Refit Year: 2018 Refit Type: Hull paint, interior update,

W6 on mains 11/18

Country: United States Vessel Top: Hardtop

CACHEE — CHRISTENSEN Page 5 of 21

Dimensions

LOA: 124' 0" (37.80m) **LWL**: 124' 0" (37.80m)

Beam: 27' 6" (8.38m) **Max Draft**: 7' 2" (2.18m)

MFG Length: 124' 0" (37.80m)

Speed, Capacities and Weight

Cruise Speed: 14 Kts. (16 MPH) Cruise Speed RPM: 1500 Kts.

Cruise Speed Range: 3500 Max Speed: 20 Kts. (23 MPH)

Displacement: 171 Pounds **Gross Tonnage**: 280 Pounds

Water Capacity: 2000 Gallons Holding Tank: 375 Gallons

Fuel Capacity: 8500 Gallons

Accommodations

Total Cabins: 5 **Sleeps**: 10

Captain Cabin: True Crew Cabin: 4

Crew Berths: 7

Hull and Deck Information

Hull Material: Fiberglass Hull Designer: Christensen

Exterior Designer: Christensen

CACHEE — CHRISTENSEN Page 6 of 21

Engine Information

Engines: 2 Manufacturer: DDC/MTU

Model: 16V-2000's **Engine Type**: Inboard

Fuel Type: Diesel

CACHEE — CHRISTENSEN Page 7 of 21

DETAILED INFORMATION

Accommodations

CACHEE represents a highly customized 124' Christensen upgraded and maintained constantly by a very knowledge owner and crew. In Jan. 2019, she completed her extended W5 overhaul on her main engines and generators.

In June 2019, the vessel received (3) new Flow Marine A/C chillers and new air handlers throughout the vessel. Also installed was a TidalWave MSD sewage system along with new stainless steel rails on boat deck. Refit were done in 2016 and 2018 to include complete paint job and hard top installation along with new interior soft goods and upgraded systems.

This unique vessel features a custom interior with abundant use of high gloss Anigre joinery and with Mappa Burl raised panels and crown moldings throughout. Her layout includes an on-deck master stateroom forward. The starboard foyer is the center of circulation where there are custom features including a cathedral like recess above the stairs, stylish custom handrail by Elp Designs incorporating stainless and copper along with foyer art niche and Emperador marble flooring.

A casually elegant interior is achieved with all new custom fabrics in warm tones throughout. Exquisite interior doors and cabinets with raised panels utilize the inherent grain of quarter sewn Anigre as a design pattern that repeats throughout. The salon's entertainment center is located aft and equipped with all the state-of-the-art A/V system. Opposite is a custom L-shaped upholstered settee along with a sunken bar forward.

The forward dining area features a dining table with pedestal base and seating for eight. On the forward bulkhead wall is a custom 6' long saltwater aquarium visible from the salon through the yacht's elegant dining room. High-gloss Anigre provides a perfect backdrop for the colorful tank.

The on-deck master stateroom features a King bed, hidden bar behind the cabinetry at the foot of the bed. At the head of the bed is a large smoked mirror framed by two cherry-stained anigre columns above the bedside nightstands. Forward is a full-width His and Her bath with marble shower and Jacuzzi tub.

CACHEE — CHRISTENSEN Page 8 of 21

Below deck there four guest staterooms to include two VIP Queen staterooms aft to port and starboard. Forward, is an additional Queen stateroom and to starboard is the twin stateroom to port. All staterooms feature their own private bath, Sohji screens with accent lighting, warm fabrics and entertainment centers. The oversized aft deck features seating for ten in a radius bench seat with a custom AJ Originals teak table. There is a sunken bar with sink and icemaker along with four Timeless bar stools. You can access the vessel by boarding gates port and starboard and two wing doors. Stairwell to starboard accesses flybridge. There are dual stairs down to sport deck with oversized dual windlass and oversized bits for towing. On the sport deck, there is hot/cold shower and access to lazarette and engine room.

The spacious flybridge features an L-shaped upholstered settee, cocktail tables, sunpads, 6-person Jacuzzi and teak decks. To starboard is the full bar with new stone top, equipped with a TEC infrared grill, icemaker, refrigerator, sink and Timeless bar stools. The center helm station has three helm seats along with two wing stations allowing for great visibility. Several customized features include marine misters integrated into the lighting, storage space for two props under sunpads on either side of the Jacuzzi and a radar arch with large opening cut out of the top to let in sunlight. Stored on the boat deck aft is 18' Novurania, (2) 2018 Yamaha waverunners and a 4800lb crane.

While all the systems, piping and structural details meet stringent ABS Maltese Cross AMS rating, the entire vessel was engineered to float against the outer glass shell on elaborately laid-out layers of cork-filled plywood, Airex, lead sheeting, foam and carpeting to reduce engine noise and vibration to the barest minimum. To reduce noise further, the bulkheads around the engine room received even thicker layers of foam and plywood and all major engine room equipment is soft-mounted on rubber supports. The result is an exceeding quiet yacht, the noise level in the salon at cruising speed is a mere 62 decibels, while the guest stateroom, just forward of the engine room - is only one decibel higher. The master stateroom is even quieter, just 50 decibels.

Her DDC/MTU 16V-2000's had an extended W5 overhaul completed in Jan. 2019 by RPM Diesel along with rebuild of the 65KW Northern Light generators. All mechanical equipment throughout the yacht is duplicated, reducing the need for a large spare part inventory. All pumps, for example are redundant including the battery chargers and air conditioning systems. The vessel's systems are easily accessible to include the air conditioning air handlers placed in the side deck overheads. The air conditioned lazarette houses the main ship's electrical panel that slides out on rails for full access. A head and shower also allow for ample workspace for engineering without interfering with the rest of the yacht's operations.

Main Salon & Dining

CACHEE — CHRISTENSEN Page 9 of 21

- Anigre high gloss joinery throughout w/Mappa Burl raised panels
- Custom upholstered L-shaped seating w/storage below
- (4) Occasional upholstered chairs & ottomans
- Cherry wood cocktail table & end tables
- Custom built-in entertainment center w/
- Sunken bar w/sink, granite top, Sub-Zero refrigerator, icemaker & storage
- (3) Upholstered occasional chairs
- Custom overhead recessed mirrored panel
- Dining table w/ (8) upholstered dining chairs
- Custom AJ Original saltwater fish tank in forward bulkhead w/storage
- Custom built-in buffets w/marble countertops, port & stbd
- New headliner throughout salon, dining, galley & staterooms
- New overhead recessed lighting
- Custom electric Hunter Douglas Roman shades w/ new motors ('18)
- Custom stainless steel hardware & fixtures throughout by Elp DesignsMain Foyer,
 Starboard:
- Main entrance to starboard w/built-in art niches & custom stainless/copper handrails
- Overhead mirror w/trellis design
- Marble flooring
- Day Head w/Mappa Burl vanity, Kohler sink, custom fixtures & silk wallcoverings

Galley Equipment

- Pneumatic pocket door leading to galley
- Kitchen Aid stainless steel double door refrigerator
- KitchenAid stainless steel dishwasher
- KitchenAid double oven ('18)
- Viking glass cooktop
- Panasonic microwave
- Stainless steel double sink w/GE disposal
- ISE instant hot water
- U-line Echolon pull-out refrigerator drawers
- Newly upholstered settee & new white onyx table top ('18)
- Custom white onyx stone countertops ('18)
- Marble flooring

Master Stateroom

- Custom California king bed w/custom upholstered headboard, spread & shams
- Custom storage below bed w/accent lighting
- Concealed mini-bar behind anigre cabinetry at foot of bed w/Sub-Zero refrigerator

CACHEE — CHRISTENSEN Page 10 of 21

& icemaker

• (2) Custom built-in 3-drawer nightstands w/custom cherry stained anigre columns above nightstands, port & stbd

- Custom smoked mirrored bulkhead & overhead w/accent lighting
- Custom solid raised panels throughout
- Custom entertainment center w/pneumatic panels to conceal Mitsubishi TV, Denon ACR 1603 receiver, CD changer, DVD player & VCR
- Built-in dressers w/marble & granite countertops
- Custom upholstered settee
- Custom upholstered wallcoverings
- Custom Hunter Douglas electric blinds w/new motor ('18)
- His & Her walk-in cedar-lined closets w/hidden safe
- His & Her master bath w/ granite inlay throughout, full glass shower, marble vanity tops, marble flooring & custom fixtures

(2) VIP Queen Staterooms, Port & Stbd

- Queen berths w/upholstered headboard, storage & accent lighting below, custom spread & shams
- Built-in nightstands w/granite tops
- Built-in dressers & vanity/desk w/granite tops
- Custom window treatments w/Shoji screens & back lighting
- Entertainment center w/radius pocket doors for TV/DVD & stereo
- Built-in glass & mirror shelving
- Custom overhead soffit w/high gloss Anigre & ebony accent
- (2) Sconce lights
- Cedar-lined closet
- Private bath w/ shower with bench seat, custom fixtures, marble vanity & flooring

Queen Guest Stateroom, Starboard

- Queen berth w/drawer storage, custom upholstered headboard, spread & shams
- Built-in nightstands & dresser w/marble tops
- Entertainment center w/Samsung TV, DVD & Pioneer stereo
- Built-in bookshelf alcove w/rail
- Custom window treatments w/Sohji screens & back lighting
- Cedar-lined hanging locker
- Private bath w/marble vanity, custom fixtures, shower & flooringBelow Deck Foyer:
- Mirrored bulkhead w/overhead soffit
- Radius buffet
- Sub-Zero refrigerator in cabinet

CACHEE — CHRISTENSEN Page 11 of 21

Smoke detector

Twin Guest Stateroom, Port

- Twin berths w/storage below,cu
- Custom upholstered headboard, spread & shams
- Built-in nightstand w/marble top
- Built-in 5-drawer dresser w/marble top
- Custom window treatments w/Roman shade
- Entertainment center w/Samsung TV, DVD & Pioneer stereo
- Cedar lined closet
- Stainless portlight w/cover
- Private bath w/marble shower, vanity & flooring

Crew Quarters

- Separate crew entry door via forward port deck
- Captain's cabin w/double berth, nightstand, dresser, TV, Pioneer stereo, CD player
 & private bath
- (2) Crew cabins w/upper & lower berths each w/ TV & Pioneer stereo
- Crew head w/shower
- Crew lounge w/L-shaped settee, corian dinette table, Sub-Zero refrigerator/freezer, GE microwave, stainless steel sink & corian top counter
- Samsung TV, DVD, marine stereo & CD player
- Sea 156 VHF, Datalink wind/speed, CSL alarm system
- (3) Frigidaire stacked washer/dryers ('18)
- Hanging lockers

Pilothouse Equipment

- Recaro helm chair w/foot rest & new Magilite black cover ('18)
- L-shaped settee w/ new suede upholstery ('18)
- Mounted table w/ teak slide out chart table
- Custom steering wheel
- Exacto windshield wiper/washers
- Windshield sunshade
- Closed circuit TV camera monitor
- ACR searchlight controls
- Teak & holly sole

CACHEE — CHRISTENSEN Page 12 of 21

Pilothouse Electronics

- Furuno Nav Net 96-mile radar w/new scanner ('18)
- Furuno GD 1920C color video for radar/NavNet /plotter/sounder
- Furuno 18" NavNet TZ touch ('18)
- (2) Northstar 951X GPS
- Anschutz Pilotstar autopilot
- Furuno color video sounder
- Furuno Navtex NX500 weather receiver
- Furuno RD30 display
- Naiad stabilizer controls
- Bow thruster controls
- Sea 322 SSB radio
- DDC readout displays
- Seahail loud hailer
- log steering control
- Steering select switch to helm/autopilot/jog
- Jastram rudder order indicator
- Jastram rudder angle indicator
- Elcor dual tachometer
- Anschutz compass w/digital readout
- Anschutz rudder angle indicator
- C&P compass
- (2) Standard Horizon explorer VHF
- (2) ACR 100 RCL searchlight controls
- ACR 1941 RCL searchlight control
- Iris MCC-516 CCTV monitor w/ (6) cameras ('18) (2-engine room, 2-aft deck & port & stbd deck)
- Fusion MS-VD650 Sirius Sat radio
- Panasonic phone/intercom system
- HP Envy 4520 printer/scanner

Flybridge Electronics

- Anschutz Pilotstar D autopilot
- (2) Furuno Navnet TZ touch radar/plotter/fish finder
- Furuno RD30 multi-display
- Jastram rudder angle indicator
- Bow thruster controls
- Jog steering control
- DDC clutch/throttle controls
- DDC engine readout displays
- ACR 1941 RCL searchlight control

CACHEE — CHRISTENSEN Page 13 of 21

Flybridge Equipment

- Custom Pipewelders hardtop ('16)
- Wing stations w/controls, port & stbd
- (3) Crown helm chairs
- L-shaped bench seating w/custom cushions & covers
- Sun pads w/storage lockers, cushions & covers, port & stbd
- Triangular granite top table
- Custom bar w/granite top w/Sub-Zero refrigerator, Kitchen Aid icemaker, TEC infra-red BBQ grill, sink & ample storage
- Hoshizaki commercial ice maker concealed in cabinet
- (6) Timeless bar chairs
- Pioneer AM/FM w/CD player & stereo speakers
- Jacuzzi tub w/cushions & cover
- Stairwell to starboard boat deck
- Teak decks
- CCTV monitor camera
- ACR searchlight & quartz lights for mast Boat Deck:
- Christensen 4000lb deck crane w/ hydraulic power supply
- 18' Novurania RIB w/4-stroke 115HP Yamaha O/B
- (2) 2018 Yamaha waverunners
- Removable chocks for tenders
- (2) Oceanmaster Solas 16-person life rafts
- New Stainless steel rails w/plexi inserts (6/19)

Deck Equipment

- (2) Maxwell 6000 anchor windlass w/capstans & wildcats
- (2) Christensen 18000kg balanced anchor sets w/400' of 5/8" chain
- (2) Custom anchor pockets w/hause rollers & chain stoppers
- Maxwell 3500lb electric stern capstans
- Marquipt 9-step tide ride ladder
- Marquipt 6-step boarding ladder
- Marquipt 8-step 24" deluxe boarding gates, port & stbd
- All new stainless steel rails on boat deck w/plexi inserts (6/19)
- Fiberglass decks w/non-skid
- (2) Underwater lights
- CCTV camera's, (2) aft deck & port & stbd deck ('18)
- Freeman watertight hatch
- Bosun locker
- Integral swim platform w/teak decks

CACHEE — CHRISTENSEN Page 14 of 21

Aft Deck Equipment

- Built-in radius bench seating w/custom cushions & cover
- Custom AJ Originals teak table w/compass rose inlay
- Built-in bar w/stainless sink, Kitchen Aid icemaker & storage cabinets
- (4) Timeless mounted bar stools w/cushions & covers
- Overhead stereo speakers
- Wing doors, port & stbd
- Boarding gates, port & stbd
- (2) CCTV camera's
- Dual stairs down to swim platform, port & stbd
- Hand-held shower on swim platform
- Stainless steel guard rails
- Teak cap rail Sport Deck:
- (2) Glendenning 100' shorepower cords, 100 amps
- (2) Maxwell 3500lb capstans w/cleats
- Hot & cold hand-held shower
- 20' nozzle & hose for petrol supply to tender

Electrical Equipment

- Twin Northern Lights 65 KW Generators (rebuilt in Jan '19 w/ 642 Hrs SMOH)
 (Port Gen: 642 total hrs / Stbd Gen: 672 total Hrs)
- (2) 100 amp Cable masters shore power cords
- (1) C Charles battery charger
- (2) McCarran VMI battery chargers

Engine Room & Mechanical Equipment

- Twin DDC/MTU 16V-2000's, 1800 HP ea
- Main engines received an extended W5 overhaul w/ 311 hrs SMOH (completed 1/19)
- (4) DDEC control stations w/synchronizes
- Twin Disc 3.48:1 reduction gears
- (3) New Flow Marine System 7.5 ton chilled water A/C system (6/19)
- All new air handlers throughout vessel (6/19)
- (2) Chilled water A/C pumps
- (2) Freshwater 200v pumps w/well-air tank
- (2) Village Marine 1500 GPD watermakers
- Village Marine 600 GPD watermaker
- Trojan UV sterilizer 8000
- American Trac 20" electric bow thruster w/75HP motor & dual props

CACHEE — CHRISTENSEN Page 15 of 21

• Naiad 404 stabilizer system w/16 sq ft fins & gyro control system

- (2) Gast air compressors
- (4) Jastram steering stations
- (2) Viking fuel transfer systems
- (6) Racor fuel filters for main engines & gens
- Computank monitoring system
- Viking fuel transfer system
- CO2 fire suppression system w/manual & electric controls
- (2) Grundfos freshwater pumps
- New Headhunter sewerage system ('19)
- (3) Bilge pumps w/auto & manual switches
- (2) Emergency bilge pumps
- Lube oil change system w/120 gal tank
- 5" Stainless steel cast rudders
- Brunton 5-bladed Nibral props
- Shaft log & shaft seal
- (2) Sea chests
- (2) Marathon 50 gal water heaters
- Edson gray water system w/700 gal tank
- Edson 450 gal sewage tank
- TidalWave MSD sewage system (6/19)
- Freshwater flush for main engines & piping
- Stainless steel 6' work bench w/drawers, tool storage, vice & grinder
- Stainless steel sink w/hot & cold water
- (2) Amana upright freezers
- Diamond plate removable flooring w/rubber grating
- CCTV camera

Exclusions


Owner's personal belongings.

Disclaimer


The Company offers the details of this vessel or yacht in good faith but cannot guarantee or warrant the accuracy of this information nor warrant the condition of the vessel. A buyer should instruct his representatives, agents, or his surveyors, to investigate such details as the buyer desires validated. This vessel or yacht is offered subject to prior sale, price change, or withdrawal without notice.

CACHEE — CHRISTENSEN Page 16 of 21


PHOTOS



CACHEE — CHRISTENSEN Page 17 of 21



CACHEE — CHRISTENSEN Page 18 of 21



CACHEE — CHRISTENSEN Page 19 of 21



CACHEE — CHRISTENSEN Page 20 of 21



CACHEE — CHRISTENSEN Page 21 of 21

CONTACTS

Andrey Shestakov, leading yacht broker of the sales department of Shestakov Yacht Sales Inc. Shestakov Yacht Sales Inc., the official representative of the Miami/Fort Lauderdale FL headquarters.

Contact details

Email:

Web: shestakovyachtsales.com/en/

andrey@shestakovyachtsales.com

Telephones

USA: **+1(954)274-4435**

Office hours

Monday - Saturday: **9:00 - 21:00** EDT Sunday: **closed**

Address



Harbour Towne Marina, 850 NE 3rd St, STE 213, Dania, FL 33004