

# **NO NAME** — FOUR WINNS

Builder: FOUR WINNS

Year Built: 2010

Model: Cruiser

Price: PRICE ON APPLICATION

Location: United States

LOA: 28' 0" (8.53m) Beam: 9' 8" (2.95m) Max Draft: 3' 3" (0.99m) Cruise Speed: 20 Kts. (23 MPH) Max Speed: 30 Kts. (35 MPH)

Our experienced yacht broker, Andrey Shestakov, will help you choose and buy a yacht that best suits your needs No Name — FOUR WINNS from our catalogue. Presently, at Shestakov Yacht Sales Inc., we have a wide variety of yachts available on our sale's list. We also work in close contact with all the big yacht manufacturers from all over the world.

If you would like to buy a yacht **No Name — FOUR WINNS** or would like help answering any questions concerning purchasing, selling or chartering a yacht, please call **+1(954)274-4435** 

# **TABLE OF CONTENTS**

TABLE OF CONTENTS	2
SPECIFICATIONS	4
Overview	4
Basic Information	4
Dimensions	4
Speed, Capacities and Weight	5
Accommodations	5
Hull and Deck Information	5
Engine Information	5
DETAILED INFORMATION	6
Walkthrough	6
Helm	6
Cockpit	6
Deck	6
Electrical	7
Engine & Mechanical	7
Salon	7
Galley	8
Master Stateroom	8
Head	8
Safety & Miscelaneous	8
Measurements	9
Exclusions	9
Disclaimer	9
РНОТОЅ	10
CONTACTS	17
Contact details	17
Telephones	17

Office hours	17
Address	17

# SPECIFICATIONS

## **Overview**

This 2010 Four Winns V288 has plenty of room for friends and family. It is an express boat with solid construction. She has a wide 9ft 8in beam and 6ft 3in head room in the cabin. Sleeps six with the cockpit sleeping area, V-Berth lounge and double berth in Aft Cabin. Privacy curtains separates both sleeping areas. There are two tables and three bench seating areas besides the double helm seats. Kept on a lift year round

- NEW Electronics May 2018
- Extended Swim Platform w/Removable Stanchion Hand Rail/Davit System
- Mechanic maintained engine and generator
- Engine Hours/Approximate: Port 137.5, Stbd 144.6
- Generator Hours/Approximate:10
- Mechanic Records available since current owner-2015
- Volvo-Penta Neutra-Salt Engine Flush System

Call Today for an Appointment!

## **Basic Information**

Category: Cruiser

Sub Category: Express

Model Year: 2010

Year Built: 2010

Country: United States

## Dimensions

LOA: 28' 0" (8.53m)

Beam: 9' 8" (2.95m)

Max Draft: 3' 3" (0.99m)

Clearance: 11' 2" (3.40m)

## Speed, Capacities and Weight

Cruise Speed: 20 Kts. (23 MPH) Max Speed: 30 Kts. (35 MPH)

Water Capacity: 25 Gallons

Fuel Capacity: 120 Gallons

## Accommodations

Total Cabins: 2

Sleeps: 6

Total Berths: 2

Holding Tank: 25 Gallons

Total Heads: 1

## **Hull and Deck Information**

Hull Material: Fiberglass

Hull Configuration: Modified V-Hull

Hull Color: White

## **Engine Information**

Manufacturer: Volvo Penta

Engine Type: Inboard

Fuel Type: Gas/Petrol

Model: 5.0 GXi

# **DETAILED INFORMATION**

## Walkthrough

Step aboard via the extended swim platform. Enter the fully enclosed cockpit through the transom door. Aft to stbd is the U-shaped settee that converts to a double sleeping area. Forward is the Helm with double helm seat that has a flip-up bolster. Aft to port is the wet bar and forward is bench seating. The step-through windshield is easy access to the sun pads and windlass. Access to the cabin is thru a sliding companionway door and down two stairs. Port side is the head, then galley. Aft cabin has a double sized bed, Hanging locker and privacy curtain. Forward is a V-Berth and Privacy curtain. Overhead are three opening hatches.

## Helm

- Chart Plotter GPS, Raymarine NEW May 2018
- VHF, West Marine VHF 595
- Gasoline Fuel Detector, Xintex
- Stereo, Sony AM/FM/CD, Model: Driver-s PO CDX-HS70MS Marine. Remote available
- Compass 4", Danforth
- Depth Sounder, Raymarine C80 display
- Tilt Steering
- Double Helm Seat with Flip-Up Bolster

# Cockpit

- U-Shaped Bench Seating w/Removable Triangle Table (converts to bed)
- Wet Bar
- Cooler under sink
- Cup holders
- Trash compartment
- Port bench Seating
- Storage Under Seating
- Electric Engine Hatch
- Sliding Door to Salon

## Deck

- Full Canvas and Isinglass Enclosure (Isinglass in storage)
- Windshield Zippered 'SMILES'
- Extended Swim platform

- Swim ladder
- Transom Storage w/hot, cold shower
- Transom Door
- Removable S/S Swim Step Handrail
- Bow S/S Handrails
- Electric Duel Horns
- Spotlight
- Fore-deck Opening Hatches (3)
- Antenna(s), VHF, GPS

#### **Electrical**

- 30 Amp Cord 120 Volt
- Electric Engine Hatch
- Alternators, 75 Amp
- Generator, Kohler, 5 Kw, Approx. 10 Hours, Model: 5ECD, Serial: 2232565
- Air Conditioning w/Reverse Heat, 10,000 BTU, CruiseAir/Dometic, Serial: 91699854, Model: STQ 10-HV, Voltage 115/60
- Batteries, Group 27 Start battery 1000 MC

#### **Engine & Mechanical**

- Volvo Penta 5.0 Gxi, 260 HP,
- Hours as of July 2018, Port 137.5, Serial: 4012255928
- Hours as of July 2018, Starboard 144.6, Serial: 401255920
- NEW Spark plugs(8/2016)
- NEW Manifolds and Risers(8/2016)
- Electric Engine Hatch
- Steering, Hydraulic Lines and Ram
- Bilge pumps (2) Electric, forward
- Sump pump
- Water Heater, Seaward 6 gal 110 Volt

## Salon

- U-Shaped Bench Seating with Oval Table
- V-Berth Cushion Lounge
- Two Drawers under Cushion Lounge
- Privacy Curtain
- Port and Stbd Forward Sun Ports
- Three Opening Ceiling Hatches

- TV, Jensen, 13" Flat-screen
- Air Conditioning Controls
- Electrical Panel
- Generator Controls
- CD, Majestic
- Stereo and Speakers, Sony

## Galley

- Stove, Alcohol/Electric
- Microwave, Contour, Model: 143-156
- Fridge w/freezer, Dometic AC/DC 110V or 12 volt
- Outlets, 110 & 12 Volt
- S/S Single Round Sink
- Cabinets (2)
- Drawers (3)
- Shelf

#### **Master Stateroom**

- Double Bed
- Privacy Curtain
- Oval Mirror
- Hanging Locker
- Opening Sun Port

#### Head

- Fresh water Vacuflush toilet
- Faucet/Pull-out shower
- Floor grate
- Sink w/mirror
- Cabinet above sink
- Opening Sun Port
- Full Size Mirror inside door
- Shower Curtain
- Shower Sump Pump

## Safety & Miscelaneous

- Engine alarm shutdown
- Bilge pump(2)
- Courtesy lights
- Emergency Start
- Fire alarms, Fireboy
- High water alarm
- Windshield wiper
- Navigation Lights
- Life Jackets
- Fire Extinguishers
- Carbon Monoxide detector, XINTEX
- Gas Fume detector, XINTEX
- Anchor, Delta Fast Set
- Windlass, Maxwell
- Electric Horn
- Search light

#### Measurements

- LOA: 30'
- Beam: 9'8"
- Bridge Clearance: 11'2"
- Head Room: 6'3"
- Draft Max: 3'3"
- Fuel Tanks: (2) 60 gal, Aluminum
- Water Tank: (1) 25 gal, Plastic
- Holding Tank: (1) 25 gal, Plastic


#### **Exclusions**


Owner's personal belongings.


#### Disclaimer


The Company offers the details of this vessel or yacht in good faith but cannot guarantee or warrant the accuracy of this information nor warrant the condition of the vessel. A buyer should instruct his representatives, agents, or his surveyors, to investigate such details as the buyer desires validated. This vessel or yacht is offered subject to prior sale, price change, or withdrawal without notice.

# PHOTOS














# CONTACTS

Andrey Shestakov, leading yacht broker of the sales department of Shestakov Yacht Sales Inc. Shestakov Yacht Sales Inc., the official representative of the Miami/Fort Lauderdale FL headquarters.

## **Contact details**

Email: andrey@shestakovyachtsales.com Web: shestakovyachtsales.com/en/

## Telephones

USA: +1(954)274-4435

## **Office hours**

Monday - Saturday: 9:00 - 21:00 EDT

Sunday: closed

## Address



Harbour Towne Marina, 850 NE 3rd St, STE 213, Dania, FL 33004