

# ISLAND ESCAPE — SEA RAY



**Builder**: <u>SEA RAY</u> **LOA**: 60' 0" (18.29m)

**Year Built**: 2008 **Beam**: 16' 9" (5.11m)

Model: Motor Yacht Min Draft: 4' 9" (1.45m)

**Price:** PRICE ON APPLICATION

Location: United States

Our experienced yacht broker, Andrey Shestakov, will help you choose and buy a yacht that best suits your needs ISLAND ESCAPE — SEA RAY from our catalogue. Presently, at Shestakov Yacht Sales Inc., we have a wide variety of yachts available on our sale's list. We also work in close contact with all the big yacht manufacturers from all over the world.

If you would like to buy a yacht ISLAND ESCAPE — SEA RAY or would like help answering any questions concerning purchasing, selling or chartering a yacht, please call +1(954)274-4435

ISLAND ESCAPE — SEA RAY Page 2 of 23

# **TABLE OF CONTENTS**

TABLE OF CONTENTS	2
SPECIFICATIONS	5
Basic Information	5
Dimensions	5
Speed, Capacities and Weight	5
Accommodations	5
Hull and Deck Information	5
Engine Information	6
DETAILED INFORMATION	7
60' Sea Ray 60 Sundancer ISLAND ESCAPE	7
Highlights	7
Hull & Deck Features	7
Cockpit Features	9
Upper Sunroom Features	9
Cabin Features	10
Master Stateroom	11
Forward Stateroom	12
Guest Head	12
Guest Stateroom	13
Control Station	13
Electronics	13
Engine Room	14
Fuel System	15
Waste System	15
Exclusions	15
Disclaimer	15
PHOTOS	17
Starboard Bow Profile	17

Foredeck	17
Bow	17
Stern Profile	17
Port Side Detail	17
Port Side Detail	17
Swim Platform	18
Transom	18
Aft Deck	18
Aft Deck	18
Main Deck/Sunroom	18
Main Deck Seating	18
Main Deck Seating	19
Main Deck Seating Facing Aft	19
Helm	19
Helm Controls	19
MAN Monitors	19
Helm Chairs Facing Aft	19
Sunroof	20
Salon Entertainment	20
Stairs to Main Deck	20
Salon	20
Salon	20
Salon/Galley	20
Galley	21
Galley	21
Master Stateroom	21
Master Stateroom	21
Master Bath	21
VIP Stateroom	21

Guest Stateroom	22
Guest Bath	22
Electric Panel	22
Washer/Dryer	22
Engine Room	22
CONTACTS	23
Contact details	23
Telephones	23
Office hours	23
Address	23

ISLAND ESCAPE — SEA RAY Page 5 of 23

# **SPECIFICATIONS**

## **Basic Information**

Category: Motor Yacht Sub Category: Express

Model Year: 2008 Year Built: 2008

**Country**: United States

#### **Dimensions**

**LOA**: 60' 0" (18.29m) **Beam**: 16' 9" (5.11m)

Min Draft: 4' 9" (1.45m)

# Speed, Capacities and Weight

Displacement: 60200 Pounds Water Capacity: 200 Gallons

Holding Tank: 70 Gallons Fuel Capacity: 900 Gallons

# **Accommodations**

Total Cabins: 3

# **Hull and Deck Information**

Hull Material: Fiberglass

ISLAND ESCAPE — SEA RAY Page 6 of 23

# **Engine Information**

Engines: 2 Manufacturer: MAN

Model: V10 D2840LE423 Common Rail Engine Type: Inboard

Fuel Type: Diesel

ISLAND ESCAPE — SEA RAY Page 7 of 23

# **DETAILED INFORMATION**

# 60' Sea Ray 60 Sundancer ISLAND ESCAPE

60' Sea Ray 60 Sundancer ISLAND ESCAPE Island Escape shows very nicely! Currently sitting undercover! Owner is ready for an offer! Key Features:

- Bow & Stern Thrusters
- FLIR Thermal Imaging camera
- Swim Platform Lift
- Fresh Bottom Paint

#### Updates:

- V Cool installed on sky lights, windshield, and bow skylights (\$9,000)
- Intelliance in motion satellite dual correctional receiver. Conforms to the new 2 sat requirements of Dish and Direct TV - 2017 (Cost \$7,500)
- New ac pump and filter 2018. Also has a complete backup pump and filter system for A/C
- Every hose and clamp has been replaced in engine room 2018 (Cost \$6,000)
- (4) new a/c units and 4 new air handlers summer 2018 (Cost \$21,000)
- Veem props installed 2015. Old set balanced, cleaned and in basement locker
- Generator serviced 0 hours ago. All new belts, alternator
- Both engines serviced 60 hours ago with full synthetic oil, all new belts also installed
- 1000 hour service done at 1286 hours currently 1710 hours. Only 424 hours since been completed
- Fresh Bottom Paint and zincs September 2018

# **Highlights**

- Enhanced performance with MAN V10 D2840LE423 Common Rail engines
- Climate-controlled cockpit sunroom
- Two, large, independently actuated sunroofs
- Versatile helm seating and companion seating
- Cockpit grill
- Full-beam master stateroom aft with elongated windows port and starboard
- Standard three staterooms
- Elegant styling
- Standard bow and stern thrusters
- Standard hydraulic lift swim platform

## **Hull & Deck Features**

ISLAND ESCAPE — SEA RAY Page 8 of 23

- Bottom Paint
- Bow Rail, 316 Stainless Steel w/ Welded Stanchions, Intermediate Rails & Life Lines
- Cleats, Custom Sea Ray Thru-Bolted Bollard Style Stainless Steel (8)
- Cleats, Custom Sea Ray Thru-Bolted Stainless Steel (2 Swim Platform)
- Deck Fill Plates, Stainless Steel
- Deck Rails, 316 Stainless Steel
- Gel Coat, Arctic White
- Graphics, Striping
- Handrails, 316 Stainless Steel
- Hatch, Deck Vent Translucent w/Locks & Sky Screen Cover (Trapezoid)
- Hull Windows, Stainless Steel (12 Fixed)
- Lights, Navigation
- Port lights, Stainless Steel (2 Opening & 4 Fixed)
- Resin, High-Performance Vinylester
- Rub Rail, PVC w/ Stainless-Steel Insert
- Skylights, Flush-Mount w/Retractable Sunshades (2) (1 Salon, 1 Galley)
- Storage, Transom Wall (For Fenders & Gear)
- Stringer System, Fiberglass Grid System
- Sun Pad, Forward Deck w/Adjustable Backrests, Cover & Built-In Drink Holders
- Swim Platform, Hydraulic Marine Lift w/Remote & Manual Pump, Stainless-Steel Three-Step Swim Ladder & Integral Grab Handle
- Thru-Hull Fittings, Stainless Steel
- Vent System, Engine Room Integral
- Windshield, Tempered/Tinted Curved Glass (Bonded-In) w/Electric Front Vents & Opening Side Windows
- · Windshield Defroster
- Windshield Washer System
- Windshield Wipers, 24V

#### Canvas(Sunbrella):

- Aft Curtain (w/o Sides)
- Windshield Shades

#### Windlass System:

- Anchor, Stainless Steel
- Anchor Chute, Stainless Steel
- Anchor Chain Storage w/Gas-Assisted Hatches
- Anchor, Wash down Spigot w/Hose
- Windlass, Chain w/Foot Switches

#### Certifications:

Meets Applicable USCG & ABYC Standards

ISLAND ESCAPE — SEA RAY Page 9 of 23

NMMA Yacht Certification

# **Cockpit Features**

- Beverage Holders, (4)
- Carpet Liner, Snap In Doors, Transom w/Stainless Steel Frame & Acrylic Insert (Port & Starboard)
- Floor Liner, Self-Bailing Fiberglass w/Gas-Assisted Engine Room Service Hatch
- Grill, Built-In w/Solid-Surface Lid & Countertop (240V) Starboard
- Handrails, 316 Stainless Steel
- Icemaker, 120V (Port)
- Lighting, 24V Indirect w/Multiple-Way Switching Capacity
- Outlet, 120V GFI Protected
- Refrigerator, 120V Starboard
- Seating, Aft Bench w/Fiberglass Storage Base
- Seating, Teak Folding Chairs (3) Cockpit
- Speakers, Bose Exterior (4) w/SA-3 Amplifier
- Steps, Boarding (Molded-In)
- Steps, Molded Deck Access (From Transom)
- Storage, Side Panels Port & Starboard
- Wet Bar w/Sink, Faucet, Solid-Surface Countertop & Stainless-Steel Handrail Port

# **Upper Sunroom Features**

Revolutionary new sunroom features custom Ultra leather HP seating, 32" flat screen popup LCD HDTV, Bose Lifestyle 48 stereo and gorgeous wet bar with stainless-steel sink. Sunroom includes teak flooring, adjustable cocktail/dining table and a sophisticated curved entryway with lockable, sliding glass doors.

- Beverage Holders, Stainless Steel (7)
- Curtains, Main Sunroom Doors
- Door, Cabin Entry w/Stainless-Steel Frame & Tempered/Tinted Glass (Sliding & Lockable)
- Doors, Sunroom Entry (Curved Sliding Lockable) Stainless Steel
- Entertainment Center Bose Lifestyle 48, 5.1-Channel Home Theater System Includes Bose MediaCenter (Interfaced w/Sirius Satellite Receiver) 4-Jewel Cube Speakers, HorizontalCenter Channel Speaker & Acoustimass Module Module - Storage Cabinet - CD & DVD - TV, 32" Flat screen LCD HDTV w/Actuating Lift Mechanism - RTI-T3 Universal Remote Control
- Flooring, Teak Sunroom
- Handrails, 316 Stainless Steel
- Hardtop, Fiberglass w/2 Independent Retractable Sunroofs (Port & Starboard) & Overhead Lighting w/Electronic Dimmer

ISLAND ESCAPE — SEA RAY Page 10 of 23

- Lighting, 24V Indirect w/Multiple-Way Switching Capacity
- Lift Mechanism
- Outlet, 12V Accessory
- Outlet, 120V GFI Protected
- Outlet, Cable TV
- Seating, Loveseat w/Storage Below Starboard
- Seating, Stidd High back Slimline Helm (Ultra leather HP) w/Reclining Backrest, Chrome Fold-Down Footrest & Heavy-Duty Chrome Pedestal w/Swivel & Pneumatic Vertical Adjustment
- Seating, Stidd Double Companion (Ultra leather HP) w/Reclining Backrest, Chrome Fold-Down Footrests (2) & Heavy-Duty Chrome Pedestal w/Swivel & Pneumatic Vertical Adjustment
- Seating, Sofa w/Storage Below & Movable Ottoman w/Storage Port
- Ship's Bell
- Storage Cabinet w/Solid-Surface Countertop Port
- Storage, Glove Box
- Table, Dining/Cocktail (Moveable) Hi-Lo w/High-Gloss Wood Surface

#### **Cabin Features**

This spacious salon features an amazing entertainment center with 32" LCD HDTV, Bose 3-2-1 stereo, plus luxurious seating and extra-large windows. Salon styling includes glovesoft Ultra leather HP seating and an innovative, over-size ottoman that converts to a versatile table.

- Blinds, Wood
- Carbon Monoxide Monitors
- Carpet, Masland 55-Ounce 100% Stain master BCF Nylon w/Dupont Advanced Teflon Repel System
- Carpet Runners, Interior (Sunbrella)
- Doors, High-Gloss Solid Wood
- End Table Handrails, Stainless Steel
- Lighting, 120V Xenon (Low-Voltage AC)
- Lighting, 120V Indirect
- Lighting, 24V Indirect
- Lighting, 24V Xenon
- Outlets, 12V Accessory
- Outlets, 120V GFI Protected
- Outlets, Phone
- Outlet & Switch Plates Satin Nickel Finish
- Pillows, Accent
- Storage, In-Floor
- Vacuum System, Central Dual Inlet (Beam)

ISLAND ESCAPE — SEA RAY Page 11 of 23

• Wood Interior Package, (High-Gloss Veneer) - Light Cherry or Dark Cherry

#### Salon:

- End Table
- Entertainment Center Bose Lifestyle 3-2-1, 2.1-Channel Home Entertainment System Includes: Bose Media Center, 2Gemstone Speaker Arrays & Accoustimass Module -Storage Cabinet - CD & DVD - TV, 32" Flat screen LCD HDTV
- Ottoman, Movable w/Dual-Purpose Top (Cushion or Cocktail Table) & Bottle Storage Rack Below
- Seating, Curved Sofa (Ultra leather HP)
- Steps, Entryway Teak w/Stainless Steel Handrail
- Storage Gunwale Cabinets
- Washer & Dryer, Separate Units Stacked

#### Galley:

- Coffeemaker, 120V
- Countertop, Solid Surface w/Stainless Steel Sink, Single-Lever Grohe Faucet w/Pull-Out Spray Head & Solid-Surface Sink Cover
- Flooring, Wood
- Freezer, Under-Counter w/Icemaker & Stainless-Steel Front (Sub Zero) 120V
- Microwave/Convection Oven w/Stainless Steel Face 120V
- Power Vent, 24V
- Refrigerator, Under-Counter w/Stainless Steel Front, (Sub Zero) 120V
- Storage, Cabinets Upper & Lower
- Storage, Drawers w/Cutlery Insert
- Storage, Glass Rack Cabinet
- Stove, Three-Burner w/Stainless-Steel Safety Rail 240V
- Trash Receptacle w/Chute & Solid Surface Cover

#### **Master Stateroom**

Gracious master stateroom features handcrafted wood trim, queen-size bed, extra-large windows, and an elegant dresser with beveled mirror and pullout vanity.

- Bed, Queen-Size w/Innerspring Mattress, Actuating Headrest & Footrest, Massage Function, Remote Control, Pillows, Sheets & Coordinated Spread w/Storage Below w/Gas-Assisted Lift
- Dresser w/Pull-Out Vanity, Mirror, Drawers & Storage Cabinets
- Entertainment Center Bose Lifestyle 38, 5.1-Channel Home Theater System Includes: Bose Media Center (Interfaced w/Sirius Satellite Receiver), 4 Direct/Reflecting Cube Speakers. Horizontal Center Channel Speaker & Accoustimass Module - TV, 32" Flat screen LCD HDTV - RTI-T3 Universal Remote Control

ISLAND ESCAPE — SEA RAY Page 12 of 23

- Hanging Locker, Cedar Lined w/Light & Shelf Port
- Hanging Locker, Cedar Lined w/Light Starboard
- Night Stands (2)
- Seating, Sofa (Ultra leather HP) w/Storage below Port
- Storage Cabinet, Fwd. Wall
- Storage, Shelves w/Retaining Rails

#### Head/Shower:

- Bath Accessories Towel Ring, Bathroom Tissue Holder & Robe Hook
- Flooring, Tile Shower
- Flooring, Wood Head
- Handrails, Stainless Steel
- Head, Elongated (Vacu Flush) Electric
- Power Vent, 24V
- Mirrored Privacy Door
- Robe Hook, Head Door
- Shower w/Seat, Adjustable Shower Wand & Acrylic Door
- Storage Cabinets, Upper & Lower Above Head
- Storage, Medicine Cabinet Mirrored
- Vanity w/Solid-Surface Countertop, Under mount Stainless-Steel Sink, Grohe Faucet, Drawers & Storage Below w/Trash Receptacle

#### **Forward Stateroom**

- Bed, Queen-Size Island Style w/Innerspring Mattress, Pillows, Sheets, Coordinated
- Spread w/Drawer Storage Below
- Entertainment Center Bose Direct/Reflecting Cube Speakers (2), Accoustimass Module & SA-3 Amplifier - TV, 20" Flat screen LCD - DVD Player
- Hanging Lockers, Cedar Lined w/Lights (Port & Starboard)
- Shades, Roman
- Storage, Side Shelves w/Retaining Rails

#### **Guest Head**

- Bath Accessories Towel Bar, Towel Ring, Bathroom Tissue Holder & Soap Dish
- Flooring, Tile
- Handrails, Stainless Steel
- Head, Elongated (Vacu Flush) Electric
- Power Vent, 24V
- Robe Hook, Head Door
- Shower w/Seat, Adjustable Shower Wand & Circular Acrylic Door
- Storage, Medicine Cabinet Mirrored

ISLAND ESCAPE — SEA RAY Page 13 of 23

 Vanity w/Solid-Surface Countertop, Under mount Stainless-Steel Sink, Grohe Faucet, Drawers & Storage Below w/Trash Receptacle

#### **Guest Stateroom**

- Beds, Upper & Lower Bunks w/Innerspring Mattresses, Pillows, Sheets, Coordinated Spreads & Carpeted Storage Below (Lower Bunk)
- Hanging Locker, Cedar Lined w/Light
- TV 15" Flat screen LCD w/DVD Player

#### **Control Station**

# This advanced helm comes fully equipped with Raymarine G-Series GPS/Chart plotter/Radar.

- Bow & Stern Thrusters, 24V
- Compass
- Emergency Start System Engines
- Horn, Air 24V
- Instrument Panels High-Gloss
- Instrumentation: 6.3" Color LCD Display w/Auto Dimming & Enhanced Contrast in Daylight (Includes: Engine & Gear Box Data, Graphic Presentation of Analogue Round Instruments, Display of Alarm Status & Fuel Flow) (2) - Fuel Gauges (2)
- Shift & Throttle Controls, Electronic
- Spotlight w/Dual Halogen Bulbs Remote Controlled (ACR)
- Steering Power Assisted w/Tilt Wheel
- Switches, Illuminated Weatherproof Rockers & Electronic Dimmer Control
- Systems Monitor, Digital LCD For Pump Monitoring

## **Electronics**

- Raymarine G Series 15" Screen Radar/Plotter
- Raymarine open array, FLIR thermal imaging camera, Auxiliary Display
- Autopilot, Raymarine Ray pilot ST 8002+
- VHF Radio, Raymarine 240 w/Remote Speaker & 8' Fiberglass Antenna
- Electronics Circuit, 12V/50 Amp

#### **Electrical Systems:**

- Batteries, 8-D w/Boxes (4)
- Battery Charger/Converter, 240V/50 Amp/24V
- Battery Charger Overcurrent Protection

ISLAND ESCAPE — SEA RAY Page 14 of 23

- Battery Equalizer, 65 Amp (2)
- Battery Solenoid Switches, 12V (2) & 24V (3)
- C-Phone System Internal Station-to Station Intercom w/Ship-to-Shore Ability from all Phone Outlets (w/Phone Shore Cord Plugged In)
- Cable Television System w/Inlet (Includes Phone Inlet & Phone Shore Cord), TV Shore
- Cord, Coax Outlets, Gain Control & Antenna
- Panel, Circuit Breaker Remote
- Panel, DC Main Breaker
- Panel, Main Distribution AC
- Panel, Main Distribution DC
- Shore Power, Secondary Cable master (Glendinning) 120V/50 Amp w/85' Cord & Wireless Remote
- Shore Power, Cable master (Glendinning) 240V/50 Amp w/85' Cord & Wireless Remote
- Shore Power Isolation 120V/50 Amp, 240V/50 Amp
- Wiring, Color-Coded w/Chafe Protection

#### Generator:

 21.0kW Onan – Diesel (240V/60 Cycle) w/Sound Shield, Remote Start, Muffler, Closed Cooling, Fuel Filter, Seacock & Seawater Strainer

#### Air Conditioning/Heating:

- Cabin -Zone-Controlled Reverse-Cycle SplitSystem,240V(Compressor Units in Engine Room, Air Handlers in Cabin)(48,000BTU) - Custom Integral Vent System
- Sunroom Reverse-Cycle Split System 240V(Compressor Unit in Engine Room, Air Handlers in Sunroom) (40,000BTU)

# **Engine Room**

- Bilge Pumps, 24V Automatic (2)
- Bilge Pumps, 24V Automatic High Water (2 Bilge, 1 Cabin)
- Blowers, 24V Bilge (2)
- Exhaust, Underwater Patented
- Engine Drip Sumps
- Fan, Oscillating 120V
- Fire Extinguishers
- Fire Suppression System Automatic w/Diesel Shutdown, Override & Manual Pull
- Freshwater Cooling
- Gel-Coated Engine Room
- Insulation, Engine Room 2" w/Loaded Vinyl Barrier
- Ladder, Stainless Steel Removable
- Lighting, 24V
- Oil Changer System Engines, Transmissions & Generator

ISLAND ESCAPE — SEA RAY Page 15 of 23

# **Fuel System**

- Crossover Fuel System (Generator Only)
- Fuel Filters, (3) (Racor) (2) 75-1000MAX (Dual) for Engines (1) 500MAX for Generator
- Fuel Lines, USCG-Type A-1
- Fuel Tanks, Aluminum w/Ultrasonic Sending Units & Manual Shut-off Valves

#### Water System:

- Freshwater Wash down Spigots w/Hoses Transom, Engine Room & Anchor Locker
- Pressure Water System w/24V Pump & Charcoal Filtration System
- Shower, Cockpit-Hot & Cold
- Water Inlet, Dockside
- Water Heater, 240V (20-Gallon)
- Water Manifold System

## **Waste System**

- Central Drain System
- Head System (Vacu Flush) Electric
- Holding Tank Level Indicators MDP & Heads
- Holding Tank w/Dockside Pump-Out (70 Gallon)
- Macerator w/Seacock Interlock System
- Sump Box w/Automatic Pump & Hinged Service Lid

#### **Underwater Gear:**

- Bonding System w/Zinc Hull Plates (2)
- Propeller Shafts, 2.5" Stainless Steel (2) Aquamet 22
- Propellers Veem Nibral 4-Blade Cup
- Rudders Manganese-Bronze w/Stainless-Steel Posts
- Seacocks on all Underwater Fittings
- Seawater Strainers
- Shaft Logs, Dripless w/Extra Seal Carrier Kit
- Struts Manganese-Bronze
- Trim Tabs, Hydraulic

#### **Exclusions**

Owner's personal belongings.

## **Disclaimer**

ISLAND ESCAPE — SEA RAY Page 16 of 23

The Company offers the details of this vessel or yacht in good faith but cannot guarantee or warrant the accuracy of this information nor warrant the condition of the vessel. A buyer should instruct his representatives, agents, or his surveyors, to investigate such details as the buyer desires validated. This vessel or yacht is offered subject to prior sale, price change, or withdrawal without notice.

ISLAND ESCAPE — SEA RAY Page 17 of 23

# **PHOTOS**

**Starboard Bow Profile** 



**Foredeck** 



**Bow** 



**Stern Profile** 



**Port Side Detail** 



**Port Side Detail** 



ISLAND ESCAPE — SEA RAY Page 18 of 23

## **Swim Platform**




**Transom** 



**Aft Deck** 



**Aft Deck** 



Main Deck/Sunroom



**Main Deck Seating** 



ISLAND ESCAPE — SEA RAY Page 19 of 23

# **Main Deck Seating**



**Main Deck Seating Facing Aft** 



Helm



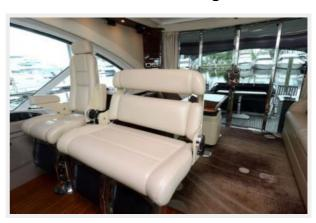
**Helm Controls** 



**MAN Monitors** 



**Helm Chairs Facing Aft** 




ISLAND ESCAPE — SEA RAY Page 20 of 23

## Sunroof



**Salon Entertainment** 



**Stairs to Main Deck** 



Salon



Salon



Salon/Galley



ISLAND ESCAPE — SEA RAY Page 21 of 23

Galley



Galley



**Master Stateroom** 



**Master Stateroom** 



**Master Bath** 



**VIP Stateroom** 



ISLAND ESCAPE — SEA RAY Page 22 of 23

**Guest Stateroom** 



**Guest Bath** 



**Electric Panel** 



Washer/Dryer



**Engine Room** 



ISLAND ESCAPE — SEA RAY Page 23 of 23

# **CONTACTS**

Andrey Shestakov, leading yacht broker of the sales department of Shestakov Yacht Sales Inc. Shestakov Yacht Sales Inc., the official representative of the Miami/Fort Lauderdale FL headquarters.

## **Contact details**

Email:

Web: shestakovyachtsales.com/en/

andrey@shestakovyachtsales.com

# **Telephones**

USA: +1(954)274-4435

#### Office hours

Monday - Saturday: 9:00 - 21:00 EDT

Sunday: closed

# **Address**



Harbour Towne Marina, 850 NE 3rd St, STE 213, Dania, FL 33004