

DONA RE — JIM SMITH



Builder: JIM SMITH **LOA**: 60' 0" (18.29m)

Year Built: 2016 **Beam**: 18' 5" (5.61m)

Model: Walkaround Max Draft: 5' 0" (1.52m)

Price: PRICE ON APPLICATION Cruise Speed: 31 Kts. (36 MPH)

Location: United States **Max Speed**: 39 Kts. (45 MPH)

Our experienced yacht broker, Andrey Shestakov, will help you choose and buy a yacht that best suits your needs **Dona Re** — **JIM SMITH** from **our catalogue**. Presently, at **Shestakov Yacht Sales Inc.**, we have a wide variety of yachts available on **our sale's list**. We also work in close contact with all the big **yacht manufacturers** from all over the world.

If you would like to buy a yacht **Dona Re** — **JIM SMITH** or would like help answering any questions concerning purchasing, selling or chartering a yacht, please call +1(954)274-4435

Dona Re — JIM SMITH

TABLE OF CONTENTS

TABLE OF CONTENTS	2
SPECIFICATIONS	4
Basic Information	4
Dimensions	4
Speed, Capacities and Weight	4
Accommodations	4
Hull and Deck Information	4
Engine Information	5
DETAILED INFORMATION	6
Vessel Walkthrough	6
Cockpit	6
Deck and Hull	6
Bridge	7
Electronics and Navigational Equipment	7
Galley	8
Master Stateroom	8
Guest Stateroom	8
Electrical System	8
Engine Room / Mechanical Equipment	9
2018 Updates	9
Remarks	9
Exclusions	10
Disclaimer	10
PHOTOS	11
CONTACTS	15
Contact details	15
Telephones	15
Office hours	15

Dona Re — JIM SMITH Page **3** of **15**

Address 15

Dona Re — JIM SMITH Page 4 of 15

SPECIFICATIONS

Basic Information

Category: Walkaround Model Year: 2016

Year Built: 2016 Country: United States

Vessel Top: Full / Tuna Tower Cockpit: Yes

Dimensions

LOA: 60' 0" (18.29m) **Beam**: 18' 5" (5.61m)

Max Draft: 5' 0" (1.52m)

Speed, Capacities and Weight

Cruise Speed: 31 Kts. (36 MPH) Cruise Speed RPM: 1950 Kts.

Max Speed: 39 Kts. (45 MPH) Max Speed RPM: 2470 Kts.

Displacement: 60000 Pounds Water Capacity: 250 Gallons

Holding Tank: 25 Gallons Fuel Capacity: 1450 Gallons

Accommodations

Total Cabins: 2 **Total Heads**: 2

Hull and Deck Information

Hull Material: Cold Molded Deck Material: Teak

Hull Color: Yello Hull Finish: Aluminum

Dona Re — JIM SMITH Page **5** of **15**

Engine Information

Engines: 2 Manufacturer: MTU

Model: M94 Engine Type: Inboard

Fuel Type: Diesel

Dona Re — JIM SMITH Page 6 of 15

DETAILED INFORMATION

Vessel Walkthrough

Moving to the helm through the oversized air conditioned bridge deck area you will find a great area for entertaining with full seating for ten. This area features teak decking custom bench seating with rod storage below complimented by a teak dinette table. Stepping down five steps into the cabin brings you to the galley. This area is accented by modern style cut pure white stone countertops with teak cabinetry and surrounded by rich satin finished teak throughout along with teak and holly floors. The galley features two flush mounted induction burners along with a flush mounted stainless steel sink, under counter custom refrigeration as well with an abundance of storage. Moving forward to starboard is the master stateroom featuring a queen berth and a huge head and shower. Across to port is the full oversized guest head and shower. All the way forward in the bow is the guest stateroom with side-by-side oversized berths.

Cockpit

Massive cockpit for serious anglers to maximize use of space. Teak deck and covering boards accent this area with access to an in-deck live well and fish box. This area offers a giant custom freezer with a full rigging station.

- Custom Cockpit Sunshade with Poles
- Teak Bridge Deck
- Teak Covering Boards
- Bait Prep Center and Storage Cabinet
- Custom Rigging, Fillet Table Mounts on Transom
- Huge In-deck Fish Box
- (1) Dometic Ice Maker
- Custom Freezer
- Saltwater and Freshwater Wash Downs in Cockpit
- Second Freshwater Wash Down in Foredeck
- (8) Rod Holders in Cockpit
- (4) Rod Holders Forward
- (4) Electric Reel Outlets Under Gunnels in Bow and Cockpit
- Removable Dive Ladder with Hidden Sockets in Tuna Door

Deck and Hull

- Humphree Trim Tabs
- Non-skid Painted Decks

Dona Re — JIM SMITH Page 7 of 15

- Bait Well
- Freshwater Dockside Connections
- Fresh Dockside Water Connection with Pressure Reducing Valve
- (6) Stainless Steel Recessed Back Plate Cleats: 2-Standard, 4-Accon Marine 10"
 Pop-up Cleats
- (5) Single Color THX301 Lumishore Underwater Lights: (3) in Transom, (2) Down
- Anchor Locker with Fresh Water
- 30' Anchor Chain with 600' Braided Line
- Sun Pad Forward of Bridge
- LCD Under Gunnel Lighting
- Custom Stainless Steel Muir Storm VR3500 24V/1500W Windlass Bow Pulpit with Roller

Bridge

- Custom Jim Smith Bridge Console Design for Electronics Behind Tinted Glass
- (2) Helm Chairs with 4" Stanchion
- A/C Throughout Bridge
- 5" Danforth Compass
- Bench Seating Port, Starboard with Teak Dinette Table and Rod Storage Under Bench Seating
- Drink Box / Ice Box in Bridge Deck
- Teak Deck
- Palm Beach Tuna Tower
- 41' Rupp Outriggers
- (2) Miya Epoch US-9R Electric Reels
- 12 Volt Electric Reel Outlets: (4) in Cockpit, (2) in Bow Area
- JL Audio Speakers in Cockpit and Bridge

Electronics and Navigational Equipment

- Simrad Auto Pilot
- Full Garmin Electronics
- (1) Garmin 7616 Chartplotter with 16" Multi-touch Widescreen Display Cockpit
- (3) Garmin 7616 Chartplotters with 16" Multi-touch Widescreen Displays Bridge
- (1) Garmin 7612 Chartplotter with 12" Multi-touch Widescreen Display Tower
- Remote for Teaser Reels and Autopilot Tower
- (2) Standard Horizon GX2000 VHFs
- MTU Engine Displays: Bridge; Tower and Engine Room
- Intellian SAT TV
- Fusion Stereo System

Dona Re — JIM SMITH Page 8 of 15

Galley

- Teak Cabinetry
- Teak and Holly Floors
- Modern Style Cut Pure White Stone Countertops
- Stainless Steel Sink
- 2-Induction Burners
- Custom Under Counter Refrigeration
- Storage Cabinets and Drawers
- 120 Volt Overhead and 12 Volt Indirect Lighting
- 120 Volt Duplex Ground Fault Electrical Outlet
- 12 Volt and 120 Volt Lights

Master Stateroom

- Oueen Berth with Drawers Underneath
- Night Stand
- · Hanging Locker
- TV, VCR/DVD
- LED 12 Volt Indirect Reading and 120 Volt Overhead Lighting
- Oversized Full Head with Shower with Corian Countertops

Guest Stateroom

- Side-By-Side Oversized Berths with Drawers Underneath
- TV with DVD Player
- LED 12 Volt Indirect Reading and 120 Volt Overhead Lighting
- Access to Full Guest Head with Shower and Corian Countertops

Electrical System

- 21.5kW Onan Generator
- Low Oil Pressure, High Water Temperature and Bilge High Water Alarms
- Newmar Phase Three Smart Charger
- Xantrex 40amp Charger
- (6) 8D Batteries and Boxes
- 24V Sentry Battery Charger
- Vapor Proof Battery Switches
- AC/DC Circuit Breakers, Voltmeters and Amp. Meters on Master Control Panel
- 120V Duplex and Ground Fault Receptacles
- 50amp 240V Dockside Power with a 50' Cord

Dona Re — JIM SMITH Page 9 of 15

Acme Isolation Transformer XFMR 15KVA 120/240 50amp

Engine Room / Mechanical Equipment

Custom painted with snow white Awlgrip paint for a clean look and easy clean up. This area is very well laid out and easily accessible.

- Twin MTU 8V2000M94, 1250hp each
- Livos Technologies Engine Room Filtration and Fan System
- Gyro Stabilizer Model # M8000
- Double Racor Fuel Filters 79100FHV30 (upgrade from doubles)
- (5) Bilge Pumps Rule 2000
- Charles 40amp, 12 Volt 120VAC Power Supply
- Aeroquip Coast Guard Approved Fuel Lines
- Holley Hi-Performance Fuel Priming Pump
- Tides Marine Dripless Stuffing Box
- Dometic Ice Machine
- Dometic 1200gpd Water Maker
- 20-Gallon Hot Water Heater
- 2-Station SeaStar Power Steering
- Remote Engine Controls in Cockpit
- Bronze Underwater Through Hull Seacocks
- 110V HeadHunter Fresh Water System
- 2-Gallon Well-o-Troll Accumulator Tank
- HeadHunter Head System
- Kidde Fire System
- Tool Box (Painted White)

2018 Updates

Completed October 2018

- Bottom Job Completed
- Prop Speed Renewed
- Fire Equipment Renewed
- Life Raft Renewed
- Palm Beach Tower Fully Coated

Remarks

"Dona Re" is a masterpiece built by legendary Jim Smith. This 60' walkaround is truly incredible. Stepping in the massive cockpit is an anglers dream. With all her modern

Dona Re — JIM SMITH Page 10 of 15

amenities and full walkaround abilities, she is an unstoppable machine.

Exclusions


Owner's personal belongings.

Disclaimer


The Company offers the details of this vessel or yacht in good faith but cannot guarantee or warrant the accuracy of this information nor warrant the condition of the vessel. A buyer should instruct his representatives, agents, or his surveyors, to investigate such details as the buyer desires validated. This vessel or yacht is offered subject to prior sale, price change, or withdrawal without notice.

Dona Re - JIM SMITH Page **11** of **15**


PHOTOS




Dona Re - JIM SMITH Page **12** of **15**



Dona Re - JIM SMITH Page **13** of **15**



Dona Re - JIM SMITH Page **14** of **15**



Dona Re — JIM SMITH Page 15 of 15

CONTACTS

Andrey Shestakov, leading yacht broker of the sales department of Shestakov Yacht Sales Inc. Shestakov Yacht Sales Inc., the official representative of the Miami/Fort Lauderdale FL headquarters.

Contact details

Email:

Web: shestakovyachtsales.com/en/

andrey@shestakovyachtsales.com

Telephones

USA: **+1(954)274-4435**

Office hours

Monday - Saturday: **9:00 - 21:00** EDT Sunday: **closed**

Address



Harbour Towne Marina, 850 NE 3rd St, STE 213, Dania, FL 33004