


MY WAY — VIKING



Builder: <u>VIKING</u>	LOA : 55' 0" (16.76m)
Year Built: 2012	Beam : 17' 9" (5.41m)
Model: Motor Yacht	Max Draft : 5' 1" (1.55m)
Price: PRICE ON APPLICATION	Cruise Speed: 34 Kts. (39 MPH)
Location: United States	Max Speed: 40 Kts. (46 MPH)

Our experienced yacht broker, Andrey Shestakov, will help you choose and buy a yacht that best suits your needs **My Way — VIKING** from **our catalogue**. Presently, at **Shestakov Yacht Sales Inc.**, we have a wide variety of yachts available on **our sale's list**. We also work in close contact with all the big **yacht manufacturers** from all over the world.

If you would like to buy a yacht **My Way — VIKING** or would like help answering any questions concerning purchasing, selling or chartering a yacht, please call **+1(954)274-4435**

TABLE OF CONTENTS

TABLE OF CONTENTS	2
SPECIFICATIONS	3
Overview	3
Basic Information	3
Dimensions	3
Speed, Capacities and Weight	3
Accommodations	4
Hull and Deck Information	4
Engine Information	4
DETAILED INFORMATION	5
Accommodations	5
Exclusions	14
Disclaimer	14
PHOTOS	15
CONTACTS	20
Contact details	20
Telephones	20
Office hours	20
Address	20

SPECIFICATIONS

Overview

This 2013 55' Viking BAD COMPANY EDITION is loaded with options and ready to fish immediately! Equipped with tuna tubes, custom live bait well system, upgraded new SK9 Seakeeper gyro stabilizers, extra fuel, stairs to flybridge, traditional tournament helm with single lever controls, designer decor, teak cockpit, custom PBT tower, extensive AME electronics including sonar, FLIR and (4) KEP 17" Bridge monitor displays. Fresh Kingston gray hole paint full service on all systemsNine man 2000 and our service

Great opportunity and tone one of the most customized 55' Viking on the market today!

Basic Information

Category: Motor Yacht

Sub Category: Convertible

Model Year: 2013

Country: United States

Dimensions

LOA: 55' 0" (16.76m)

Beam: 17' 9" (5.41m)

Year Built: 2012

Max Draft: 5' 1" (1.55m)

Speed, Capacities and Weight

Cruise Speed: 34 Kts. (39 MPH)	Max Speed: 40 Kts. (46 MPH)
Displacement: 77700 Pounds	Water Capacity: 225 Gallons
Holding Tank: 100 Gallons	Fuel Capacity: 1605 Gallons

Accommodations

Total Cabins: 3

Total Berths: 6

Total Heads: 2

Hull and Deck Information

Hull Material: Fiberglass

Engine Information

Engines: 2

Manufacturer: MAN

Model: V-12 CRM

DETAILED INFORMATION

Accommodations

Sleeps six owners and guests in three Staterooms for a total of six berths. One Master Head with shower, one Guest Head with shower.

Enter the Salon - The Salon provides the feel of a much larger vessel with nearly 18' of beam and using every inch of space to its full potential. To port, the L-shaped lounge seating has storage underneath and is perfectly situated to view the large flat-screen TV. The TV also overlooks the spacious dinette area conveniently located opposite the Galley. Together these features provide an inviting interior ideal for relaxing and entertaining.

The Galley is designed and located to serve the dinette and Main Salon areas. The custom countertops accent the teak cabinetry. The Galley island offers dual egress ways and houses the built-in Sub-Zero refrigeration and freezer units. Comfortable bar stools are useful and stylish. Large and deep storage offer maximum convenience and capacity and the sides of the cabinets and drawers are finished with teak and maple. The Galley also includes a microwave oven / convection oven, a three-burner, electric range and a garbage disposal.

Down the Companionway is the Three-Stateroom, Two-Head Layout. The Companionway has access to the Staterooms and Guest Head. Also, the washer and dryer are conveniently complemented with a nearby linen locker.

The Master Stateroom has a custom inner-spring mattress and private access to the private Master Head. The large walk-around berth has storage underneath and a custom upholstered headboard. Plenty of storage and space allow for long comfortable trips on board. The Master Stateroom Head is spacious and is privately accessed from the Master Stateroom.

The Forward Guest Stateroom has the VIP crossover bunk configuration. This Stateroom is accessed from the Companionway and also has its own private access to the Guest Head. The Port Guest Stateroom features comfortable side-by-side berths with custom Viking mattresses and private access to the Guest Head. The Guest Head is located to port and has access from the Companionway as well as the forward and port Guest Staterooms and is decorated with custom wallpaper and Amtico flooring.

Salon

- Teak valances
- Clear ice maker
- Silhouette blinds

- Decor accessory kit
- Full canvas carpet runner
- Dimmers for spreader lights
- Dimmer on overhead LED lights
- 40" Samsung HD flat-screen TV
- Canvas covers for dinette seating
- Amtico flooring at Salon entrance
- Salon door w/ electric door opener
- High gloss finished teak throughout
- Bose Surround Sound Home Theater System
- Custom Cocktail table w/ storage
- Seating for (4) at dinette w/ storage under seating
- Teak cabinetry & drawers w/ finished maple interior
- Teak dinette table w/ high gloss finish & teak pedestal
- Fixed, frameless side windows w/ tinted tempered glass
- Dewberry Style L-shaped lounge w/ storage in arm & underneath
- Overhead LED lighting recessed in headliner & indirect decorative rope lighting behind valances
- Air conditioning w/ reverse cycle heat w/ temperature control that circulates from behind the valances

Galley

- Satin nickel sink faucet
- Overhead LED lighting
- Custom Amtico flooring
- Garbage disposal in sink
- Corian countertops
- (3) burner recessed range stove
- (2) Ultra-leather bar stools without backs
- Water tank level gauge located in Galley sub-panel
- Microwave oven / Convection oven located in upper Galley cabinet above sink
- Sub-Zero large capacity, deep-drawer, under-counter refrigerator w/ varnished teak face
- Sub-Zero large capacity, deep-drawer, under-counter freezer w/ varnished teak face w/ ice maker
- Storage cabinets & drawers in lower Galley w/ varnished teak doors & faces w/ finished maple interiors
- Storage cabinets in upper Galley w/ varnished teak doors w/ deep pullout drawers w/ slides for smooth movement & latches to keep drawers in one place while underway

Companionway

- Custom headliner
- Carpeted flooring & steps
- Overhead LED lights recessed in headliner
- Central vacuum unit connection w/ accessories
- Awlgrip bilge areas w/ access hatches & lighted
- Costa made canvas carpet runners w/ step covers
- Laundry center w/ 2 in 1 unit on top shelf

Master Stateroom, Starboard

- Fitted sheets
- Custom headliner
- Custom wallpaper
- 26" HD flat-screen TV
- Custom carpet flooring
- Overhead reading lights
- (2) Large drawers under bed
- Custom full height headboard
- Extra-large credenza drawers
- Dimmer on overhead LED lights
- Entry credenza w/ drawer storage
- Hanging locker w/ finished maple interior
- Private access to Master Head with shower
- Designer style quilted bedspread w/ pillow shams
- Decorative indirect rope lighting from underneath bed platform
- (2) Teak end tables w/ hardwired lamps & drawer & door storage
- Air conditioning w/ reverse cycle heat w/ temperature control that circulates from behind a valance
- Large walk-around queen berth w/ innerspring mattress, a custom upholstered headboard & lift up top w/ gas pistons & finished maple interiors for storage underneath

Guest Stateroom, Forward

The Forward Stateroom has the VIP crossover bunks with lift-top storage under the lower bunk and is accessed from the Companionway and also has it's own private access to the Guest Head.

- Carpeting
- Fitted sheets
- Custom headliner
- Custom wallpaper
- 19" HD flat-screen TV
- Private access to Head

- Dimmers on overhead LED lights
- Hanging locker w/ maple finished interior
- Deck hatch above w/ screen & black-out shade
- 12volt Stereo system w/ CD player, DVD player
- Air conditioning w/ reverse cycle heat w/ temperature control
- VIP Crossover bunks w/ custom upgraded mattresses & lift-top storage under lower bunk

Guest Stateroom, Port

- Carpeting
- Fitted sheets
- Hanging locker
- Custom wallpaper
- 19" HD flat-screen TV
- Private access to Head
- Overhead LED lights w/ dimmer
- Storage drawer under hanging locker
- Storage cabinet above outboard bunk
- 12volt Stereo system w/ CD player, DVD player
- Side-by-side berths w/ custom upgraded mattresses
- Quilted bedspreads in designer style w/ pillow shams
- Air conditioning w/ reverse cycle heat w/ temperature control

Master Head

The Master Head is spacious and is privately accessed from the Master Stateroom.

- Mirrored ceiling
- Custom wallpaper
- Wallpaper boarders
- Fiberglass stall shower
- Custom Amtico flooring
- Exhaust fan w/ vent soffit
- Teak face on lower vanity
- Mirror around upper vanity
- Custom Corian vanity top
- Brushed nickel towel bars & rings
- Satin nickel faucet & shower fixtures
- Air conditioning / heat with vent in soffit
- Medicine cabinet w/ mirrored door above vanity
- Overhead LED lights recessed in soffit & in ceiling
- Single piece glass shower door w/ satin nickel hardware
- Headhunter Head System w/ overboard discharge & holding tank

Guest Head, Forward Port

The Guest Head is located to port and has access from the Companionway as well as the forward and port Guest Staterooms.

- Exhaust fan
- Mirrored ceiling
- Custom wallpaper
- Custom Amtico flooring
- Teak face on lower vanity
- Mirror around upper vanity
- Brushed nickel towel bars & rings
- Medicine cabinet w/ mirrored doors
- Satin nickel faucet & shower fixtures
- Air conditioning / heat with vent in soffit
- One piece custom frameless shower door
- Overhead LED lights recessed in soffit & in ceiling
- HeadHunter Head System w/ overboard discharge & holding tank discharge

Flybridge

The Center Console Helm is the perfect Command Station with 360 degree visibility and built-in electronics stowage above and more stowage below. Deep compartments provide room for the custom Atlantic Marine Electronics Package as well as accessory switches for yacht systems. More electronics are mounted in the drop-down overhead box along with electric teaser reels. Two custom Helm chairs and comfortable lounges with storage below invite guests to relax and enjoy the ride.

- Custom cushions
- Bridge freezer box
- Fiberglass hem pod
- Helm air conditioning
- Top mount controls on helm pod
- Freshwater sink (port side)
- Electronic trolling valves
- Recessed electronic boxes
- Fresh water outlet on Bridge
- Refrigerated Bridge drink box
- Center Console walk-around Helm
- Compass in recessed electronics box
- Removable Flybridge jump seat backrest
- Under Helm access w/ lights & storage space
- Dedicated water feed for Tower w/ labeled shut-off valve in forward locker
- Electronic single-lever controls for Helm pod w/ bow thruster button in handles

- (8) Rod holders w/ polished weld to aft Flybridge rail
- Drop down electronics box w/ electric actuator on switch
- Lounge seating to port & starboard & at forward end of Helm Console, hinged for access to storage under seats
- Recessed radio boxes, large radio boxes on port & starboard sides of Console w/ switch panel inside painted Satin Black
- Recessed electronics boxes in Console for custom Electronics Package that is easily viewable & protected from the elements by acrylic fitted lids w/ gaskets & stainless steel gas pistons

Tuna Tower

The Palm Beach Towers built Tuna Tower is ideal for sighting those tournament winning fish and offers another Helm to run the boat with great visibility!

- Bench seating w/ backrest
- Control box cover for Tower Helm
- Fresh water wash down hookup in tower
- Control box Helm w/ flush-mounted compass
- (2) Recessed tri-color lights in Tower platform
- (2) Recessed tri-color lights in Tower buggy top
- Molded 2-in-1 Lumitec LED spreader light pod (aft)
- Molded in navigation lights (port, starboard & stern)
- Antenna mount SAT TV dome molded fiberglass pod
- MIYA EPOCH US #9-HD 24v teaser reels w/ remotes
- Molded single Lumitec LED spreader light pod (forward)
- EZ2CY 3-sided enclosure w/ air vents in forward top panels
- Antenna mount SAT phone dome on hardtop molded fiberglass
- Molded single Lumitec LED spreader light forward on platform
- (6) Recessed Lumitec tri-color LED lights (Red, White & Blue)
- (6) Rod holders polished aft legs down by Cockpit (3 each side)
- Molded single Lumitec LED spreader light pod (port & starboard)
- 41' Rupp "Big Riggs" HD outriggers w/ 3-spreader bridge release super aft bar
- Palm Beach Towers Tuna Tower w/ molded top & 7' gap & brushed aluminum piping

Helm/Electronics and Navigation

The custom Electronics Package was outfitted by Atlantic Marine Electronics provides superior state-of-the-art navigation and entertainment systems.

- Custom helm design
- Lumishore under water lights
- (3) KEP Marine 17" monitors
- Panasonic 2-Line cordless phone

- Icom VHF Command Mic in Tower
- KVH Trac phone SAT Phone System
- Icom VHF Command Mic in Cockpit
- Furuno NAV NET 8" plotter in Tower
- Furuno RD33 data organizer & display
- Furuno NAV NET 3D 25kW 96nm radar
- KVH Tracphone V3-IP white base w/ ICM
- Furuno NAV NET 3D 8.4" display in Tower
- (2) Furuno NAV NET 3D MFDBB GPS / Plotter
- Furuno NAV NET 3D DFF3 1 3kW sounder
- (2) Icom IC-M604 VHF radios w/ external speakers mounted in teaser reel box
- GOST PM-Mini IR Ball cameras (Three in Engine Room, one viewing Salon and one viewing cockpit)
- Side power thruster control joysticks
- Second radar Fruruno Navnet 3D 24" Radome 4kW 36NNM
- Furuno GP33 w/ WAAS
- Furuno Navnet 3DHUB101
- Furuno Transducer FRP28KHZ
- Furuno RD33 (2nd station in tower)
- Furuno sonar 150KHZ 12kW 72NM radar
- Furuno Navpilot 711
- Furuno thermal & low light imaging camera
- Furuno autopilot (2nd station in tower)
- ACR RCL 24V Spotlight

Deck

- NEW Kingston Grey painted by Viking (2017)
- White rub rail
- West Coast BCE style bow rail
- Painted mask Black
- Anchor w/ line & chain
- Anchor bracket in anchor locker
- BCE style bow pulpit
- Stainless steel gas springs for anchor locker hatch
- Lewmar V4 SS Windlass w/ stainless steel bow cap guide
- Fresh water wash down at bow inside anchor locker
- Side mounted handrails that follow top of Salon window

Engine and Mechanical Equipment

The Delta-T Engine Room ventilation system incorporates supply and discharge fans for proper air supply and water intrusion suppression. A gauge package, plus remote engine start/stop switches, are accessible immediately inside the Engine Room access door. The centralized sea-water supply system saves weight and room. Valves and fittings are labeled, and chafe gear protects wiring and hoses where needed. Fiberglass Hill side fittings. In addition to high capacity bilge pumps, clean out pumps in the keel area, plus additional condensate pumps for the air conditioning and refrigeration systems help keep the bilge dry. All bilge areas are sealed with awlgrip coatings as are brass thru-hull fittings in the Engine Room, Lazarette and forward bilge areas.

- Hot water heater
- DC bow thruster
- (2) Seakeeper M9000 Gyro Stabilizers
- Sonar
- Twin 1550 hp. Diesel I/B 2016 MAN V-12's w/ 1700 hrs.
- 2000 Hour Service completed by Ace Marine (2018)
- 1400 gal. GPD Water maker w/ auto back flush
- Snow White fuel filters
- 24v Fuel priming pumps
- 24v DC Ship's service throughout
- Gas / water separator for generator
- Fresh water supply in Engine Room
- Electric 24v DC fuel transfer system
- Delta T Engine Room Ventilation System
- 1400 GPD Water maker w/ auto backflush
- 110v Outlet on aft bulkhead at Entranceway
- External sea strainers for main engine pick-ups
- Line from oil change system to Cockpit dockside box
- Backup pump for sea water system plumbed in parallel
- Racor fuel / water separators for main engines & generators
- Tee in dockside water manifold to fill water tank from Cockpit
- AC & DC Engine Room lights w/ switch at Engine Room entrance
- Awlgrip brass thru-hulls & sea strainers in Engine Room & forward bilges
- Oil changing system, gear type pump for main engines, transmissions & generators
- Fire suppression system automatically or manually operated & tied into main engine & generator ignition systems w/ override
- Bilge pumps w/ additional clean-out pumps in keel area linked into monitoring system & connected to float switches for automatic & manual operation

Cockpit/Fishing Equipment

Every inch of the 151 sq. ft. Cockpit earns its keep! The flying bridge overhang provides shade and spray protection over the observation Mezzanine which houses a freezer and other storage. The Cockpit is complete with everything needed to fish for fun or competitively, and in the center of the deck is the teak four-rod rocket launcher

- Awlgrip Lazarette
- Adjustble teak table
- Teak Rocket launcher
- (4) Rupp rod holders
- Transom live well / fish box
- Livewell in sole
- Refrigerated sole fish box
- Teak swim platform
- 15" LCD monitor
- Lumishore under water lights
- Split lid for Cockpit fish boxes
- Custom Teak & Mezzanine stairs
- (2) Recessed in-Deck fish boxes
- (2) Cablemasters for shore cords
- Freezer storage in Mezzanine seat
- Blue lighting under Cockpit coaming
- Refrigerated port Mezzanine step box
- Quick disconnect for oil change system
- Mezzanine Cockpit w/ custom cushions
- Gaskets for all lids, doors & access doors
- Ice machine discharge into Cockpit sole box
- Self bailing Cockpit w/ large Cockpit scuppers
- Storage lockers under port & starboard coamings
- Y-valve for fresh & salt water wash down in Cockpit
- Engine Room access w/ hatch & ladder to Engine Room
- Tri-Color lights (Red, White & Blue) in Cockpit overhang
- Sea water supply & fitting for additional on-Deck live well
- Fresh water wash down located in side locker under gunwale
- Cable TV & telephone connections located in port side locker
- Lazarette hatch w/ access to steering, trim tabs & drain pumps
- (2) 12v Outlets forward under coaming, (1) on each side (20 amp max)
- Refrigerated drink box under mounted in Salon step for direct access from Cockpit
- Salon door, molded fiberglass sliding electric door w/ frameless window & teak interior
- Side locker w/ storage for gaffs & accessories located in port side locker w/ hinged door
- Dockside water connection w/ pressure reducing valve in starboard side locker under gunwale
- Exterior fiberglass stairs from Cockpit to Bridge
- Electronic Cockpit controls
- Stern thruster

- BCE Style transom box
- Tuna tubes in transom
- Mezzanine Cockpit tackle storage
- Cockpit air conditioning
- On-deck live well
- Crushed ice machine dumps into stbd.
- Mezzanine box

Electrical System/Equipment

- Battery chargers
- Battery distribution panel
- Onan 21.5kW generator with 3320 hours
- Onan 13.5kW generator with 3661 hours
- Bonded electrical system w/ ground plate
- Battery parallel system for main engines & generator start
- (2) 24v Independent battery banks mounted in fiberglass storage box

Additional Features/Equipment

- Custom Grey boot stripe
- Awlgrip anchor locker
- Fiberglass side thru-hulls
- Sliding fender track under rub rail
- Prop pockets to reduce draft
- Oval exhaust outlets (linear exhaust)
- Magnetic switches for all bilge lights
- Additional fuel tank forward for a total of (3) tanks
- Awlgrip Engine Room, Lazarette, forward bilge & anchor locker


Exclusions


Owner's personal belongings.


Disclaimer

The Company offers the details of this vessel or yacht in good faith but cannot guarantee or warrant the accuracy of this information nor warrant the condition of the vessel. A buyer should instruct his representatives, agents, or his surveyors, to investigate such details as the buyer desires validated. This vessel or yacht is offered subject to prior sale, price change, or withdrawal without notice.


PHOTOS











CONTACTS

Andrey Shestakov, leading yacht broker of the sales department of Shestakov Yacht Sales Inc. Shestakov Yacht Sales Inc., the official representative of the Miami/Fort Lauderdale FL headquarters.

Contact details

Email: andrey@shestakovyachtsales.com

Web: shestakovyachtsales.com/en/

Telephones

USA: +1(954)274-4435

Office hours

Monday - Saturday: 9:00 - 21:00 EDT

Sunday: closed

Address



Harbour Towne Marina, 850 NE 3rd St, STE 213, Dania, FL 33004