

## CHECKED OUT — WESTPORT



**Builder:** WESTPORT

**Year Built:** 2015

**Model:** Motor Yacht

**Price:** PRICE ON APPLICATION

**Location:** United States

**LOA:** 112' 0" (34.14m)

**Beam:** 23' 6" (7.16m)

**Max Draft:** 5' 6" (1.68m)

**Cruise Speed:** 22 Kts. (25 MPH)

**Max Speed:** 26 Kts. (30 MPH)

Our experienced yacht broker, Andrey Shestakov, will help you choose and buy a yacht that best suits your needs **CHECKED OUT — WESTPORT** from **our catalogue**. Presently, at **Shestakov Yacht Sales Inc.**, we have a wide variety of yachts available on **our sale's list**. We also work in close contact with all the big **yacht manufacturers** from all over the world.

If you would like to buy a yacht **CHECKED OUT — WESTPORT** or would like help answering any questions concerning purchasing, selling or chartering a yacht, please call **+1(954)274-4435**

# TABLE OF CONTENTS

TABLE OF CONTENTS	2
SPECIFICATIONS	5
Overview	5
Basic Information	5
Dimensions	5
Speed, Capacities and Weight	5
Accommodations	6
Hull and Deck Information	6
Engine Information	6
DETAILED INFORMATION	7
Salon	7
Dining	7
Galley	7
Master Stateroom	8
Master Head	8
VIP Stateroom	9
Port guest Stateroom	9
Starboard Guest Stateroom	9
Pilothouse	10
Engine Room	11
Aft Deck	12
Swim Platform	12
Foredeck	13
Fly Bridge	13
Boat Deck	14
Hardtop	14
Disclaimer	15
Exclusions	15

Disclaimer	15
PHOTOS	16
Salon	16
Dining	16
Galley	16
Aft Deck	16
Aft Deck	16
Aft Deck	16
Bow Seating	16
Bow Seating	16
Lower Companionway	17
Upper Companionway	17
Flybridge Wing Station	17
Creston	17
Day Head	17
Dining	17
Flybridge Bar	17
Bar	17
Flybridge helm	18
Flybridge	18
Hot Tub	18
Flybridge	18
Flybridge	18
Flybridge Settee	18
Flybridge	18
Companionway	18
Galley	19
Guest Stateroom	19
Guest Stateroom	19

Master Stateroom	19
Master Stateroom	19
Master Head	19
Master Head	19
Guest Head	19
VIP Stateroom	20
VIP Head	20
Pilothouse	20
Salon	20
Salon with TV	20
Salon	20
Profile	20
112' Westport 2016	20
Vessel layout	21
CONTACTS	22
Contact details	22
Telephones	22
Office hours	22
Address	22

# SPECIFICATIONS

## Overview

"CHECKED OUT" is one of the newest Westport 112' Raised Pilothouse Motoryachts currently available on the market. She features very tasteful up-scale, contemporary designed interior accommodations with up-graded Satin Finished Walnut Woods, Onyx Stone Counter Tops and Stainless Steel Features for an elegant look. Additional upgrades include: Naiad Zero Speed "At Anchor" Stabilizers, New Transom Design, New Interior Layout, Curved Salon Door. Exceptional Performance provided by low hour 16V 2000HP MTU's, Twin 65kw Northern Lights generators and a host of up-graded features and equipment make this a unique opportunity for a discriminating buyer.

"CHECKED OUT" has a home port of Deerfield Beach, FL.

Contact Listing broker for more information and showings.

## Basic Information

<b>Category:</b> Motor Yacht	<b>Sub Category:</b> Raised Pilothouse
<b>Model Year:</b> 2016	<b>Year Built:</b> 2015
<b>Country:</b> United States	<b>Fly Bridge:</b> Yes

## Dimensions

<b>LOA:</b> 112' 0" (34.14m)	<b>Beam:</b> 23' 6" (7.16m)
<b>Max Draft:</b> 5' 6" (1.68m)	

## Speed, Capacities and Weight

<b>Cruise Speed:</b> 22 Kts. (25 MPH)	<b>Max Speed:</b> 26 Kts. (30 MPH)
<b>Water Capacity:</b> 1000 Gallons	<b>Holding Tank:</b> 600 Gallons
<b>Fuel Capacity:</b> 5480 Gallons	

## Accommodations

---

**Total Cabins:** 4

**Total Heads:** 5

**Captain Cabin:** True

**Crew Cabin:** 1

**Crew Berths:** 5

**Crew Sleeps:** 5

**Crew Heads:** 2

## Hull and Deck Information

---

**Hull Material:** Fiberglass

## Engine Information

---

**Engines:** 2

**Manufacturer:** MTU

**Model:** 16V2000

---

# DETAILED INFORMATION

---

## Salon

---

- Curved entry door from aft deck
- Up-dated contemporary new interior layout
- Satin finished Walnut trim
- Onyx Countertops
- Stainless steel fixtures
- Carpeted sole with runners Vinyl overhead
- Recessed overhead lights
- Five overhead stereo speakers
- Sofa, port and starboard
- Custom coffee table
- Two occasional chairs
- Fixed windows, four port and four starboard, with custom pleated shades on electric motors
- Fixed window, port and starboard aft athwartship, with blinds
- Samsung 65" LED television on lift in buffet separating dining area

## Dining

---

- Comfortable dining area with Walnut panels
- Carpeted sole Vinyl overhead
- Tray ceiling above dining table with custom lighting
- Built-in lockers, port and starboard, with crystal and flatware
- Custom flared mahogany dining table with eight chairs
- Buffet separating Dining/Salon
- Technicold air conditioning control

## Galley

---

- Marble island cooking station with 5 burner conductive cooktop, stainless steel vent hood, oven below and 3 barstool counter
- Laminate plank sole
- Vinyl overhead
- Recessed overhead lights
- Two recessed overhead speakers
- Marble counters
- Sub-Zero side-by-side refrigerator/freezer
- Miele microwave oven

- Overhead exhaust fan
- Sky light with shade
- Broan trash compactor
- Dual stainless steel sink with hot/cold Grohe water faucet with spray hose and with Insinkerator garbage disposal
- Instant hot water at sink Water filter
- Miele dish washer
- Raised dinette with L-shaped bench seating Island

## Master Stateroom

---

- The Master stateroom is access thru the port foyer with double doors including a walk up bar with sink and two wine coolers
- Carpeted sole Vinyl overhead
- Five overhead stereo speakers
- Recessed overhead lights
- 15-drawer dresser, starboard
- Port lights in recessed , two port and two starboard
- Two built-in end tables with marble tops
- Cedar-lined hanging locker, starboard aft, with overhead lights, safe
- Centerline California King berth
- Sofa, port
- Access to Ensuite head, port and starboard forward
- Two end tables with lamps, port
- Technicolor air conditioning control
- Samsung 42"LCD television
- Blue-Ray DVD
- Ipad2 with dock station

## Master Head

---

- Marble sole
- Vinyl overhead
- Marble vanity tops with Kohler sinks, custom hot/cold water faucets
- Royal Flush marine toilet
- Hamper Linen locker
- Mirrored doors to medicine locker Mirrored panel on forward bulkhead
- Shared shower, centerline, with marble tile sole and surround
- Two handheld showerheads with adjustable wall mount
- Four fixed mount shower heads



---

## VIP Stateroom

---

- The VIP features private access forward at starboard side of galley, with and Island queen berth and en suite head
- Carpeted sole
- Vinyl overhead
- Overhead escape hatch with interior cover with rope lighting
- Recessed overhead lights
- Two recessed overhead stereo speakers
- Wall-mounted reading light, port and starboard at head of berth
- Island queen berth , with drawer and storage beneath
- Dead light , port and starboard
- Pleated blinds
- Walk-in cedar closet, aft, with overhead light
- Settee, port
- Samsung 26" LED television
- Ipad 2 with Dock station
- Ipod 2 with dock station

---

## Port guest Stateroom

---

- Island Queen berth with four drawers
- Vinyl overhead panels
- Carpeted sole
- Two recessed overhead stereo speakers
- Nightstand, port and starboard, each with three drawers
- Technicold air conditioning control
- Bulkhead-mounted reading lamp at head of berth, port and starboard Two portlights in recessed area
- Bureau, port, with six drawers
- Samsung 26" LED television
- Ipad 2 with dock station
- Ipod2 with dock station
- Cedar-lined hanging locker with overhead light
- Full-length mirror on locker door
- Entrance to Ensuite head, port forward
- Four-drawer dresser, forward

---

## Starboard Guest Stateroom

---

- Single berth, inboard and outboard, each with matching bedspread, can be combined to make a double berth if needed

- Mirrored panel at head of each berth
- Nightstand with three drawers
- Technicold air conditioning control
- Two portlights in recessed area behind sheer blind
- Carpeted sole
- Vinyl overhead panels
- Recessed overhead lights
- Two recessed overhead stereo speakers
- Samsung 26" LED television
- Ipad 2 with dock station
- Ipod 2 with dock station
- Cedar-lined hanging locker with overhead light
- Access to bilge below inboard berth

---

## Pilothouse

---

- Laminate plank sole
- Vinyl overhead panels
- Recessed over headlights
- Two MTU engine displays
- Two overhead stereo speakers
- Crown helm chair
- Teak steering wheel
- Jastram rudder angle indicator
- Jastram helm input indicator
- Ritchie compass
- MTU single-lever engine controls
- Engine start and stop switches
- Exalto wiper/washer switches
- Bow thruster control
- Jog steering control
- Two ICOM IC-M604 VHF radios Furuno RD33 depth sounder
- Naiad stabilizer control panel
- Simrad AP70 autopilot
- Furuno GP-150 navigator
- Furuno 1200L video sounder
- Two Furuno Black Box 96-mile radars
- Six NEC LCD monitors for radars, sounder, CCTV,
- Westport vessel systems monitor, chart plotter
- Carlisle & Finch searchlight control
- Dinette, starboard aft
- Four steps to bridge, aft port with courtesy lights
- Six-step stairway to foyer, starboard, each with courtesy lights and handrail

- Navigation station, aft, with ICOM IC-M802 SSB radio, Furuno GP-150 GPS, Sea Key, KVH satellite telephone handset Furuno RD33 depth sounder VIC II systems monitor
- Curved bench seating
- Dual pedestal-mounted table
- Mirrored panels on aft bulkhead

## Engine Room

---

- Entrance via crew's quarters
- Fluorescent lighting fixtures with safety lenses
- Stabilizer pump off each engine
- Northern Lights 65-kilowatt generator, port and starboard, with full enclosures and fiberglass mufflers 930 hrs / 929 hrs
- Stabilizer actuator units, port and starboard
- Dual pump pressure gauges to stabilizer system
- Two electronic engine displays
- Engine ignition and start switches
- Two 110-volt bilge pumps to five-compartment manifold
- Closed-circuit television camera
- Dual Sea Pro 511 fuel filters to engines
- Dual Racor fuel filter to each generator
- Fuel transfer pump with Fill Rite monitor,
- 110-volt Fuel supply, transfer, and priming valves at forward bulkhead
- Eight AGM batteries in covered boxes, centerline to engines and house service
- Two engine fuel priming pumps
- Generator fuel priming pump
- Oil change pump
- Two halon release sensors
- Two Blue Water Legend watermakers, 1,200-GPD
- Dometic Spot Zero water softener
- Four watermaker media filters
- Worktable, storage above, and vise Snap On tool box
- Battery cut-off switches for: starboard DDEC, port DDEC, 24-volt pilothouse, 12-volt pilothouse, 24-volt engine room, starboard main, port main, two unlabeled
- Two Maxwell capstan breakers
- Two main engine alternator breakers
- 24 Ton Technicold chilled water air conditioning system with three compressors, chilled water pump, raw water pump, frequency drives
- Two 110-volt freshwater pumps
- Jastram hydraulic steering reservoir
- Bow thruster oil reservoir, starboard forward
- Two ASEA AC36VI 1 shore power converter

- Dive compressor
- Electric/automatic bilge pump, centerline aft
- High water alarm sensor
- 12-volt battery at each generator with cut-off switch
- Variable speed/direction blower, port and starboard
- Newmar PT-24-95F 24-volt battery charger
- Newmar PT-70A 12-volt battery charger
- Newmar PT-24-40 24-volt battery charger to main engine start
- Newmar PT-40 12-volt battery charger to generator batteries
- Bow thruster and auxiliary hydraulic system
- PTO off each generator
- Headhunter Tidal Wave waste treatment system

---

## Aft Deck

- Teak over fiberglass deck Two floodlights, aft
- Fiberglass overhead with recessed overhead lights, six overhead stereo speakers
- Aft seating with cushions
- Custom teak table on lift
- Bulwark storage lockers, port and starboard outboard
- Boarding gate, port and starboard, Carbon fiber boarding stair
- Entrance to crew area, starboard
- Seven steps up to bridge with sliding companionway hatch and stainless steel hand rail , starboard
- Built-in wet bar, port forward, with sink with hot/cold water faucet, icemaker; storage locker, Perlick refrigerator
- Seura 42" flat screen LED weatherproof television
- Ipad 2 with dock station
- Gangway, port and starboard , with breakaway gunwale CCTV camera
- Nine chairs with cushions

---

## Swim Platform

- Teak over fiberglass deck
- Five steps down from aft deck, port and starboard
- Three courtesy lights in each stairwell
- Stainless steel handrails on transom and at port and starboard stairwell
- Maxwell electric warping winches, port and starboard, with deck switch
- Stern cleats, port and starboard
- Freshwater washdown, port
- Passarelle in port stairwell
- Locker, port, with two 100-amp shore power cords on retractable reels

### Cablemaster control switches

- Four stainless steel safety rails at stern
- Watertight door at transom to crew companionway
- Locker, starboard , freshwater shower on hose with faucet, freshwater washdown

## Foredeck

---

- Fiberglass deck with non-skid 12" bell
- Stainless steel bow rail and stanchions with bow flagstaff
- Two Maxwell windlasses with capstans and wildcats and hand-held controls  
Anchor chain washdown , port and starboard
- Bow cleat, port and starboard Watertight hatch to chain locker
- Bow seating area with cushions, hatch , two courtesy lights , stereo speakers, cover
- Hatch to bow stateroom
- Bosun' s locker with storage
- Freshwater washdown outlet, port at bow seat
- Two 300-lb stockless anchors
- Anchor chain, 250' port and 350' starboard Circular bow seat
- Freshwater washdown , port

## Fly Bridge

---

- Fiberglass deck with non-skid
- Helm cover
- Mounted Stidd helm and companion chair with footrests and covers
- Two electronic engine displays
- MTU electronic engine controls
- Bow and stern thruster control
- Two Nauticomp monitors
- ICOM CommandMic
- Simrad AP70 autopilot
- Carlisle & Finch searchlight control
- Furuno radar control pad
- Windscreen
- Jastram rudder order
- Jastram rudder angle indicator
- Two MTU engine displays
- Furuno RD33 depth sounder Stainless steel steering wheel
- Wing station, port and starboard, each with MTU single-lever engine controls , jog control, thruster control, engine start/stop switches, rudder angle

indicator;cover

- Four stereo speakers in overhead
- Sliding door to pilothouse, port forward 24" lifering
- Curved benchseat, starboard, with cushions
- Custom teak oval table, deck courtesy lights , and storage
- Wet bar, port, with sink with Grohe hot/cold faucet,
- Wells electric grill aft,
- Perlick two-drawer refrigerator, storage locker below sink

## Boat Deck

---

- Fiberglass deck with non-skid, aft
- Nautical Structures NS25 hydraulic davit, 2,500-lb capacity, port; with telescopic boom extension
- Stairwell to aft deck, starboard
- Jacuzzi, port forward , with cover and control panel
- Two Zodiac 8-person life rafts
- L-shaped bench seating, starboard, with cushions, covers and pedestal-mounted table
- Tender chocks
- Novurania 460DL, Yamaha 90-horsepower four-stroke
- Sun lounge

## Hardtop

---

- Fiberglass with non-skid coating
- Two radar scanners
- Signal mast with forward navigation lights,
- Airmar weather station
- Triple trumpet horns
- Four GPS antennas
- Carlisle & Finch searchlight
- KVH TracPhone antenna
- KVH HD7 satellite television antenna
- KVH FB150 TracPhone antenna
- Anchor light
- 3 GPS antennas
- Wi Fi antenna
- FLIR camera
- Satellite radio antenna

---

## Disclaimer

---

he Company offers the details of this vessel in good faith but cannot guarantee or warrant the accuracy of this information nor warrant the condition of the vessel. A buyer should instruct his agents, or his surveyors, to investigate such details as the buyer desires validated. This vessel is offered subject to prior sale, price change, or withdrawal without notice.

**"CHECKED OUT" is a registered name and does not convey with sale.**

---

## Exclusions

---

Owner's personal belongings.

---


## Disclaimer

---


The Company offers the details of this vessel or yacht in good faith but cannot guarantee or warrant the accuracy of this information nor warrant the condition of the vessel. A buyer should instruct his representatives, agents, or his surveyors, to investigate such details as the buyer desires validated. This vessel or yacht is offered subject to prior sale, price change, or withdrawal without notice.

# PHOTOS


Salon




Dining




Galley




Aft Deck




Aft Deck




Aft Deck



Bow Seating




Bow Seating







**Lower Companionway**




**Upper Companionway**




**Flybridge Wing Station**




**Crestron**




**Day Head**




**Dining**




**Flybridge Bar**




**Bar**




**Flybridge helm**




**Flybridge**




**Hot Tub**




**Flybridge**




**Flybridge**




**Flybridge Settee**




**Flybridge**




**Companionway**




**Galley**




**Guest Stateroom**




**Guest Stateroom**




**Master Stateroom**




**Master Stateroom**




**Master Head**




**Master Head**




**Guest Head**




**VIP Stateroom**




**VIP Head**




**Pilothouse**




**Salon**




**Salon with TV**




**Salon**




**Profile**



**112' Westport 2016**



Vessel layout



# CONTACTS

---

Andrey Shestakov, leading yacht broker of the sales department of Shestakov Yacht Sales Inc. Shestakov Yacht Sales Inc., the official representative of the Miami/Fort Lauderdale FL headquarters.

## Contact details

---

Email: **andrey@shestakovyachtsales.com**

Web: [shestakovyachtsales.com/en/](https://shestakovyachtsales.com/en/)

## Telephones

---

USA: **+1(954)274-4435**

## Office hours

---

Monday – Saturday: **9:00 - 21:00** EDT

Sunday: **closed**

## Address

---



Harbour Towne Marina, 850 NE 3rd  
St, STE 213, Dania, FL 33004