

DONNA MARIE — HARGRAVE



Builder: <u>HARGRAVE</u> **LOA**: 114' 0" (34.75m)

Year Built: 2013 **Beam**: 24' 0" (7.32m)

Model: Motor Yacht Max Draft: 6' 0" (1.83m)

Price: PRICE ON APPLICATION Cruise Speed: 21 Kts. (24 MPH)

Location: United States **Max Speed**: 25 Kts. (29 MPH)

Our experienced yacht broker, Andrey Shestakov, will help you choose and buy a yacht that best suits your needs **DONNA MARIE** — **HARGRAVE** from **our catalogue**. Presently, at **Shestakov Yacht Sales Inc.**, we have a wide variety of yachts available on **our sale's list**. We also work in close contact with all the big **yacht manufacturers** from all over the world.

If you would like to buy a yacht **DONNA MARIE** — **HARGRAVE** or would like help answering any questions concerning purchasing, selling or chartering a yacht, please call **+1(954)274-4435**

TABLE OF CONTENTS

TABLE OF CONTENTS	2
SPECIFICATIONS	3
Overview	3
Basic Information	3
Dimensions	3
Speed, Capacities and Weight	3
Accommodations	3
Hull and Deck Information	4
Engine Information	4
DETAILED INFORMATION	5
YACHT DESCRIPTION AND DETAILS	5
Exclusions	8
Disclaimer	8
PHOTOS	9
CONTACTS	13
Contact details	13
Telephones	13
Office hours	13
Address	13

SPECIFICATIONS

Overview

Complete new paint job Sept 2017 CAT Platinum Engine warranty until 2022

Basic Information

Category: Motor Yacht Sub Category: Raised Pilothouse

Model Year: 2013 Year Built: 2013

Dimensions

LOA: 114' 0" (34.75m) **LWL**: 98' 11" (30.15m)

Beam: 24' 0" (7.32m) **Max Draft**: 6' 0" (1.83m)

Clearance: 33' 0" (10.06m)

Speed, Capacities and Weight

Cruise Speed: 21 Kts. (24 MPH) Max Speed: 25 Kts. (29 MPH)

Water Capacity: 600 Gallons Holding Tank: 200 Gallons

Fuel Capacity: 6000 Gallons

Accommodations

Total Cabins: 4 Sleeps: 8

Total Heads: 5

Hull and Deck Information

Hull Material: Fiberglass

Engine Information

Engines: 2 Manufacturer: CAT

Model: C-32 Acert Engine Type: Inboard

Fuel Type: Diesel

DETAILED INFORMATION

YACHT DESCRIPTION AND DETAILS

'Donna Marie' was designed with and for a family that has owned multiple yachts. They wanted fresh stylish furnishings without leaving all of the traditional detail they love and are used to. The result is a yacht with traditional cabinetry elements and crown molding in combination with fresh, current furniture designs and fabric selections. Main Salon Features: Satin Cherry Wood Pomele Sapele Accents Emperadora Light Marble cabinet tops (2) Full height china/stemware cabinets (2) Wine Coolers /48 bottles ea. 42" Flat TV & Entertainment cabinet Classic Oval Wood design in cabinetry Owners concealed desk and storage Pomele Sapele Credenza w/ bun feet Crown molding AC supply Walk up Bar w/concealed sink, bottle and glass storage and ice maker (2) Rectangular recessed soffits in Faux Venetian platinum color plaster **Entertainment-**Bar and Service special features: The owner of this vessel entertains on his current yacht often with small groups of friends that frequently include his Captain and his Wife. It was important to include all the required elements for easily entertaining in Main Salon, Galley (another of the owner's favorite gathering areas) Aft Deck, and Fly Bridge. The Main Salon has an Armoire style walk up bar with refrigeration, ice maker, marble top with a recessed sink, Mirrored interior with glass storage, wine and bottle storage. Forward in the salon, there are also (2) 48 bottle wine coolers to separate reds and whites. There is also a 3rd wine cooler next to the stewardess's large supply cabinet. Owners concealed desk: Another unique feature is the concealed/convertible desk in the dining are on the port side. This was designed for the owner that wanted a quiet work area on the main deck away from the typical work areas of the pilot house and galley table. It is completely concealed in the dining port buffet and the cabinet face appears to match the Starboard dining buffet but is organized specifically for correspondence and a computer. 26 square foot room Crown Molding with concealed AC Mirrored Ceiling Day Head Fabrics and Furnishings: Wall Covering- York Walt Disney/Natural resources Fine Art Sconces-(2) Singapore Modern Silver Kohler Glass Vessel Sink Kohler Lavatory Faucet Galley: Like most American yacht owners, Hargrave buyers like country kitchens, so 'Donna Marie' follows suit. However, rather than have a bank of windows forward above the eating area, there is abundant cabinets for stowage. They're deep enough for platters, a nice touch, which can then be staged for serving at the stone-topped prep island. More stowage lies beneath the seats. Pilothouse: Fitted with a good-size observation settee and already roomy, the Donna Marie's raised pilothouse feels even larger than it is. Because the captains of previous Hargraves have requested more stowage and work space, the yacht has a pull-out desk on the port side. The helm chair closest to it swivels to face it. Also due to requests, stowage was created for a fax/copier behind the cabinets.

Lower Foyer: Look all the way down, and you'll note a marble sole in the foyer. It features a combination of Gray Emperador and Dark Emperador marble, with ring-

pattern inlays. The design features are more like those that you'd see aboard larger megayachts. Features: (2) Fine Art Sconces- Portobello Road/Platinized Silver Custom Console table-Gray Emperador and Pommel Sapele Crown perimeter recessed soffit Bosch front load washer/dryer behind cabinet Majilite Upholstered walls-Elegance/Ivory **Master Stateroom:** Because of the healthy-size country kitchen, the Master Stateroom is situated belowdecks. It extends through the full beam just forward of the engine room, with his and her heads sharing the shower. Two walk-in, cedar-lined closets handily hold whatever clothes you take on a trip. **Features:** Sitting Area (2) 7' Walk in Closets (2) 90" Dressers 9' x 10' recessed soffit Dual Door Entry 400 square feet King Bed with upholstered head and footboard His and Hers bath in Pearlato (Ivory) Marble and Amber Onyx Guest Staterooms: Two of the three guest staterooms aboard 'Donna Marie' feature nearly king-size berths (the other is a queen). The frosted-glass effect on the bulkhead brings a touch of elegance to the decor. The same holds true with frosted glass light strips on the mirror in the en suite heads. Features: (3) Guest Staterooms with King size beds (2) Top Brass-Jasmin Brush nickel Sconces Dual Closets in all and dressers/Armoires Imperial Cream Marble Baths Extra insulation between Guests room walls Classic Oval Wood design Aft Deck and Fly Bridge Features: Polished SS safety gates at all exposed steps for children and pets 10' Gloss teak dining table Sub Zero Beverage drawers (3) Stidd Helm Chairs on FB 8' Aurora Granite Curved Bar Diagonal Teak Herringbone Design Crew Quarters: Features: (2) Single bunk cabins that share a head (1) Captain's cabin with gueen bunk and private head (1) Tall refrigerator and (1) Upright Freezer 10' of work bench and tool storage **Mechanical Equipment:** Hydraulic Bow Thruster HPS-60hp w 16" tube Hydraulic steering by Hynautic, adaptable to auto-pilot Engine Alarm System for low pressure & high temperature supplied by CAT 200 GPD Headhunter Treatment Center Vimar sockets and switches in all rooms (8) 200 amp/hr batteries for engine & ship power Indirect rope lighting under valances in salon staterooms, sky lounge and galley Lights in closet on micro switches Bed on Hydraulic cylinder in Master, VIP x 2 plus captain Granite counter top in galley Helm and Passenger seat on Fly Bridge (3) Freeman Hatches Sea Chest 100 AMP Galvanic Isolator x2 (5) 3-Ton Cruisair Chilled Water Units Port and Starboard pilot house side door Additional SAE "A" PTO Adaptor for 2nd engine as backup steering system (2) Cat C-4.4T Marine Pkg Genset 12V Package (2) rating 44Ekw (60hz) 220V @ Sentry battery charger 1x30amp 12v, 1x30amp 24v, 1x80amps Watertight bulkheads in engine room Naiad Stabilizers Model 360 w/12 sq. ft. fins w/ Datum control Double stabilizer & bow thruster backup pump on back of prt & stb transmissions (2) ZF Controls and (2) bow/stern thruster controls Sea Fire FM-200 engine room fire extinguisher system Reverso oil change pumping system Engines, trans & Gen Orbordorfer fuel transfer pump with Fill rite flow meter Tide Seal dripless shaft logs and rudder post Double Racor filters for engines ESI Fuel Polishing System Glendenning cable master w/100amp Cable master x2 Maxwell Nilsson Stern Winch (2) VWC3500 at aft deck SeaFire Smoke and Temp alarms (10 units) Jabsco emergency crash clutch pump 18330-0000 (2) Acme Isolation transformer with boosters HPS 60hp stern thruster Delta T ventilation fans and demister Air auto door on aft deck w/ manual override sensor Twin bow anchor

pockets Maxwell VWC4500 hydraulic windlass w/300lb anchors and 300' of HT chain. **Interior Equipment:** Satin nickel interior on push pulls and lights Vimar Electrical switches w/ 12 Dimmers Majilite Upholstery AmeriData light marble counter tops in main salon Kohler Compass Biscuit Sink w/No Pop-Up S/S grid drain for countertop in salon Santec SR handle Satin Nickel w/polished Nickel accents faucet for counter top sink in salon Mirrored panel for recessed ceiling tray in dining area Pocket sliding door in between main salon and walkway to galley Granite counter top in galley Rev-A-Shelf 5207-CR Chrome pivot-out blind corner kit in galley Rev-A-Shelf 5349-9WM-X multicolored pull-out trash & recycle ctr in galley Awlgrip shower stalls in 5 heads Headhunter (8) heads with 2 x 110 volt pumps and 24v pump Mirror ceiling in day head & master, port, stbd guest bath bathrooms Recessed Box with trim molding for Flat Screen TV in stbd. guest cabin Kohler sinks in all head Marble floor in day head Marble night stands Marble shower wall, seat and floor in Master, VIP, Guests, Crew baths Granite floor in port and stb guest heads and lower foyer Drapery track in master shower Frameless shower doors in Master, VIP, three guest cabins Exterior **Equipment:** Fiberglass hardtop Kahlenberg T-OA air horn W/P440-04 2" Handrail on main deck Sail track under rub rail 40' a side Bow deck lights, waterproof x 8 Recess sun pad in bow Bow seat with storage inside and seat cushions Mold-in recess steps from brow up Non-skid on brow and galley hood Curved hawsers on aft deck Custom wet bar with sink and access door under the sink at port wing of aft deck Aft deck seating Aft deck teak table w/ Hi-Low Escape hatch on aft deck to engine room Wind deflector above forward wind screen 2" U-Shaped handrails on flybridge Wet bar on flybridge with 4 SS bar seats SS Hi-Low Mechanism for (2) flybridge tables 6" platform on flybridge for helm chairs FRP storage box / Sun pad at boat deck Ladder to hard top from boat deck w/ladder storage under flybridge Live bait well built into cockpit Fishing rod holder x 8 on bulwark of cockpit area (2) custom SS Hawser with cleats at aft cockpit 10" Pop-up Cleats (3) at swim platform **Appliances:** GE Profile 30" Back Pattern Glass Ceramic with Stainless steel trim Built-In Electric Cook top w/30" Built-In single convection wall oven w/glass touch controls in Galley Sub-Zero Stainless Steel Refrigerator in Galley Fisher & Paykel Stainless Steel Dishwasher in Galley LG Stainless Steel Microwave in Galley Franke Disposal in Galley InSinkerotor Sink top switch Satin Nickel Disposal Switch in Galley U-Line Stainless Steel Refrigerator in Salon GE Monogram Stainless Steel Ice Maker in Salon (2) U-Line Stainless Steel Wine Cooler in Salon GE White Washer/Dryer in Lower Foyer GE White Washer/Dryer in Crew Quarters GE White Upright Freezer Frost Free in Crew Quarters GE White Refrig/Freezer Frost Free in Crew Quarters U-Line 2115R White Refrigerator on Aft Deck U-Line 2115R White Refrigerator 110V White on Flybridge GE Monogram White Ice Maker 110V on Flybridge Fire Magic Stainless Steel gas grill on Flybridge Electronics: Furuno VAV 3D 12 KW, 72N.M. 6' Array mounted @ Hard Top Furuno NAV 3D 4KW, 48N.M. 3.5 Array mounted @ Radar Arch Furuno FA 150 AIS System Nobeltec Admiral 11.0 Electronic Navigation Software mounted @ Pilot House WxWorx WXWORX On Water Premium Software & Mapping for GPS Nobeltec XM Plus Pack Software XM Weather Furuno GP 33 WASS Color GPS mounted @ Pilot House Furuno RD33 NMEA Repeater Color Display mounted @ Lower Helm Furuno 235-MSLF 235KHZ

Smart Sensor 2000 Depth & Temp mounted fwd @ Hull Furuno RD33 NMEA Repeater Color Display mounted @ Lower Helm Furuno PB 150 Weather Station Sensor mounted @ Hard Top Furuno Navpilot 500 mounted @ Lower Helm Furuno Navpilot HRP 17-24 Pumpset mounted @ Engine Room Furuno FM 4000 VHF 25 Watt mounted @ Lower Helm KEP Marine KEPL-15 mounted @ Upper Helm x 3 Furuno NAV 3D BB control Keyboard mounted @ Upper Helm for 2nd MFDBB Furuno RD33 NMEA Repeater Color Display mounted Upper Helm-depth/speed/temp Furuno RD33 NMEA Repeater Color Display mounted Upper Helm - depth only Furuno Navpilot 500 2nd Station mounted @ Upper Helm Furuno FM 4000 VHF 25 Watt mounted @ Upper Helm Furuno FM 4000 Remote Mic 2nd station mic mounted @ Upper Helm Panasonic PH 824 ADV Hybrid KSU Phone / Intercom System x 2 Panasonic PH T-7731-B Speaker Phone / Intercom System x 8 Sea See DND - 60 Wide White Ball Camera mounted @ Aft Deck x 2 Sea See DND - 60 Wide White Ball Camera mounted @ Engine Room x 2 Sea See IM-DVR-04P 4 channel DVR/Quad Switcher mounted @ Lower Helm Sea See Video Amplifier mounted @ Lower Helm x 2 Television and Audio: Samsung 40" HD LED TV mounted @ Salon Samsung 32" HD LED TV mounted @ Galley Fusion AM/FM/IPod Stereo mounted @ Flybridge Samsung 26 LED HD TV mounted @ VIP Samsung BDC5500 BluRay Player mounted @ VIP DirecTV HD DVR Receiver mounted @ VIP Samsung 32" HD LED TV mounted @ Port & Stbd Guest Stateroom x 2 DirecTV HD DSS Receiver mounted @ Port & Stbd Guest Stateroom x 2 Samsung 40" HD LED TV mounted @ Master Stateroom Motivated Design 40: - 42" Plsm/LCD Electrical Swivel mounted @ Master Bose Lifestyle V35 White Flush Speakers mounted @ Master Stateroom Samsung 26" LED HD TV mounted @ Captain Coby 15" TV/DVD mounted @ Crew 1 & 2 x 2 Fusion AM/FM/IPod Stereo mounted @ Engine Room 17' AB Tender Quick Lift 2500lb 360 degree Davit with removable chocks Marquipt Sea Stairs Safety Package-Life Jackets/Fenders/Fire Extinguishers/Dock Lines/Flares/Dual plug phone/TV cord Fire Magic S/S Gas Grill on Flybridge Stidd Low Back Admiral 500N-200-1X2 (2) mounted in Pilothouse and Stidd Low Back Admiral 500N-200-2X2 (3) mounted on Flybridge Sea Recovery 1400 GPD water maker Spot Zero Fresh Water System


Exclusions


Owner's personal belongings.


Disclaimer


The Company offers the details of this vessel or yacht in good faith but cannot guarantee or warrant the accuracy of this information nor warrant the condition of the vessel. A buyer should instruct his representatives, agents, or his surveyors, to investigate such details as the buyer desires validated. This vessel or yacht is offered subject to prior sale, price change, or withdrawal without notice.

PHOTOS









CONTACTS

Andrey Shestakov, leading yacht broker of the sales department of Shestakov Yacht Sales Inc. Shestakov Yacht Sales Inc., the official representative of the Miami/Fort Lauderdale FL headquarters.

Contact details

Email:

Web: shestakovyachtsales.com/en/

andrey@shestakovyachtsales.com

Telephones

USA: **+1(954)274-4435**

Office hours

Monday - Saturday: **9:00 - 21:00** EDT Sunday: **closed**

Address



Harbour Towne Marina, 850 NE 3rd St, STE 213, Dania, FL 33004