

LA DOLCE VITA — HARGRAVE

Builder: <u>HARGRAVE</u>

Year Built: 2009

Model: Motor Yacht

Price: PRICE ON APPLICATION

Location: United States

LOA: 100' 0" (30.48m) Beam: 21' 0" (6.40m) Max Draft: 6' 0" (1.83m) Cruise Speed: 18 Kts. (21 MPH) Max Speed: 21 Kts. (24 MPH)

Our experienced yacht broker, Andrey Shestakov, will help you choose and buy a yacht that best suits your needs **LA DOLCE VITA** — **HARGRAVE** from **our catalogue**. Presently, at **Shestakov Yacht Sales Inc.**, we have a wide variety of yachts available on **our sale's list**. We also work in close contact with all the big **yacht manufacturers** from all over the world.

If you would like to buy a yacht **LA DOLCE VITA** — **HARGRAVE** or would like help answering any questions concerning purchasing, selling or chartering a yacht, please call **+1(954)274-4435**

TABLE OF CONTENTS

TABLE OF CONTENTS	2
SPECIFICATIONS	3
Basic Information	3
Dimensions	3
Speed, Capacities and Weight	3
Accommodations	3
Hull and Deck Information	3
Engine Information	4
DETAILED INFORMATION	5
YACHT DESCRIPTION AND DETAILS	5
Exclusions	11
Disclaimer	11
РНОТОЅ	12
CONTACTS	24
Contact details	24
Telephones	24
Office hours	24
Address	24

SPECIFICATIONS

Basic Information

Category: Motor Yacht

Year Built: 2009

Model Year: 2009

Country: United States

Dimensions

LOA: 100' 0" (30.48m)

Max Draft: 6' 0" (1.83m)

Beam: 21' 0" (6.40m)

Clearance: 31' 0" (9.45m)

Speed, Capacities and Weight

Cruise Speed: 18 Kts. (21 MPH)	Max Speed: 21 Kts. (24 MPH)
Holding Tank: 100 Gallons	Fuel Capacity: 3200 Gallons

Accommodations

Total Cabins: 4

Total Heads: 5

Hull and Deck Information

Hull Material: Fiberglass

Deck Material: Fiberglass

Hull Configuration: Semi-Displacement Hull Finish: Stainless Steel

Engine Information

Engines: 2

Model: C 32

Engine Type: Inboard

Manufacturer: CAT

Fuel Type: Diesel

DETAILED INFORMATION

YACHT DESCRIPTION AND DETAILS

"La Dolce Vita" is designed for absolute comfort and laid-back luxury at sea and in port with 4 staterooms for 8 to 9 guests, each with en suite head and berths for 5 crew aft.

Vessel Walkthrough: The European profile with dual anchor pockets starts your tour with a great look. Stepping onto the aft deck you will begin to feel the tremendous height and volume of this yacht. The 7'2" ceilings and the higher than normal Countertop heights throughout will convince you that you are on a much larger vessel. Entering the main salon you will notice the blend of European flair mixed with a heavy dose of classic rock 'n' roll in the uncluttered floor plan. To Port, a generous seating area with L-shaped couch and to starboard a dramatic lighted Onyx walk-up bar provide ample space for gathering with family and friends in celebration or relaxation. Just forward of the salon is the dining area with a large custom-designed dining table beneath a contemporary cherry soffit. The dining area works well for formal and informal dinner parties.

Continuing forward, you pass through the two-story atrium companion-way which serves as an access point to the raised pilot house and galley. The galley is a signature Hargrave Country Kitchen with large windows and built-in dinette. From the galley you enter the very private and luxurious Forward lower deck VIP suite. On the lower deck the Master and two of the three Guest suites are accessed from a central foyer. These guest accommodations are impressive, spacious, private, and serene. Moving up top to the magnificent fly bridge, you will enjoy amazing views. The retractable roof provides plenty of shade or may be opened for sunbathing during the day or stargazing at night.

Aft Deck - Air-conditioned and Heated:The aft deck shaded by the upper deck has a custom 94" X 45" teak dining table with a Compass Rose center inlay design and a silver inlay around the perimeter of the table, 5 teak chairs by Kingsley Bates, and a settee designed for alfresco dining and relaxation. The teak caprail behind the settee that also runs along the top edge of the raised bulwark towards the bow creates a rich, warm feeling for this space. There are wide teak steps to the fly bridge for easier access between the areas. Twin stairs lead down to an oversized swim platform, a convenient place for watersports activity for getting on board the RIB tender and the jet ski that are stowed on the upper deck.

Salon:From the aft deck, you enter the main salon through automatic sliding doors to find your steps cushioned by the Aga John Oyster 100% Virgin New Zealand Wool Ribbed carpeting. (The custom carpeting was designed for this boat at a cost of \$40,000). The full-beam main salon is encompassed within the "wide-body" section of the yacht, adding to its spaciousness. It has a comfortable seating area with soft leather upholstery, elegant cherry cabinetry with camphor burl accents, and a bar with

a striking, backlit white onyx top. Both the custom L-shaped seating and high gloss platinum washed hybrid veneer coffee table by Toseva have built-in storage underneath. The cabinetry is at waist height, providing an open feeling which is enhanced by the 86" ceiling height throughout the main deck.Custom Bar with Onyx back lit bar top and three (3) stoolsMarble floor behind the barGlass top for Cocktail Table

Dining:You, your family, and guests will enjoy meals at the large custom designed eight-person, high gloss platinum-glazed dining table by Toseva with its high gloss cherry table base located at the forward end of the salon. The contemporary gloss cherry soffit in the overhead reiterates the curves of the table beneath it creating a sophisticated atmosphere.

Day Head:In the day head the Renaissance Glassworks custom crystal sink sits above a countertop of Emperadora Dark Marble over gloss cherry cabinetry and Perlato Suevo Marble tile floors. These features combine to bring a touch of elegance to the head.

Galley:Forward of the atrium companion-way is the country kitchen, a Hargrave hallmark. The large, open galley is a cozy spot filled with natural light for a cup of coffee or a snack. It incorporates labradorite blue Australian granite countertops with a custom Renaissance Glassworks/Onyx glass tile backsplash behind the cooktop, bookmatched burl-paneled dinette, large windows, GE Appliances. Storage is maximized by a custom pull-out pantry and custom storage under the elevated dinette. The Galley natural teak flooring also adds to inspire the galley environment for creation of epicurean delights.

Main Deck:Custom sliding doors in port and stbd. side hallwayMarble vanity top with vessel sink in Day HeadMarble floor in Day HeadMirror ceiling in Day HeadMarble framed mirrored walls in Day HeadGranite counter tops in GalleyLazy Susan in corner cabinet in Galley(2) S/S Pull-Out Pantry Rack in GalleyMarble floor in port and starboard hallway

Interior Equipment:Cherry wood InteriorCustom crown molding throughout vesselCustom cherry hardwood edge throughout vesselRecess smoke detectors x 7 in custom bases in Master, VIP, Guest Cabins, Galley, Salon & PHMajlite upholstery in specified areas including labor & material Vimar Electrical switches throughout the boatHeadhunter (8) heads throughout the boat

VIP Stateroom:The VIP is located on the main deck, forward of the galley, with a queen bed and en suite head. The location is the most private of all the guest cabins. The colors are light neutral cream with a modest amount of slate blue in the throw pillows covered in the John Hutton Tear Jerker fabric. The en suite head, where beveled mirrors on two walls and twin under-mount sinks visual create a much larger space, has marble title flooring and gloss cherry cabinetry with ample storage. Ample storage is a theme continued throughout King Baby's VIP in features such as the pneumatic lift under the queen bed for easy access to ample storage under the mattress and lift-up

countertops for deep storage.(2) Cabinets with (2) Shelves inside underneath the TV in VIP stateroomMarble vanity top with double sinks in bathroomMarble bathroom floor and thresholdMirror ceiling in bathroomMarble shower walls and seatTeak grate shower floor with marble borderFrameless Glass Shower door

Master Stateroom: The full beam master stateroom is an oasis of calm ready to rejuvenate your spirit. It has a sophisticated feel with high gloss cherry cabinetry, Oyster Daga John, 3" crown molding and the two tier gloss cherry arched soffit over the king berth. Twin closets, a dressing table and settee complete the oasis. The spacious settee is covered in Robert Allen's Regency Velvet Linen with storage below combined with the custom storage bench and vanity stool providing storage and places to relax or snuggle up with the latest best seller. The his-and-hers en suite head with centrally located glass-enclosed shower allows you to appreciate the full beam of this vessel. The flooring is Perlato Suevo marble tile with a 4" perimeter boarder in Emperadora Dark to match the vanity tops. The cabinetry is high gloss cherry with ample storage thanks in part to the raised counter heights. The rectangular undermount sinks are in Biscuit with polished chrome faucets and accessories. The shower is equipped with Legacy Brass Marissa Double Loop fixtures, including body sprays, shower head, handheld spray, and everything for a relaxing spa experience. Marble top nightstands x 2Mirror on back of doorPre-wire for DC 24V motorized drapes and ShadesOwner safeSanDam K-Pro insulation between Master Cabin wall and VIP

His and Her Master headMarble vanity topsMarble bathroom floor and thresholdsMirror ceilingMarble shower walls and shower SeatTeak Grate shower floor with marble borderFrameless glass shower doors x 2Marble wall behind his and her headsMirror ceiling

Lower Foyer:Console with custom marble top with Camphor Burl recessMirror with gloss cherry ceilingMarble floor and thresholds

Starboard Guest Stateroom, Queen:The starboard guest stateroom is a spacious, luxurious retreat for your family or friends. It features a queen bed covered by a custom duvet in John Hutton Antiquity fabric and throw pillows with contemporary trims, leaving this beige and pale slate blue stateroom defining the word sophistication. The ensuite head with floors and countertops in Perlato Suevo slab marble, frameless glass shower door and custom marble shampoo caddies with stainless steel searails continue the sophisticated air of the stateroom.Beveled mirror custom ceiling soffit in stateroomFull length mirror on back of entrance StateroomMarble vanity top in bathroomMarble floor in bathroomFrameless glass Shower

Port Guest Stateroom, Twin:The port guest stateroom has twin beds that slide together for conversion to a queen-sized bed. When an extra guest is on-board, the recessed Pullman berth overhead will supply the needed space. The upholstered

headboard, with 3 beveled mirror panels above, 3" crown molding throughout and Aga John Oyster 100% Virgin New Zealand Wool ribbed carpeting combine to create an elegant and spacious guest stateroom. The bedding and fabric mimic the starboard guest stateroom to create a cohesive guest area. The ensuite head matches the elegance of the stateroom with Perlato Suevo marble slab flooring with 3" Emperadora Dark marble border, gloss cherry cabinetry with Perlato Suevo marble countertops, Bates Lindsey rectangular under-mount sink in Biscuit and Legacy Brass Single Loop polished chrome faucet.Full length mirror on inside of stateroom entrance doorMarble vanity top in bathroomMarble bathroom floor and thresholdMirror ceiling in bathroomMarble shower seatTeak grate shower floorFrameless glass shower door

Crew Quarters:Crew is accommodated aft in 3 cabins that are designed with the same attention to detail as the owner areas. The very spacious Captain's cabin has a queen berth with pneumatic lift to access the generous storage below and its own ensuite head. Opposite is a bunk room cabin with drop down TVs for each bunk and Cantalupi reading lights above. Both the Captain's head and crew head have Perlato Suevo marble vanities, Showers with shower seats and Grohe plumbing fixtures. Also in the crew area is a full-sized GE refrigerator. The second washer and dryer for the boat is location in this area. (The other washer dryer is located in the forward lower foyer.)

The crew quarters had a complete refit in December 2010/January 2011. This refit consisted of converting the crew from 2 stateroom/2 head layout to a 3 stateroom/2 head layout. Upon entering the crew from the swim platform you will find 2 cabins on the starboard side. The aft cabin consists of a single berth with ample storage above and below the bed as well as a hanging locker and a 22" Samsung LED TV. The starboard forward crew cabin consists of 2 over/under berths each with storage at the foot of the bed and their own 10" Alpine drop down led TV/CD/DVD player. There are drawers below the lower berth and a large hanging locker. There is a full head that separates these two rooms with an entry from both staterooms. The captain's cabin is located on the port side consisting of a queen bed, a 36" hanging locker, and plenty of storage below and above the bed. There is a NAD AM/FM/CD/DVD tuner along with a 32" Samsung LED TV. The ensuite head is forward of the stateroom. All crew flooring is teak and holly Lonseal vinyl flooring that was replaced in October 2012.

Flybridge:Enjoy sun or shade with La Dolce Vita's retractable top, designed for a FUN fly bridge. Access the fly bridge from either the aft deck or pilot house to enjoy the 60 inch-diameter hot tub with sunbathing area, storage and many other seating areas. You will find the flybridge an ideal spot for sunning or enjoying a cool drink at the gloss-teak bar with star inlays. Opposite the bar the seating includes a sofa large enough to seat eight and teak top Hi-Lo cocktail table for either cocktails and refreshments or dining. The second helm station on the fly bridge is almost entirely in the shade of the fixed hardtop. Its two Stidd chairs and companion seating for two more is the perfect spot to steer the yacht or watch the world go by. The boat deck area is complete with a Quicklift 2000 lb. davit, 15' Nautica RIB Tender, Yamaha Waverunner and four (4) Kingsley Bates lounge chairs.

Bow:The Bow is a fabulous place to relax in the sun. For sun worshipers, it's equipped with a sunpad for three guests and forward seating that is upholstered in Holly Hunt Great Outdoors water-resistant fabric. When ready for some shade, simply open the deck mounted umbrella and it transforms into a shady conversation area.

Pilothouse:The pilothouse with its top of the line electronics functions both as a crew space and owner's sanctum. Chocolate brown and camel tan colored leathers make up the majority of this very masculine cockpit-like area. The pilothouse has a Stidd helm chair for the Captain's comfort and companion seating for up to five guests.

Mechanical Equipment:(3) Freeman HatchesCat instruments at helm (Tach/Oil Pressure/Engine Temp/TransPressure/Hrs)TV / telephone inlet (2)Fresh water wash down (3) three locations - Bow / aft deck / flybridgeSea Chest100 amp galvanic isolatorCruiseair Chilled Water System (4) 3 Ton BTU in lieu of Standard w/(2) DX Remote 24,000 BTU underneath the settee, white AC Grill outlets above and return underneath the settee in flybridge(2) 34 KW Northern Lights w/soundshield & waterdrop exhaust, with approximately 1700 as of 08/24/2020 SMOH

Self-contained units 24,000 BTU Built-in AC Vent Box with insulation and white coated aluminum grill above the aft Salon door(3) 100 amp Dolphin / Sentry AC/DC light transformerDouble insulation in engine roomWatertight bulkheads in engine roomNaiad Stabilizers Model 302 w/ 9.0sg.ft. fins & MultiSea 2000 controllerDouble stabilizer & bow thruster backup pump on back of prt & stb engineOberdorfer fuel transfer pump 990RHN76 w/Fill-Rite 901-1.5 Flow MeterReverso Oil Transfer Pump for Engines and GeneratorAnchor Pocket System with dual Maxwell VWC4500 Hydraulic WindlassWindlass handheld remote (2) 250 lbs. Anchors and (3) 300 ft. of high tensile chain(2) Maxwell Nilsson VC2200 Electric Capstans at aft deckDouble Racor 75 /1000 MA filters / water separator for enginesGlendinning CM-8 Cablemaster (2) Port/Starboard w/115' amp cables prt and stb of transomGlendinning Engine Controls w/ 1 remoteSeafire Smoke and Temp alarms (10 units)]absco emergency crash clutch pump 18330-0000Mufflers for Main Engine by-passWater Heaters to 30 Gallons x 2Intake with Delta - T Engine Room Filters & FansTide Seal Dripless Rudders and shaft logsIn-Line Circulating Hot Water pumpSea-Fire Automatic Fire Extinguisher System Model # FM-200Safety rails around twin enginesSea Recovery Agua Matic 1400 GPD Watermaker w/Deluxe Filtration Head Hunter 50 gal Waste Treatment SystemEmergency Shut Off Solenoid Valves (3) w/Carling Switches w/Control at helmInterior Equipment: Interior Cherry woodCustom crown molding throughout vesselCustom Cherry hardwood edge throughout vesselTeak Deck 2"x3" boarder on Flybridge and Boat DeckRecess smoke detectors x 7 in custom bases in Master, VIP, Guest Cabins, Galley, Salon & PHMajlite upholstery in specified areas Leather and Wood for handrails in lower accommodations and main deckLeather Upholstery on Bull nose in Pilothouse and around the access stairwayCustom sliding doors in port and stbd. side hallwayPullman Berth in Port & Starboard Guest Cabins(2) S/S Pull-Out Pantry Rack in GalleyGranite top nightstand in MasterGranite floors in day headMarble on shower walls & floor in Master BathroomMarble floor in Pilothouse, Master, VIP, Guest heads

and lower foverMarble bar built for USA lighting and marble floor in SalonGlass door for master showerFrameless Shower door in VIP, Port, Stbd bathroomsHeadhunter Vimar Electrical switches Custom TV console mullion in master stateroomSanDam K-Pro insulation between VIP wall and Master CabinWDI sound proof floor in galley **Television** and Audio Equipment: Pioneer PDP 5080 HD Plasma mounted in SalonDirecTV HD Receiver Rack Mount mounted in SalonSharp 42' HD LCD TV mounted at Aft Deck w/Remote KitSharp LCD 19" LCD TV mounted in Galley, PortSharp LCD 13", 15", 20" Bulkhead Mount in Galley, PortSony 26" HD LCD TV mounted in Galley, AftSony 26" Bulkhead Mount Bracket in Galley, AftConcord Video Switch Manual for both Galley TV'sNAD L53 DVD/CD Receiver mounted in GalleySony 37" HD Plasma TV mounted in MasterSharp LCD 32" HD LCD Bottom Speakers Multi in VIP and Stb. Guest Sharp LCD 32" Bulkhead Mount mounted in VIP and Stb. Guest x 2Sharp LCD 15" LCD TV SB 480P mounted in Port GuestNiles SAS-1 A/B Switch, Automatic mounted in Port Guest x 2Sharp LCD 13", 15", 20" Bulkhead Mount in Port GuestSharp LCD 20" HD LCD TV Slim-Black mounted in CaptainSharp LCD 13",15",20" Bulkhead Mount in CaptainAudiovox Drop Down 10' LCD DVD TV mounted in Crew bunk x 2Sharp 37' HD LCD TV and wall mount @ Flybridge**Exterior Equipment:**Custom Hard Top w/ opening in center including canvas and mechanismS/S footrest for bar on FlybridgeWet bar on flybridge w/ 4 Stainless Steel bar stools Removable FRP dining table w/hardware to fasten it to cocktail table on F/BAft Deck Custom Wet Bar Fabricate port aft deck bar top teak w/ 1/2" silver strip & flush to wall at aft deckAft deck teak table with Hi-Low and Sliding mechanismTeak Deck Chairs Teak Cocktail table Hi-Low on Flybridge x 2Locker for boarding ladderElectric Aft Deck Sliding Door with Sensor and Manual controlLower the S/S door frame of aft deck doorS/S Standpipe with matching S/S column on side of aft deck settee2" Teak Cap railTeak seat and enclosed frp box w/seat for storage on bowOne piece stand post plus wiring and davit reinforcement(11) underwater lights (3) on port side, (3) on stbd side, (5) on transomHela flood lights Custom American Whirlpool Round Spa White w/ Sun pad as Drawn and FRP storage box with hinged liftup panelAppliances:GE White Washer/Dryer in Lower FoyerU-Line 29R Black Ref/Ice Maker in Lower FoyerGE White Refrigerator at Aft Crew HallwayGE White Washer/Dryer at Aft Crew HallwayGE White Microwave at Aft Crew HallwayGE Profile 25.5 CF/French-Door Ref/Freezer, S/SSub-Zero 700BR Cherry Wood Front Ref. Drawers in GalleyGE Profile S/S Black Glass Cooktop with Profile PT916SMSS S/S Oven in GalleyGE Spacemaker JVM1850SH S/S Microwave in GalleyBosch S/S Dishwasher in GalleyGE Profile S/S Trash Compactor in GalleyKitchen Aid S/S Disposal in GalleyFranke 32" Regatta S/S Double Sink w/900 Strainer in GalleyISEGN1100-Chrome Insta Hot Dispenser Chrome with SST-FLTR S/S Hot Water Tank in GalleyU-Line S/S Ice Maker in SalonAvanti Black Wine Cooler in SalonU-Line BI-95 Black Ice Maker in SalonU-Line 29R Black Fridge in SalonSub-Zero 700BR w/White Fiberglass Fridge at Aft DeckU-Line BI95 White Fiberglass Ice Maker in Aft DeckU-Line BI95 White Fiberglass Ice Maker in FlybridgeSub-Zero 700BR White Ref. Drawers in FlybridgeU-Line 1115WC Black Wine Cooler in Flybridge

Electronics: Furuno FA 150 AIS System mounted in Lower HelmDigital 8' Dual Band 9

DB Cell AntennaFuruno FA 150 Ant Ext 15M mounted at Hard TopNewmar Hailer Horn 60/40 mounted Forward & Aft x 2Furuno 17" LCD Color Display mounted in Upper Helm x 2ACR RCL 100D 24VDC Spotlight mounted in Upper & Lower Helm x 2ACR Second Station Control Kit mounted in Upper & Lower Helm x 2Pelco 4 Cam System PTZ All mounted @ Aft Deck, ER and MastSpeco Color Dome Camera Auto Iris mounted @ Gangway port & stbd Pelco Simon CAM Cable x 600Xantech 6-Way Distribution AMP x 2Panasonic PH T-7731-B Speaker Phone x 10Panasonic PH Cordless Multiline 7896KVH FB250 SAT Phone Nobeltec Dongle, USBNobeltec ZR08 Extra LG: Caribbean & EC USA Chart Set

2000 lb Quicklift Davit


Exclusions


Owner's personal belongings.

Disclaimer


The Company offers the details of this vessel or yacht in good faith but cannot guarantee or warrant the accuracy of this information nor warrant the condition of the vessel. A buyer should instruct his representatives, agents, or his surveyors, to investigate such details as the buyer desires validated. This vessel or yacht is offered subject to prior sale, price change, or withdrawal without notice.


PHOTOS
































CONTACTS

Andrey Shestakov, leading yacht broker of the sales department of Shestakov Yacht Sales Inc. Shestakov Yacht Sales Inc., the official representative of the Miami/Fort Lauderdale FL headquarters.

Contact details

Email: andrey@shestakovyachtsales.com

Web: shestakovyachtsales.com/en/

Telephones

USA: +1(954)274-4435

Office hours

Monday - Saturday: 9:00 - 21:00 EDT

Sunday: closed

Address



Harbour Towne Marina, 850 NE 3rd St, STE 213, Dania, FL 33004