

# **GO BLUE** — EDGEWATER



**Builder**: EDGEWATER **LOA**: 31' 0" (9.45m)

**Year Built**: 2011 **Beam**: 10' 2" (3.10m)

Model: Center Console Min Draft: 1' 10" (0.56m)

Price: PRICE ON APPLICATION Max Draft: 1' 10" (0.56m)

**Location**: United States

Our experienced yacht broker, Andrey Shestakov, will help you choose and buy a yacht that best suits your needs **GO BLUE** — **EDGEWATER** from **our catalogue**. Presently, at **Shestakov Yacht Sales Inc.**, we have a wide variety of yachts available on **our sale's list**. We also work in close contact with all the big **yacht manufacturers** from all over the world.

If you would like to buy a yacht **GO BLUE — EDGEWATER** or would like help answering any questions concerning purchasing, selling or chartering a yacht, please call **+1(954)274-4435** 

**GO BLUE** — EDGEWATER

# **TABLE OF CONTENTS**

TABLE OF CONTENTS	2
SPECIFICATIONS	3
Overview	3
Basic Information	3
Dimensions	4
Speed, Capacities and Weight	4
Accommodations	4
Hull and Deck Information	4
Engine Information	4
DETAILED INFORMATION	5
Key Features & Upgrades	5
Exclusions	7
Disclaimer	7
PHOTOS	8
CONTACTS	12
Contact details	12
Telephones	12
Office hours	12
Address	12

GO BLUE — EDGEWATER Page 3 of 12

# **SPECIFICATIONS**

### **Overview**

Our 2011 Edgewater 318CC, "Go Blue", Has been properly maintained and shows extremely well. She is powered with twin Yamaha 300hp four stroke motors. This boat easily cruises at 35 mph to 40 mph, and gets almost 2 mpg. Top speed is a fast 60 mph. She is equipped for serious fishing with two livewells and outriggers. This One Owner, Lift Kept boat won't disappoint.

This boat comes with the following options:

- Twin Yamaha 300HP Four stroke motors
- Bow Thruster
- Dual Garmin 5212 12" Displays
- Garmin GHP 20 Autopilot
- Garmin Open Array Digital Radar
- Garmin 200 VHF Radio
- Shakespeare Galaxy VHF 5400 Antenna
- Taco Grand Slam 18 ft. Outriggers
- Bow Coaming Bolsters
- Bow Cushion
- Taco Grand Slam 18 ft. Outriggers
- Transom Mounted Rod Holders
- Hard Top Mounted Rod Holders
- Bow Mounted Rod Holders
- Windlass
- Remote Spotlight
- Shore Power / Battery Charger
- Spreader Lights
- Cockpit Refrigerator
- Pump Out Head

## **Basic Information**

Category: Center Console Sub Category: Walk-around

Model Year: 2011 Year Built: 2011

Country: United States Vessel Top: Hardtop

Cockpit: Yes

GO BLUE — EDGEWATER Page 4 of 12

### **Dimensions**

**LOA**: 31' 0" (9.45m) **Beam**: 10' 2" (3.10m)

**Min Draft**: 1' 10" (0.56m) **Max Draft**: 1' 10" (0.56m)

## **Speed, Capacities and Weight**

**Displacement**: 6500 Pounds Water Capacity: 15 Gallons

Fuel Capacity: 300 Gallons

## **Accommodations**

**Total Heads**: 1

## **Hull and Deck Information**

Hull Material: Fiberglass Hull Color: Baby Blue

# **Engine Information**

Engines: 2 Manufacturer: Yamaha

Model: F300 XCA Engine Type: Outboard

Fuel Type: Gas

GO BLUE — EDGEWATER Page 5 of 12

# **DETAILED INFORMATION**

# **Key Features & Upgrades**

#### Construction

- Limited Lifetime Structural Hull Warranty
- Single Piece Infusion (SPI) Structural System
- High-Quality Vinylester Resin
- NMMA, ABYC & CE Certified
- Non-Skid Decks
- NO WOOD All Composite Construction
- High Density Penske Xtreme® Composite Transom
- Closed-Cell Foam Flotation
- Variable Deadrise Hull
- · Strengthened Stringer Grid

#### Cockpit/Deck/Hardware

- 130 Sq. Ft. of Cockpit Space
- Self Bailing Cockpit
- 30 Inches of Interior Freeboard
- Forward Bilge Pump
- Auto/Manual Bilge Pumps (2)
- Dual Cylinder Hydraulic Steering
- Adjustable Tilt Steering Wheel
- Heavy-Duty Marine Grade UV Resistant Vinyls
- Freshwater System (30 gal.)
- Stainless Steel Yacht Steering Wheel
- Stainless Steel Bow and Stern Eyes
- Drink Holders on Console (2)
- and Bow Seating Area (4)
- Welded 316 Stainless Steel
- 1 1/4" Recessed Grab Rail
- 316 Stainless Steel Deck Hardware
- Under Gunwale 10" Stainless Steel Cleats (4)
- Flush Pull-up 10" Stainless Steel Cleats (4)
- Custom Tempered Glass Frameless Windshield
- Heavy-duty Rub Rail
- Ritchie® Navigator Compass
- Variable Deadrise Hull
- Helm Storage Box
- Interior Console Storage Center
- Console Sink with Pull-out Freshwater Shower

GO BLUE — EDGEWATER Page 6 of 12

- Fire Extinguisher
- Starting Batteries w/ Factory Engine
- Packages Only (2)
- Group 29 Battery Trays with Battery Isolator
- and Group 29 House Battery (3)
- Navigation Lights
- EdgeWater Carbon Graphics
- Console Interior Main Electrical Distribution Panel w/ Battery Switches, Circuit Breakers
- and Electronics Fuse Holders
- Console Electrical Switch Panel with Waterproof Switches and 12V Outlets (2)
- Waterproof Electrical Connectors
- Tin-Plated Stranded Copper Wiring
- Armstrong Boarding Ladder with Grab Handle
- Stainless Steel Gunwale Mounted Rod Holders (6)
- Stainless Steel Vertical Forward Rod Holders (6)
- Port and Starboard Under Gunwale Rod Storage
- Port and Starboard Locking In Gunwale
- Rod Storage
- Cockpit and Storage Locker Lighting
- Lenco Custom HD Dual Ram Offshore Stainless Steel Electric Trim Tabs with Remote Indicator
- Anchor Windlass w/ Custom Stainless Steel Roller, Helm Switch, Remote control, Circuit Breaker
- and 200' Rope/Chain
- Raw Water Washdown w/ Cockpit
- and Anchor Locker Faucets
- 28 Gallon Transom Baitwell with Light
- Insulated 66 Gallon Transom Baitwell / Fishbox with Light
- High Volume Stainless Steel Baitwell Pumps
- with Strainers
- Transom Freshwater Sink with Pull-out Shower Head
- Forward In-floor 620 Quart Insulated Fishbox with Overboard Discharge
- In-floor Bilge Access Hatch
- Electric Head with Pumpout
- and Overboard Discharge
- Custom EdgeWater Cockpit Bolster Cushions
- Acrylic Transom Door with Stainless Steel Latch
- Stainless Steel Cockpit Safety Toe Rails
- 700 hp Rating
- Standard Power Assist Steering
- 316SS LED Navigation Light(s)
- LED Cockpit Courtesy Lighting
- Standard Marine Horn w/Panel Switch

GO BLUE — EDGEWATER Page 7 of 12

 Johnson 2000 gph & 1000 gph Bilge Pumps w/Integral Sonic Float Switch (no moving parts)

- 316SS Motorwell Drains
- Gemlux 316 L Electropolished Thru Hulls
- Cockpit Fresh Water Outlet
- Fresh Water Anchor Wash w/Hose Outlet

#### Seating

- Twin Ladder Back Pedestal Seats
- Front Console Seat with 54 Quart Cooler / Storage
- U-Shaped Bow Seating with Storage Lockers (3)

### **Exclusions**


Owner's personal belongings.

### **Disclaimer**


The Company offers the details of this vessel or yacht in good faith but cannot guarantee or warrant the accuracy of this information nor warrant the condition of the vessel. A buyer should instruct his representatives, agents, or his surveyors, to investigate such details as the buyer desires validated. This vessel or yacht is offered subject to prior sale, price change, or withdrawal without notice.

GO BLUE — EDGEWATER Page 8 of 12


# **PHOTOS**




GO BLUE — EDGEWATER Page 9 of 12



GO BLUE — EDGEWATER Page 10 of 12



**GO BLUE** — EDGEWATER Page **11** of **12** 



GO BLUE — EDGEWATER Page 12 of 12

# **CONTACTS**

Andrey Shestakov, leading yacht broker of the sales department of Shestakov Yacht Sales Inc. Shestakov Yacht Sales Inc., the official representative of the Miami/Fort Lauderdale FL headquarters.

### **Contact details**

Email:

Web: shestakovyachtsales.com/en/

andrey@shestakovyachtsales.com

# **Telephones**

USA: **+1(954)274-4435** 

### Office hours

Monday - Saturday: **9:00 - 21:00** EDT Sunday: **closed** 

### **Address**



Harbour Towne Marina, 850 NE 3rd St, STE 213, Dania, FL 33004