

2019 GALEON 640 FLY — GALEON



Builder: <u>GALEON</u> **LOA**: 64' 0" (19.51m)

Year Built: 2018 **Beam**: 16' 5" (5.00m)

Model: Motor Yacht Max Draft: 4' 10" (1.47m)

Price: PRICE ON APPLICATION Cruise Speed: 25 Kts. (29 MPH)

Location: United States **Max Speed**: 30 Kts. (35 MPH)

Our experienced yacht broker, Andrey Shestakov, will help you choose and buy a yacht that best suits your needs **2019 Galeon 640 FLY — GALEON** from **our catalogue**. Presently, at **Shestakov Yacht Sales Inc.**, we have a wide variety of yachts available on **our sale's list**. We also work in close contact with all the big **yacht manufacturers** from all over the world.

If you would like to buy a yacht **2019 Galeon 640 FLY — GALEON** or would like help answering any questions concerning purchasing, selling or chartering a yacht, please call **+1(954)274-4435**

TABLE OF CONTENTS

TABLE OF CONTENTS	2
SPECIFICATIONS	3
Overview	3
Basic Information	3
Dimensions	3
Speed, Capacities and Weight	3
Accommodations	4
Hull and Deck Information	4
Engine Information	4
DETAILED INFORMATION	5
Options	5
Standard Equipment	6
Interior / Accommodations	6
Exterior	9
Systems	11
Exclusions	12
Disclaimer	12
PHOTOS	14
CONTACTS	19
Contact details	19
Telephones	19
Office hours	19
Address	19

SPECIFICATIONS

Overview

This transformer yacht was built with every option available to make the most of your time on the water.

Don't Tell Mom features an extended cockpit and aft flybridge with enlarged seating areas, an enlarged swim platform, and an electric privacy shade on the aft deck.

Foldable aft balconies, sliding aft windows, and a convertible bar area give you the ultimate entertaining space as an additional 108 square feet is added to the aft cabin with the Beach Mode Package.

Other notable highlights include Seakeeper, underwater lighting and lower teak decking. Interior notables include wood flooring in galley, 3-stateroom layout, and custom tile work in Master, VIP and Guest heads.

Basic Information

Category: Motor Yacht Sub Category: Flybridge

Model Year: 2019 Year Built: 2018

Country: United States Coast Guard #: 1290183

Dimensions

LOA: 64' 0" (19.51m) **Beam**: 16' 5" (5.00m)

Max Draft: 4' 10" (1.47m) **Clearance**: 24' 9" (7.54m)

Speed, Capacities and Weight

Cruise Speed: 25 Kts. (29 MPH) Max Speed: 30 Kts. (35 MPH)

Displacement: 68343 Pounds Water Capacity: 211 Gallons

Holding Tank: 55 Gallons **Fuel Capacity**: 686 Gallons

Accommodations

Total Cabins: 3 **Total Berths**: 6

Sleeps: 6 Total Heads: 3

Captain Cabin: True Crew Cabin: 1

Crew Berths: 1 Crew Sleeps: 1

Crew Heads: 1

Hull and Deck Information

Hull Material: Fiberglass **Hull Color**: Blue

Engine Information

Engines: 2 Manufacturer: Volvo Penta

Model: D13 Fuel Type: Diesel

DETAILED INFORMATION

Options

SEAKEEPER MARBLE OAK WOOD FLOOR WHITE INTERIOR COLOR SCHEME MASTER HEAD INTERIOR SHOWER MOSAIC GUEST HEAD INTERIOR SHOWER MOSAIC BOW HEAD INTERIOR SHOWER MOSAIC MASTER HEAD FLOORING GUEST HEAD FLOORING BOW HEAD FLOORING COMFORT PACK LUXURY PACK

Comfort Pack

- Stern thruster with joystick
- Aft dinner mode package Extended cockpit and aft flybridge Enlarged seating and tales with storage • Enlarged swim platform • Electric aft privacy shade
- Laminated hardtop on flybridge with electric opening soft roof
- 2X cable master with 50' cable
- Cover for flybridge steering console
- Cover for front window and side windows
- Cover for bridge seating
- Cover for cockpit seating
- Raymarine chartplotter 1X Axiom 16 Pro-S-US and 1X Axiom 16 Pro-S +CP370 sonar module + transducer and digital HD open Radar antenna 48"
- Electric sliding TV LED HD 50" in saloon with Blueray™
- TV LED 40" in owner's cabin

Luxury Pack

- Beach Mode Package Foldable aft balconies Sliding aft side windows •
 Convertible bar area in side cockpit
- Wooden floor in saloon
- Carpets on wooden floor in saloon
- Electric grill on flybridge -Kenyon
- Ice maker on flybridge
- washer & dryer (seperate units) in aft lazarette
- washer & dryer in crew cabin
- refrigerator on flybridge (62L)
- Underwater LED lights (7PCS)
- Additional Axiom chartplotter bridge helm
- Rear view camera + engine compartment camera (2 units)
- Large refrigerator in aft saloon (275L)
- Ambient LED Lighting in master
- Bose sound system in saloon (soundbar 130)
- TV LED 40" in forward cabin with Fusion stereo
- Preparation for TV in third cabin

Satellite TV KVH HD7 tracvision

Standard Equipment

3 CABIN LAYOUT LOUNGE MODE PACKAGE AFT DINNER PACKAGE DIGITAL 7" DISPLAY AIR CONDITIONING SYSTEM GENERATOR LED LIGHTS OPENABLE RAIL ON BOTH SIDES (GATEWAY 2 X SHORE POWER TRANSOM FRESH WATER WASHDOWN GALVANIZED ANCHOR AND CHAIN HYDRAULIC STEERING COMPLETE WASTE SYSTEM W/TOILET ELECTRIC PUMPS TEAK ON COCKPIT DECK TEAK ON STEPS TO FLY TEAK ON LOWER SIDE DECKS OVEN COMBO REFRIGERATOR W/FREEZER IN GALLEY LED CEILING LIGHTS ON WHOLE BOAT WOODEN FLOOR IN GALLEY BATTERY CHARGER RUDDER INDICATOR RADIO IN SALON FIBERGLASS COCKPIT & FLY TABLES

Interior / Accommodations

Saloon/Dinette

- Carbon Monoxide Detector
- Carpeted Floor
- Corridor Stairs, Dual with indirect LED spot lights
- Blinds, Saloon Entrance Door
- Lighting, Overhead LED with wood detailing
- Outlet, 120V
- Seating, C-shape sofa with hi-lo wood table with storage below
- Side Windows, panoramic with window treatments
- Storage, cabinets
- Wetbar, sink and storage forward
- Bow access through windshield

Galley

- Cooktop, 240V two-burner induction Corian worktop with Corian shelf
- Extractor fan, overhead
- Lighting, Accent LED
- Lighting, Overhead LED with wood detailing
- Microwave
- Outlet, 120V GFI Protected
- Refrigerator, under counter with freezer compartment (5.8 ft3 / 165L)
- Side Windows, panoramic with window treatments
- Storage, Cabinets & Overhead Cupboards
- Storage, Dedicated Glass Storage
- Twin stainless steel sink with faucet and wood cutting board
- Wooden floor

Breakfast bar, starboard

Main (Lower) Helm Station

- A/C vents
- Compass
- Cupholders
- Outlets, USB
- Station instruments and controls Engine data display Switches Thruster Control Panel Fire System Monitor Engine Start Panel Trim Tab Control Panel
 - Dual Lever Control, EVC Rudder Indicator Alarm, High Water Bilge (2),
- Cabin Seat, dual captain's seats with armrests
- Steering wheel
- Synchronized twin windscreen wipers with front window washing system and defroster outlets

INTERIOR

- Owner's Cabin (full beam, mid ship)
- Carbon Monoxide Detector
- Door, private access to owner's head & shower with full length mirror
- Bed, queen size centerline with polyurethane high resilience foam mattress, bed cover and storage below
- Flooring, Carpet
- Headboard decoration with adjacent reading lamps
- Lighting, LED accent
- Lighting, LED overhead
- Lighting, LED Skylight
- Nightstands with storage, port and starboard
- Outlets, 120V
- Side windows, panaramic with window treatments
- Seating, port side twin seat with storage between
- Sound System, Bose® SoundTouch® 120 with soundbar and Acoustimass® module
- Storage, Cabinet
- TV, 32" Samsung® Smart LED with BlurayTM player Owner's cabin
- Vanity with stool Wardrobe, port & starboard

Owner's Head & Shower

- A/C Vent
- Bathroom accessories toothbrush holder, towel
- Wardrobe port & starboard hooks, soap dispenser, toilet paper holder
- Cabinets, mirrored
- Corian countertop with ceramic bowl and chrome faucet

- Extractor fan
- Flooring, molded fiberglass non-slip
- Lighting, LED Overhead
- Outlet, 120V GFI Protected
- Porthole, opening tinted with mosquito net Storage, cabinets and shelving
- Toilet with electric pump & macerator
- Separate shower area w/ plexiglass door Corian panel Chrome shower system with overhead rain shower • Floor drain • Shower tile mosaic

Forward Guest Cabin

- Carbon Monoxide Detector
- Door, Private access to dedicated bow guest head & shower with full length mirror
- Bed, queen-size, centerline, with polyurethane high resilience foam mattress, bed cover and drawer storage below
- Flooring, Carpet
- Headboard, decorative with adjacent reading lamps
- Lighting, LED accent
- Lighting, LED overhead Outlets, 120V
- Portholes, opening tinted inserts in main windows (port & starboard) with mosquito nets
- Side windows with window treatments
- Skylight, Foredeck with opening rectangular hatch and manual blinds
- Storage, Overhead and Adjacent Cabinets (port & starboard)
- Stairs, private entrance
- Vanity with stool
- Wardrobe with lighted stainless steel rod

Forward Head & Shower

- A/C Vent
- Bathroom accessories toothbrush holder, towel hooks, soap dispenser, toilet paper holder
- Cabinets, mirrored
- Corian countertop with ceramic bowl and chrome faucet
- Extractor fan
- Flooring, molded fiberglass non-slip
- Lighting, LED Overhead
- Outlet, 120V GFI Protected
- Porthole, opening tinted with mosquito net
- Storage, cabinet
- Toilet with electric pump & macerator
- Separate shower area w/ hinged plexiglass door Corian panel Chrome shower system with overhead Rain Shower • Floor drain • Shower tile mosaic

Mid Guest Cabin (3-cabin layout)

- Carbon Monoxide Detector
- Beds, convertible twin with polyurethane high resilience foam mattress, bed covers and storage below (filler to form double bed)
- Flooring, carpet
- Lighting, overhead LED
- Lighting, reading lamps (2) Nightstand with storage drawer
- Outlet, 120V
- Porthole, opening tinted insert in main window with mosquito net
- Side windows with window treatments
- Storage, Overhead Cabinets
- Wardrobe with lighted stainless steel rod

Guest Head & Shower

- A/C Vent
- Bathroom accessories toothbrush holder, towel hooks, soap dispenser, toilet paper holder
- Cabinets, mirrored
- Corian countertop with ceramic bowl and chrome faucet
- Extractor fan
- Flooring, molded fiberglass non-slip
- Lighting, LED Overhead
- Outlet, 120V GFI Protected
- Porthole, opening tinted with mosquito net
- Storage, cabinet
- Separate shower area w/ hinged plexiglass door Cabinet, Mirrored Corian panel
 Chrome shower system Floor drain Toilet with electric pump & macerator
- Door

Crew Cabin (Aft) - Beds, (2) twin - Refrigerator - Microwave - Storage - Head with shower and sink - Engine room access - Lighting, LED - Window for natural light

Exterior

Hull & Deck Accessories

- Bottom Paint
- Bow deck rail, 316 stainless steel with side access
- Cleats, 16" stainless steel (8)
- Fiberglass engine room air intakes and stainless steel outputs
- Flooring, molded non-skid (bow and side deck)
- Handrails, 316 stainless steel (cockpit and side deck)

- Horn, electric
- Lights, navigation
- Mooring System Electric anchor winch with helm station and foot switches •
 Anchor roller Galvanized anchor with galvanized chain Lockable, fiberglass deck hatch to self-draining chain locker
- Rubrail, PVC with stainless steel insert
- Ship's Bell
- Spotlight, remote-controlled
- Skylight, foredeck with opening rectangular hatch
- Seating, foredeck
- Sunpad, foredeck
- Tables cockpit, foredeck
- Thru-hull Fittings, Stainless Steel
- Windows, bonded tempered glass (hullside) with integrated polycarbonate opening portholes
- Windshield, tempered & tinted glass (bonded)
- Windshield defroster
- Flybridge, extended

Cockpit

- Cupholders
- Door, Saloon Entrance stainless steel and glass, sliding and lockable with flush threshold
- Handrails, 316 stainless steel
- Hatch, Engine Room Access
- Lighting, Indirect LED (cockpit and stairs)
- Lighting, Overhead LED
- Seat, dual, aft-facing
- Self-draining
- Sofa, C shaped upholstered with aft sunpad
- Speakers (2)
- Stairs, Access to flybridge (molded fiberglass with teak treads and stainless steel handrail)
- Storage, Side lockers
- Table
- Teak, Cockpit sole

Stern

- Cleats, stainless steel (2)
- Crew Cabin Air Conditioning Bed, two singles Door, Transom with stairs Lighting, Overhead LED Outlet, 120V Portlight Storage, Cabinetry Wardrobe with stainless steel rod and shelving Crew Head Shower Sink with Faucet Toilet with Electric Pump and Macerator Door, Cockpit Access (stainless)

- and acrylic)
- Lighting, Indirect LED
- Shore power inlets, 240V [dual]
- Shower, fresh water (hot & cold)
- Stairs, Access to Cockpit (molded, port and starboard)
- Storage, Side Lockers
- Swim platform, Hydraulic (1,543 lb / 700 kg capacity) with connecting stairway, adjustable chalks, collapsible three-step stainless steel swim ladder and teak decking

Flybridge

- Flooring, molded non-skid
- Self-draining
- Handrails, 316 stainless steel
- Helm station Compass Cupholders Helm Seat, doublewide
- Outlets, USB
- Station instruments and controls Engine Data Display Switches Thruster Control Panel • Fire System Monitor • Engine Start panel • Trim Tab Control Panel
 - Dual Lever Control Steering wheel, exclusive Galeon
- Stereo, Fusion 12V AM/FM with bluetooth module and two speakers
- Fiberglass arch with stainless steel radar mast
- Hatch, flybridge access
- Light, Anchor
- Lighting, Indirect LED
- Outlet, 120V GFI
- Seating, Doublewide sofa adjacent to captain's seat
- Seating, U-shape upholstered
- Sunpad, forward
- Table, foldable fiberglass
- Venturi wind deflector, plexiglass with 316 stainless steel rails
- Wetbar with Fiberglass sink and retractable faucet Refrigerator (2.2 ft3 / 62L)
 - Storage

Systems

Power & Drive Systems 2 x Volvo D13-1000 (2 x 1000 hp / 745 kW) diesel engines • Straight Shaft Transmission • Propellers (Bronze) • Propeller Shafts (Stainless Steel) • Electronic Vessel Control System • Exhaust, underwater

- Bow Thruster, Electric
- Hydraulic steering system
- Rudder (bronze)
- Trim tab interceptors, with indicators

- Bilge
- Automatic / Manual Fire Extinguishing system
- Bilge pumps, automatic electric (3)
- Bilge pumps, high water alarm
- Common Drain system
- Extractor fans (2)
- · Ladder, stainless steel
- Lighting, LED
- Sound insulation

Air Conditioning

Air Conditioning System, Condaria Chilled water (108,000 BTU) – 240V

Electrical Systems

DC Electrical System (24V) • Batteries, engine starting • Batteries, service •
Battery, bow thruster • Battery charger / converter, 120V / 12V • Circuit breakers
• Integrated Management Information System (IMIS), Raymarine • Digital
Switching System, EmpireBus AC Electrical System (240V) • Shore power, dual
240V/50A with 50 ft. cords • Circuit breakers • AC Main Control Panel •
Generator, Onan 29 kW diesel with sound shield (120/240V) • Zincs

Fresh Water System

- Water tank, stainless steel with air releases
- Water inlet stainless steel
- Water pump, 12V with filter
- Water heater, 120V (21 gal / 80L)
- Dockside / Shore Water Connection
- Level indicator on IMIS

Waste System Black Water Waste System • Waste Tank, stainless steel with odor filter, water level sensor and air release • Waste Pump, Electric • Level indicator on IMIS • Dockside pumpout fitting – stainless steel (starboard aft deck) • Overboard waste discharge fitting

Exclusions


Owner's personal belongings.


Disclaimer


The Company offers the details of this vessel or yacht in good faith but cannot


guarantee or warrant the accuracy of this information nor warrant the condition of the vessel. A buyer should instruct his representatives, agents, or his surveyors, to investigate such details as the buyer desires validated. This vessel or yacht is offered subject to prior sale, price change, or withdrawal without notice.

PHOTOS











CONTACTS

Andrey Shestakov, leading yacht broker of the sales department of Shestakov Yacht Sales Inc. Shestakov Yacht Sales Inc., the official representative of the Miami/Fort Lauderdale FL headquarters.

Contact details

Email:

Web: shestakovyachtsales.com/en/

andrey@shestakovyachtsales.com

Telephones

USA: +1(954)274-4435

Office hours

Monday - Saturday: 9:00 - 21:00 EDT Sunday: closed

Address



Harbour Towne Marina, 850 NE 3rd St, STE 213, Dania, FL 33004