


ISLAND GIRL — GRAND BANKS



Builder: GRAND BANKS

Year Built: 1987

Model: Trawler

Price: PRICE ON APPLICATION

Location: United States

LOA: 50' 6" (15.39m)

Beam: 15' 5" (4.70m)

Min Draft: 5' 1" (1.55m)

Cruise Speed: 9.8 Kts. (11 MPH)

Our experienced yacht broker, Andrey Shestakov, will help you choose and buy a yacht that best suits your needs **Island Girl — GRAND BANKS** from **our catalogue**. Presently, at **Shestakov Yacht Sales Inc.**, we have a wide variety of yachts available on **our sale's list**. We also work in close contact with all the big **yacht manufacturers** from all over the world.

If you would like to buy a yacht **Island Girl — GRAND BANKS** or would like help answering any questions concerning purchasing, selling or chartering a yacht, please call **+1(954)274-4435**

TABLE OF CONTENTS

TABLE OF CONTENTS	2
SPECIFICATIONS	5
Overview	5
Basic Information	5
Dimensions	5
Speed, Capacities and Weight	5
Accommodations	6
Hull and Deck Information	6
Engine Information	6
DETAILED INFORMATION	7
Design and Layout	7
Equipment	8
Exclusions	14
Disclaimer	14
PHOTOS	15
Port side deck with non-skid, teak cap rail SS handrail	15
Starboard side deck, window at helm, fwd cabin top	15
Steps to aft deck, canvas dodgers under safety rails, opening windows saloon and aft cabin	15
Port side steps to aft deck, SS safety rails, non-skid deck	15
Anchor platform, Lofrans windlass,, Bruce and danforth anchors	15
Aft deck, SS handrails with dodgers, deck boxes, outboard bracket	15
Aft deck looking fwd to helm deck steps and aft entry door	16
Flybridge steps with teak treads, SS safety rail	16
Helm deck seating, teak table, deck box, flybridge bimini	16
Flybridge helm and seating under bimini	16
Upper helm, teak wheel, electronics closet	16
Teak transom, SS and teak transom & swim ladder	16

Looking into salon from aft entry door	17
Salon looking portside aft, entry door, TV, GB chairs, teak handrail	17
Salon starboard side looking forward to windshield, fwd companionway	17
Starboard salon from aft entry door	17
Starboard "L" settee, yacht table, icemaker and bar in foreground	17
Looking forward to helm from salon, yacht table folded	17
Salon looking forward to galley and helm	18
Port side galley and forward companionway	18
Galley looking aft to refrigerator and freezer, double s/s sink, microwave	18
Looking aft to salon from fwd companionway	18
Forward companionway, center windshield opens	18
IGIntFwdCompLook Aft	18
Engine room access under forward companionway	19
Port side double cabin, fwd berth, hanging locker	19
Forward head, cultured marble sink and counter	19
Port side double cabin aft berth	19
Forward shower, teak grating, teak towel bars	19
Forward stateroom with full size berth	19
Forward stateroom 2 opening windows, overhead hatch with vent fan	20
Forward berth, teak ceiling, window, speaker	20
Forward stateroom storage under berth	20
Forward stateroom hanging locker	20
Aft companionway looking into Owner's Stateroom	20
Owner's stateroom island queen, starboard locker and bureau	20
Owner's stateroom island queen and port locker, bureau, desk	21
Owner's stateroom teak desk, night stand, book shelves	21
Owner's stateroom looking forward to starboard head	21
Aft stateroom starboard head	21
Aft stateroom starboard shower, overhead hatch, teak trim, teak grating	21

Aft stateroom port side head with shower	21
Engine room entry steps and workroom	22
Engine room looking forward to entry	22
Engine room work area with bench and storage	22
Engine room access through hatch in salon	22
Twin Caterpillar 3208 300hp engines, teak grating, Racor filters	22
Starboard engine, access ladder, teak grates	22
Port engine and generator	23
Island Girl on her way to...	23
Basic Specs	23
Deck Plan	23
Accommodation Plan	23
CONTACTS	24
Contact details	24
Telephones	24
Office hours	24
Address	24

SPECIFICATIONS

Overview

This Grand Banks 49 Motor Yacht has all the engineering and style that makes Grand Banks yachts the ultimate cruisers. Island Girl has a factory customized interior designed with cruising in mind. Her layout accommodates up to 6 adults in 3 staterooms. The galley has been modified to include a large refrigerator and freezer, and the salon is spacious. Her twin Caterpillar diesel engines deliver reliable power, and push the boat at 9.8 knots running at only 2000 rpm while delivering 2 nautical miles per gallon. The engine room is large and easily accessible either through the salon sole, or under the forward companionway steps.

Basic Information

Category: Trawler	Model Year: 1987
Year Built: 1987	Country: United States
Vessel Top: Open W/Bimini	Fly Bridge: Yes

Dimensions

LOA: 50' 6" (15.39m)	LWL: 48' 9" (14.86m)
Beam: 15' 5" (4.70m)	Min Draft: 5' 1" (1.55m)

Speed, Capacities and Weight

Cruise Speed: 9.8 Kts. (11 MPH)	Cruise Speed Range: 1800
Displacement: 60000 Pounds	Water Capacity: 500 Gallons
Fuel Capacity: 1000 Gallons	Fuel Consumption: 5.7 Gallons

Accommodations

Total Cabins: 3

Total Berths: 4

Sleeps: 6

Total Heads: 3

Hull and Deck Information

Hull Material: Fiberglass

Deck Material: Fiberglass

Hull Configuration: Semi-Displacement **Hull Color:** Grand Banks White

Hull Finish: Aluminum

Hull Designer: Grand Banks

Exterior Designer: Grand Banks

Interior Designer: Grand Banks

Engine Information

Engines: 2

Manufacturer: Caterpillar

Model: 3208 TA

Engine Type: Inboard

Fuel Type: Diesel

DETAILED INFORMATION

Design and Layout

We sell and charter Grand Banks boats because we know them to be safe, reliable, comfortable, and economical to run. Grand Bank built its hulls and superstructures of hand-laid fiberglass with epoxy coating and exterior gel-coat. The decks are typically teak over fiberglass, but many GB owners are opting to have the teak decks removed and the fiberglass decks finished with epoxy paints and non-skid. *Island Girl* has fiberglass decks with high bulwarks and teak safety rails on the side and foredecks. There are stainless steel safety rails at all exterior steps, on the flybridge, and aft deck. Navy canvas dodgers beneath the rails increase safety, the flybridge bimini shades the upper helm and guest seating. Grand Banks built really beautiful teak interiors with multiple layout choices, parquet cabin soles, pleasing and well-built teak cabinetry. There is ample storage throughout. This boat has a factory custom layout that is ideal for cruising. *Island Girl* can accommodate 3 couples in three cabins, or 6 cruisers overall, plus a child on the settee.

The salon is spacious with ample seating at the oblong teak table on the “L” shaped settee and 2 GB chairs. The large windows make the main cabin light and can be opened for a breeze. The galley is forward of the salon on the port side, opposite the lower helm station. The galley features 2 refrigerator and 2 freezer compartments for extended cruising. The galley has a smart layout, stainless steel double sink, microwave, range and oven, and ample storage.

Down the forward companionway is the starboard side cabin with 2 single berths, hanging locker, and drawer storage beneath the bunks. The forward head is to port with a large shower. Teak grating in Grand Banks heads keep the floors dry and prevent slipping. The forward cabin has had the V berth modified into a full- size berth. There are storage lockers below and a hanging locker.

The Owner’s Stateroom is in the aft cabin, down the aft companionway from the salon. Grand Banks styling and craftsmanship show here with the clever layout and abundance of teak joinery. There are 2 hanging lockers, 2 bureaus, a desk, and a queen island bed. There is a full head with shower to starboard of the companionway, and a second head to port with a washer/dryer.

With this “split level” plan Grand Banks has achieved not just comfort and privacy for cruisers, but also a very ample engine room below the salon. Main access is under the forward companionway steps, and there is an access hatch in the salon. Storage is plentiful in drawers and cabinets, and there is a workbench. The twin Caterpillar 300hp engines and other components are easily accessed for maintenance.

Equipment

MECHANICAL EQUIPMENT

Twin Caterpillar 3208 marine diesel engines

Glendinning synchronizers

Drip pans under engines

Fuel-water separating filters

Fuel manifold system

Exhaust system sea water-cooled

Strainers on engine raw water intakes

Stainless steel propeller shafts

Bronze 3 bladed propellers

Bronze struts with rubber bearings

Black iron baffled fuel tanks

Sight gauges on fuel tanks

Marine aluminum water tanks

Seacocks on thru-hulls below waterline

Manual Bilge pump

Freshwater outlets in the engine room and at the transom

Dual station throttle and gearshift controls

Hydraulic steering

Emergency tiller

Fiberglass rudders

Bronze ball valves on thru-hull fittings above the waterline

ELECTRICAL EQUIPMENT

3 heavy-duty marine batteries in fiberglass boxes

55 Amp alternator each engine

Battery selector switch

Circuit breakers on all circuits

Upper and lower helm alarm panels for eng oil pressure and engine temperature and gearbox

12 Volt DC automatic bilge pumps

Bilge pump indicator light

Complete instrumentation at both upper and lower helms

12 Volt DC interior lighting throughout cabins

12 Volt chart light

12 Volt engine room lights

12 Volt Spreader lights

12 Volt navigation lights

12 Volt DC windshield wipers

12 Volt fresh water pressure system

12 Volt Exhaust blower for galley

12 Volt engine room blower

12 Volt DC outlets at upper and lower helms

Bonding system

Lofrans 12 Volt anchor windlass

2 automatic battery chargers, 40 Amps each

Remote charger panel

AC shore power inlets at bow and stern

20 kW generator in a sound isolated compartment

Amp meter and Voltmeter for the generator

12 Volt exhaust blower for generator compartment

Reverse polarity indicator light

Ground fault interrupt circuit

AC outlets throughout interior

Hot water heater

AC stove and oven

AC icemaker

Washer and Dryer

Air-conditioning with reverse cycle heat:

12,000 BTU fwd, 28,000 BTU saloon, 12,000 BTU aft

Holding plate refrigeration in 2 boxes

Microwave oven

EXTERIOR EQUIPMENT

Gel coated fiberglass exterior hull and superstructure

Fiberglass anchor platform with stainless steel pulpit

Anchor windlass locker

Divided anchor chain and rope locker

Fiberglass forward deck box

Fiberglass (2) deck boxes on aft deck

Teak Grand Banks wheel

Teak bulwark cap rail and handrails

Port, starboard and aft rail gates

Teak name and hail port boards

Teak navigation light boards

Teak bow and stern staffs

Flagpole holders bow and stern

Teak scrolls

Extended teak swim platform

Teak and stainless steel swim/transom ladder

Hinged aluminum mast and boom

Stainless steel safety rails on flybridge and aft deck

Stainless steel grab rails

Stainless steel mooring bollards on aft deck

Stainless steel mooring and spring line chocks and cleats

Chrome deck fillers for diesel fuel and water

Chrome fitting for waste pump-out

Chrome GB step plates

Center opening windshield

Flybridge windshields

Flybridge seats & cushions

Compass at upper helm

Flybridge electronics locker

Air horns

Fuel and water tank vents

Engine room vents

Lewmar Skylight hatches

Hot & cold shower (3)

Saloon doors; starboard and aft

Laminated safety glass in all windows

Outboard motor bracket

Radar bracket on mast

Coleman grill

Sunpad for foredeck

INTERIOR EQUIPMENT

Teak parquet cabin sole throughout

Drapes and teak valances throughout

Emergency escape ladder in forward cabin

(3) vacuum flushing marine toilets

Holding tank with macerator and indicator

Teak towel racks and toothbrush holder

Teak grated showers with drain pumps (3)

Exhaust blowers in heads

Fiberglass garbage bin in salon

Stainless steel double sink in galley

Teak oval yacht table

(2) teak chairs

Dry bar cabinet

Teak handrail on salon overhead

Single lever faucet on galley sink

sink cover with teak cutting board

Overhead condiment locker

Teak dish locker

Overhead galley dish locker

GB icebox with 3" insulation

GB icebox with 4" insulation

Full-width electronics locker, lower helm

Teak steering wheel

Compass at lower helm

Teak grating in engine room

Stainless steel sink in engine room

Engine room workbench with drawer

Full-size chart drawer under aft queen berth

Exclusions


Owner's personal belongings.

Disclaimer

The Company offers the details of this vessel or yacht in good faith but cannot guarantee or warrant the accuracy of this information nor warrant the condition of the vessel. A buyer should instruct his representatives, agents, or his surveyors, to investigate such details as the buyer desires validated. This vessel or yacht is offered subject to prior sale, price change, or withdrawal without notice.

PHOTOS


**Port side deck with non-skid, teak
cap rail SS handrail**




**Starboard side deck, window at helm,
fwd cabin top**




**Port side steps to aft deck, SS
safety rails, non-skid deck**




**Steps to aft deck, canvas dodgers
under safety rails, opening windows
saloon and aft cabin**




**Anchor platform, Lofrans windlass,,
Bruce and danforth anchors**



**Aft deck, SS handrails with dodgers,
deck boxes, outboard bracket**




**Aft deck looking fwd to helm deck
steps and aft entry door**




**Flybridge steps with teak treads, SS
safety rail**




**Helm deck seating, teak table, deck
box, flybridge bimini**



**Flybridge helm and seating under
bimini**




**Upper helm, teak wheel, electronics
closet**



**Teak transom, SS and teak transom
& swim ladder**




Looking into salon from aft entry door




Salon looking portside aft, entry door, TV, GB chairs, teak handrail




Salon starboard side looking forward to windshield, fwd companionway



Starboard salon from aft entry door




Starboard "L" settee, yacht table, icemaker and bar in foreground




Looking forward to helm from salon, yacht table folded




Salon looking forward to galley and helm




Port side galley and forward companionway




Galley looking aft to refrigerator and freezer, double s/s sink, microwave




Looking aft to salon from fwd companionway







Forward companionway, center windshield opens




IGIntFwdCompLook Aft




Engine room access under forward companionway**Port side double cabin, fwd berth, hanging locker****Port side double cabin aft berth****Forward head, cultured marble sink and counter****Forward shower, teak grating, teak towel bars****Forward stateroom with full size berth**


**Forward berth, teak ceiling, window,
speaker**



**Forward stateroom 2 opening
windows, overhead hatch with vent
fan**




Forward stateroom hanging locker




**Forward stateroom storage under
berth**












**Aft companionway looking into
Owner's Stateroom**




**Owner's stateroom island queen,
starboard locker and bureau**




Owner's stateroom island queen and port locker, bureau, desk**Owner's stateroom teak desk, night stand, book shelves****Owner's stateroom looking forward to starboard head****Aft stateroom starboard head****Aft stateroom starboard shower, overhead hatch, teak trim, teak grating****Aft stateroom port side head with shower**

Engine room looking forward to entry**Engine room entry steps and
workroom****Engine room work area with bench
and storage****Engine room access through hatch in
salon****Twin Caterpillar 3208 300hp engines,
teak grating, Racor filters****Starboard engine, access ladder,
teak grates**


Port engine and generator




Island Girl on her way to...




Basic Specs



Deck Plan



Accommodation Plan



CONTACTS

Andrey Shestakov, leading yacht broker of the sales department of Shestakov Yacht Sales Inc. Shestakov Yacht Sales Inc., the official representative of the Miami/Fort Lauderdale FL headquarters.

Contact details

Email: **andrey@shestakovyachtsales.com**

Web: shestakovyachtsales.com/en/

Telephones

USA: **+1(954)274-4435**

Office hours

Monday – Saturday: **9:00 - 21:00** EDT

Sunday: **closed**

Address



Harbour Towne Marina, 850 NE 3rd
St, STE 213, Dania, FL 33004